



# DANICO

Catalogue of
Architectural Ironmongery













FIFTH EDITION

#### Welcome to the Danico Catalogue of Architectural Ironmongery



We are an independent family-owned company established in 1979 with over three generations of experience in the Architectural Ironmongery and Hardware Trade. Our showroom and head

office is based in Swiss Cottage, North London. We are able to advise and supply a complete range of Architectural Ironmongery sourced from all over the world, to offer you the widest possible choice of high quality, value for money, products.

Our clients include discerning home-owners, architects, builders, interior designers, hotels and corporations who are building new properties or refurbishing existing homes. We can supply any product anywhere in the world.

In this 100 page catalogue it has only been possible to show the majority of our standard range of products. Other items, sizes and finishes, are available to order. We also have the facilities to manufacture "special" items, made to client's specifications and designs.

Our catalogue has been colour-coded in separate sections, and a key to the abbreviated finish codes is shown on the contents page opposite.

On the last two pages we show a small selection of Decorative Grilles, Electrical Accessories, Jado Taps and Bathroom Accessories. Separate information is available on request.


Our experienced and friendly staff will be delighted to welcome you to our showroom or to help and advise you on the telephone.

We hope you find our catalogue informative and easy to use.





Rahul, Rishi, Annelise and Ashok Daryanani





First published 1996. Second edition 1998. Third edition 2001. Fourth Edition 2005. Fifth Edition 2007.

All rights reserved. No part of this publication may be reproduced, stored in a retrieval system, or transmitted in any form or by any means, mechanical or otherwise, without prior permission in writing of the copyright owners.

#### Published by Danico Brass Limited.

#### **Printed by**

Universal Media Services Ltd

All products are offered for sale only under the terms of our Standard Conditions of Sale. Danico pursues a policy of constantly updating and reviewing the product range and the company reserves the right to alter specification or availability without notice.

#### DANICO BRASS LIMITED

31 – 35 Winchester Road Swiss Cottage London NW3 3NR

Tel: 020 7483 4477 Fax: 020 7722 7992 e-mail: sales@danico.co.uk www.danico.co.uk

## CONTENTS



#### **ENTRANCE DOOR HARDWARE**

CENTRE DOOR KNOBS 2-3 LETTER PLATES 4-6 BELL PUSHES 7 DOOR KNOCKERS 8-9 PULL HANDLES 10-11 DOOR CLOSERS 12 PANIC HARDWARE 13 NUMERALS & SIGNS 14

**PAGE 2 – 14** 



#### **CUPBOARD KNOBS & HANDLES**

CUPBOARD KNOBS 16-20, 22, 23, 25-26 CUPBOARD HANDLES 19, 22-26 DROP HANDLES 21 PAGE 15 – 28 FLUSH HANDLES 27 ESCUTCHEONS 28



#### **CABINET HARDWARE**

CABINET CATCHES 30 CABINET HARDWARE 30-31 HANDRAIL BRACKETS 32 SHELF BRACKETS 32-33 METAL PROFILES 34-35 TUBE FITTINGS 36-38 CURTAIN RAIL FITTINGS 38

**PAGE 29-38** 



#### IRONMONGERY

WINDOW FITTINGS 40-46 DOOR STOPS 47 HOOKS 48-49 HINGES 50-53 BOLTS 54-57 VENTS 58

**PAGE 39 – 58** 



#### **DOOR FURNITURE**

LEVER HANDLES 60-75 JADO LEVER HANDLES 76-77 ESCUTCHEONS 78-79 TURN & RELEASES 80-81 KNOB FURNITURE 82-87 RING HANDLES 84 FINGER PLATES 88

**PAGE 59 – 88** 



#### LOCKS

CABINET LOCKS 90 WINDOW LOCKS 91 MORTISE LATCHES 92 MORTISE LOCKS 93-96 RIM LOCKS 97 NIGHT LATCHES 98-99

**PAGE 89 – 99** 

#### **ADDITIONAL PRODUCTS**

DECORATIVE GRILLES 100 JADO BATHROOM ACCESSORIES AND TAPS 100 ELECTRICAL ACCESSORIES 101

**PAGE 100 - 101** 

# FINISH CODES

FINISH	DESCRIPTION
ANT	Antique Iron
ANTBR	Antique Brass
	Brilliant Brass Plated
BB	.Barrelled Brass/Burnished Brass
	Black Japaned on Iron or Steel
BK/CL	.Black & Clear
BLKNK	.Black Nickel
	.Black China/Nylon/Rubber
BRW	.Brown
BROWN	.Brown
BRZ	Bronze On Steel
BZP	Bright Zinc Plated
CLEAR	.Clear Glass or Acrylic
CP	.Polished Chrome
CP/CL	.Chrome & Clear
CP/GO	.Chrome & Gold
CP/GY	.Chrome & Grey
CP/SM	.Chrome & Black-Nickel (Smoke)
	.Chrome & Stainless Steel
	.Chrome & White
EBP	Electro Brass Plated on Steel/Zinc
GAA	Gold Anodised Aluminium
GOLD	
GREY	.Grey Enamel
GY/WH	.Grey & White
IBMA	Imitation Bronze Metal Antique
	.Matt Chrome & Polished Chrome
MNK	
MN/CP	.Matt Nickel & Polished Chrome

FINISH	DESCRIPTION
NK/GO	.Nickel & Gold
NP	
PATIN	Patine Steel
PB	.Polished Brass .Polished Brass & Black
PB/BK	.Polished Brass & Black
PB/CL	.Polished Brass & Clear
PB/CP	.Polished Brass & Chrome
PB/MN	.Polished Brass & Matt Nickel
PB/NK	.Polished Brass & Nickel Plated
PB/SM	.Polished Brass & Black Nickel (Smoke)
PB/SB	.Polished Brass & Satin Brass
	.Polished Brass & Stainless Steel
PB/UL	.Polished Brass Un-Lacquered
	.Polished Brass & White
	.Polished Stainless Steel
PVD	Physical Vapour Deposit (Non Tarnish Brass)
RBMA	.Real Bronze Metal Antique
S/COL	
SAA	.Satin Anodised Aluminium
	Satin/Sanded Brass
	.Satin Chrome Plated
SE	.Silver Enamel
	Satin Nickel Plated
	.Satin Stainless Steel
	Satin Stainless/Polished Stainless Steel
WH	.White
WH/BU	
	White China/Nylon/Enamelled
WH/GO	.White & Gold

## CENTRE DOOR KNOBS

Large fixed pull Knobs suitable for entrance doors. Bolt fixed through door thickness.

Cannot be removed from outside. Sizes are approximate.

V-	Knoh	R=Rose
$\sim$	Knop	K-Kose

10.140.10	K75 R90mm	PB
10.140.20	K75 R90mm	CP
10.140.21	K75 R90mm	SCP
10.150.10	K75 R80mm	PB
10.150.20	K75 R80mm	CP
10.150.21	K75 R80mm	SCP
10.160.10	K65 R80mm	PB
10.160.20	K65 R80mm	CP
10.160.21	K65 R80mm	SCP
10.215.10	K60 R62mm,	
	K63 R73mm	PB
10.220.10	K72 R76mm	PB
10.220.20	K72 R76mm	CP
10.220.21	K72 R76mm	SCP
10.220.41	K72 R76mm	MNK
10.220.53	K72 R76mm	IBMA
10.220.82	K65 R75mm, Iron	BJP
10.248.21	K84 R82mm	SCP

#### CARE INSTRUCTIONS

All Danico Polished Brass products are protected by the most advanced lacquer available and under normal circumstances should give many years of service. We recommend occasional cleaning with a cloth moistened with soapy water. After cleaning apply a thin coat of good wax polish.

#### UNDER NO CIRCUMSTANCES USE ANY METAL POLISHES OR ABRASIVE CLEANERS.

It should be noted that the life of a lacquer coating is limited and will eventually break down. Adverse conditions (industrial pollution, sea air, acid rain, etc) or repeated continual handling may cause the coating to deteriorate prematurely. Should this occur, any trace of lacquer can be removed by the application of a paint stripper, or acetone (used according to the makers instructions), the item will then be unlacquered and in a suitable condition for cleaning with a metal polish.



# 10.300.10 (87mm) 10.300.10 (100mm) 10.300.10 (80mm) 10.900.10 (75mm) 10.490.10 10.420.82 10.440.10 (90mm) 10.420.10 (75mm) 10.425.10 10.255.10 10.370.10 10.255.20

## CENTRE DOOR KNOBS

Large fixed pull Knobs suitable for entrance doors. Bolt fixed through door thickness. Cannot be removed from outside. Sizes are approximate.


	K= Knob R=Ro	se
10.255.10	K99 R108mm	PB
10.255.20	K99 R108mm	CP
10.255.21	K99 R108mm	SCP
10.300.10	K67 R80mm,	
	K81 R87mm,	
	K91 R97mm	PB
10.370.10	K100 R130mm	PB
10.420.10	K60 R64mm,	
	K67 R80mm	PB
10.420.20	K60 R64mm,	
	K67 R80mm	CP
10.420.82	K70 R79mm, Iron	BJP
10.425.10	K70 R105mm	PB
10.425.20	K70 R105mm	CP
10.425.21	K70 R105mm	SCP
10.440.10	K80 R86mm,	
	KI01 RI05mm	PB
10.440.20	K80 R86mm,	
	KI01 RI05mm	CP
10.440.21	K80 R86mm,	
	KI0I RI05mm	SCP
10.490.10	K78 R83mm	PB
10.900.10	K78 R83mm,	
	K98 R109mm	PB


#### LETTERPLATES

Approximate external sizes.

CARE INSTRUCTIONS See page 2

11.100.10   8x3", 10x3", 10x3\frac{1}{2}",     10x4", 12x4", 13x3\frac{1}{2}",     14x5", 16x5\frac{1}{2}",     10x4", 12x4\frac{1}{2}",     10x4", 16x5\frac{1}{2}",     10x4", 16x5\frac{1}{2}",     10x4", 16x5\frac{1}{2}",     10x4", 16x5\frac{1}{2}",     10x4", 14x4\frac{1}{2}",     12x4", 14x41	Cast Brass		
14x5", 16x5"   PB	11.100.10	8x3", 10x3", 10x3 <sup>1</sup>	/ <sub>2</sub> ",
11.100.20   8x3", 10x3", 10x3\frac{1}{2}",     10x4", 12x4",     14x5", 16x5"   CP   11.100.21   10x3", 10x3\frac{1}{2}",     10x4", 12x4",     14x5", 16x5"   SCP   11.100.53   12x4"   IBMA   ODE-CAST BRASS   IDX4", IDX3\frac{1}{2}",     12x4", 14x4\frac{1}{2}"   PB   11.110.20   10x3", 10x4", IDX3\frac{1}{2}",     12x4", 14x4\frac{1}{2}"   CP   11.110.21   10x3", 10x4", IDX3\frac{1}{2}",     12x4", 14x4\frac{1}{2}"   SCP   ODE-CAST BRASS   IDX3\frac{1}{2}",     12x4", 14x4\frac{1}{2}"   CP   11.110.21   10x3", 10x4", IDX3\frac{1}{2}",     10x4", 14x4\frac{1}{2}"   SCP   ODE-CAST BRASS   IDX4", IDX3\frac{1}{2}",     12x4", 14x4\frac{1}{2}"   SCP   IDX3", 10x4", IDX3\frac{1}{2}",     10x4", 14x4\frac{1}{2}"   SCP   ODE-CAST BRASS   IDX4", IDX3\frac{1}{2}",     10x4", 14x4\frac{1}{2}"   SCP		10x4", 12x4", 13x3	3"
11.100.20   8x3", 10x3", 10x3\frac{1}{2}",     10x4", 12x4",     14x5", 16x5"   CP   11.100.21   10x3", 10x3\frac{1}{2}",     10x4", 12x4",     14x5", 16x5"   SCP   11.100.53   12x4"   IBMA   ODE-CAST BRASS   IDX4", IDX3\frac{1}{2}",     12x4", 14x4\frac{1}{2}"   PB   11.110.20   10x3", 10x4", IDX3\frac{1}{2}",     12x4", 14x4\frac{1}{2}"   CP   11.110.21   10x3", 10x4", IDX3\frac{1}{2}",     12x4", 14x4\frac{1}{2}"   SCP   ODE-CAST BRASS   IDX3\frac{1}{2}",     12x4", 14x4\frac{1}{2}"   CP   11.110.21   10x3", 10x4", IDX3\frac{1}{2}",     10x4", 14x4\frac{1}{2}"   SCP   ODE-CAST BRASS   IDX4", IDX3\frac{1}{2}",     12x4", 14x4\frac{1}{2}"   SCP   IDX3", 10x4", IDX3\frac{1}{2}",     10x4", 14x4\frac{1}{2}"   SCP   ODE-CAST BRASS   IDX4", IDX3\frac{1}{2}",     10x4", 14x4\frac{1}{2}"   SCP		14x5", 16x5"	РВ
14x5", 16x5"   CP	11.100.20		
14x5", 16x5"   CP		10x4", 12x4",	
11.100.21			
14x5", 16x5"   SCP	11.100.21	10x3", 10x3 <sup>1</sup> / <sub>2</sub> ",	
II.100.53   12x4"   IBMA		10x4", 12x4",	
II.100.53   12x4"   IBMA		14x5", 16x5"	SCP
11.110.10	11.100.53	12×4"	IBMA
11.110.10			
12x4",14x4"/2" PB   11.110.20   10x3", 10x4",11x3"/2",   12x4", 14x4"/2" CP   11.110.21   10x3", 10x4",11x3"/2",   12x4", 14x4"/2" SCP     11.120.82   8x3", 10 <sup>3</sup> / <sub>8</sub> x3 <sup>1</sup> / <sub>4</sub> ",   10 <sup>1</sup> / <sub>2</sub> x4 <sup>1</sup> / <sub>2</sub> ", 14x4" BJP     Vertical Letter Plate     10x3", 10x4",12",   10x3", 10x4", 10x3"/2", 14x4" BJP     10x4", 10x4"/2", 14x4" BJP     10x4"/2", 14x4"/2", 14x4" BJP     10x4"/2", 14x4"/2", 14x4" BJP     10x4"/2", 14x4" BJP     10x4"/2", 14x4"/2", 14x4"/2"/2", 14x4"/2"/2", 14x4"/2"/2"/2"/2"/2"/2"/2"/2"/2"/2"/2"/2"/2"	DIE-CAST BE	RASS	
11.110.20   10x3", 10x4", 11x3 <sup>1</sup> / <sub>2</sub> ",   12x4", 14x4 <sup>1</sup> / <sub>2</sub> "   CP     11.110.21   10x3", 10x4", 11x3 <sup>1</sup> / <sub>2</sub> ",   12x4", 14x4 <sup>1</sup> / <sub>2</sub> "   SCP     SCP     SCP     SCP     SCP	11.110.10		
11.110.20   10x3", 10x4", 11x3 <sup>1</sup> / <sub>2</sub> ",   12x4", 14x4 <sup>1</sup> / <sub>2</sub> "   CP     11.110.21   10x3", 10x4", 11x3 <sup>1</sup> / <sub>2</sub> ",   12x4", 14x4 <sup>1</sup> / <sub>2</sub> "   SCP     SCP     SCP     SCP     SCP		12x4",14x4 <sup>1</sup> / <sub>2</sub> "	PB
12x4", 14x4\frac{1\frac{1}{2}"} CP	11.110.20	10x3", 10x4",11x3	<sup>1</sup> / <sub>2</sub> ",
12x4",   14x4 /2"   SCP			
BLACK IRON  11.120.82 8x3", 10 <sup>3/</sup> 8x3 <sup>1/</sup> 4",  10 <sup>1/</sup> 2x4 <sup>1/</sup> 2", 14x4" BJP  Vertical Letter Plate	11.110.21	10x3", 10x4",11x3	1/2",
11.120.82 8x3", 10 <sup>3/</sup> 8x3 <sup>1/</sup> 4", 10 <sup>1/</sup> 2x4 <sup>1/</sup> 2", 14x4" BJP  Vertical Letter Plate		12x4", 14x4 <sup>1/</sup> 2"	SCP
11.120.82 8x3", 10 <sup>3/</sup> 8x3 <sup>1/</sup> 4", 10 <sup>1/</sup> 2x4 <sup>1/</sup> 2", 14x4" BJP  Vertical Letter Plate	BLACK IRON		
$\frac{10^{1/2}x4^{1/2}",\ 14x4"}{\text{Vertical Letter Plate}}$		8×3" I03/°×31/4"	
Vertical Letter Plate	11.120.02		RIP
		10 1287 12 , 1787	ыг
11 210 10 0 21/ "	Vertical Let	ter Plate	
11.210.10 9x2 <sup>1</sup> / <sub>2</sub> " PB	11.210.10	9x2 <sup>1/</sup> 2"	PB





#### LETTERPLATES

Approximate external sizes.

LETTER PLATE	ES .		
11.130.10	Georgian Rope Edge		
	10×3", 11:	κ3 <sup>1</sup> / <sub>2</sub> "	PB
11.135.10	Plain Step	Edge	
	310x87mr	n	PB
11.135.20	310x87mr	n	CP
11.135.21	310x87mr	n	SCP
11.149.10	Constable	305x85mm	PB
11.190.10	Princess	305x85mm	PB
11.280.10	Shaped	280x75mm	PB
Postal Kno	CKERS		
11.300.10	10×3"		PB
11.300.20	10×3"		CP
11.330.10	10x3",11x	31/2"	PB
LETTER PLATE	:S		
11.370.10	Artdeco	255x90mm	PB
11.370.20	Artdeco	255x90mm	CP
11.370.21	Artdeco	255x90mm	SCP

#### LETTERPLATES

Approximate external sizes.

12x4"

CARE INSTRUCTIONS See page 2

11.310.10

11.320.82

Postal Handles		
11.345.10	Cast 10x4", 12x4"	РВ
11.345.20	Cast 10x4", 12x4"	СР
11.345.21	Cast 10x4", 12x4"	SCP

203x89, 300x105mm BJP

РΒ

11.372.10	Artdeco 255x90mm	PB
11.372.20	Artdeco 255x90mm	CP
11.372.21	Artdeco 255x90mm	SCP

LETTER TIDY	WITH SIDE BRACKETS	S
11.700.10	95x280mm, 95x305mm,	
	127x356mm,	
	127x406mm	PB
11.700.20	95x280mm, 95x3	05mm,
	127×356mm,	
	127x406mm	CP
11.700.21	95x280mm, 95x30	05mm,
	127x356mm,	
	127x406mm	SCP
11.710.10	Vertical 3x12"	PB
11.710.50	Vertical 3x12"	PSS
11.710.51	Vertical 3x12"	SSS

LETTER HOOD			
11.750.10	10", 12"	PB	
11.750.50	10", 12" Stainless Steel	PSS	
11.750.51	10", 12" Stainless Steel	SSS	

LETTER CAG	ES	
11.800.20	2x9x5", 14x10x6"	
	18x14x8" Steel	CP
11.800.60	12x9x5", 14x10x6	<b>5</b> "
	18x14x8" Steel	White
11.810.80	12x9x5", 14x10x6	ò",
	18x14x8" Steel	EBP





(150mm)

#### BELL PUSHES

Bell pushes require a hole to be drilled, approximately 25mm deep x 22mm diameter, to accept the bell push contact, except items marked \*, which are surface mounted.

Suitable for low voltage only.

	15.120.10	60mm	PB
	15.120.20	60mm	CP
	15.120.21	60mm	SCP
	15.180.82	125x30mm, Iron	BJP
	15.185.82	60mm, Iron	BJP
	15.200.10	75x25mm	PB
	15.200.20	75x25mm	CP
	15.200.21	75x25mm	SCP
*	15.222.10	Surface, 75x31mm	PB
*	15.222.20	Surface, 75x31mm	CP
	15.225.10	65mm	PB
	15.225.20	65mm	CP
	15.228.10	Engraved with cerai	nic
		push "PRESS"	
		75, 100, 150mm	PB
	15.300.10	75x30mm	PB
	15.425.10	68mm	PB
	15.425.20	68mm	CP
	15.425.21	68mm	SCP
	15.444.10	60mm	PB
	15.444.20	60mm	СР
	15.444.21	60mm	SCP
	15.510.10	85x32mm	PB
	15.510.20	85x32mm	СР
	15.510.21	85x32mm	SCP
	15.520.10	85x32mm	PB
	15.530.10	85x32mm	PB
	15.570.10	88x88mm	PB
	15.570.20	88x88mm	СР
	15.900.10	90mm Princess	PB

For Bell Pushes operating on 220V please see our Electrical Catalogue.



#### DOOR KNOCKERS

Bolt fixed through door thickness. Cannot be removed from outside.

CARE INSTRUCTIONS See page 2

12.100.10	I40mm	PB
12.100.20	I40mm	CP
12.100.21	I40mm	SCP
12.100.41	I 40mm	MNK
12.100.53	I40mm	IBMA
12.110.10	180mm	PB
12.110.20	180mm	CP
12.110.21	180mm	SCP
12.140.10	I90mm	PB
12.140.20	I 90mm	CP
12.140.21	190mm	SCP
12.200.10	I40mm	PB
12.200.20	I 40mm	CP
12.200.21	I 40mm	SCP
12.210.10	I 60mm	PB
12.210.20	I 60mm	CP
12.210.21	I 60mm	SCP
12.220.10	I50mm	PB
12.220.20	I50mm	CP
12.220.21	I50mm	SCP
12.240.10	160, 190mm	PB
12.280.10	165mm	PB
12.280.20	165mm	CP
12.280.21	165mm	SCP



# 12.7169.82 12.420.10 12.400.10 12.450.10 12.490.10 12.900.10 12.320.10 12.330.10 12.300.10 (200mm) 12.495.10 12.910.10

#### DOOR KNOCKERS

Bolt fixed through door thickness. Cannot be removed from outside.

12.300.10	170, 200mm	PB
12.320.10	165mm	PB
12.330.10	I90mm	PB
12.400.10	180mm	PB
12.420.10	I 90mm	РВ
12.425.10	155mm	PB
12.425.20	155mm	CP
12.425.21	155mm	SCP
12.430.82	190mm, Iron	ВЈР
12.450.10	250mm	PB
12.455.10	225mm	PB
12.490.10	105mm	PB
12.495.10	I52mm	PB
12.7169.82	125mm, Iron	ВЈР
12.900.10	105mm	PB




## PULL HANDLES

Approximate overall sizes.

#### CARE INSTRUCTIONS See page 2

Pull Handli	E	
16.180.10	I50mm	PB
16.180.20	I 50mm	СР
16.180.21	I 50mm	SCP
16.200.55	150, 225, 300mm	<u> </u>
	C-T-C, Alum	SAA
16.220.50	150, 225, 300, 60	00mm
	C-T-C, S/Steel	PSS
16.220.51	150, 225, 300, 60	00mm
	C-T-C, S/Steel	SSS
16.222.50	150, 225, 300, 60	00mm
	C-T-C, Back to B	
16.222.51	150, 225, 300, 60	
	C-T-C, Back to B	Back SSS
16.2319.51	19mm diameter	
	225,300mm C-T-	
16.2325.51	25mm diameter	
	225,300mm C-T-	
16.240.10	225, 300mm Bras	
16.240.20	225, 300mm Bra	ss CP
16.370.10	245, 290mm	PB
16.370.20	245, 290mm	СР
16.370.21	245, 290mm	SCP
PULL ON PLA	ATE	
16.372.10	305, 356mm	PB
16.372.20	305, 356mm	CP
16.372.21	305, 356mm	SCP
PULL HANDLI		
16.400.10	225, 305mm	PB
16.400.20	225, 305mm	СР
16.400.21	225, 305mm	SCP
16.400.55	225mm Alum	SAA
Pull Handli		
16.800.10	174mm C-T-C	PB
16.800.20	174mm C-T-C	CP
16.800.21	174mm C-T-C	SCP
16.800.28	174mm C-T-C	PB/CP
10.000.20	.,	. 5, 5.
Васк-то-Ва	ck Fixing	
16.802.10	174mm C-T-C	PB
16.802.20	174mm C-T-C	СР
16.802.21	174mm C-T-C	SCP
16.802.28	174mm C-T-C	PB/CP





## PULL HANDLES

Approximate overall size.

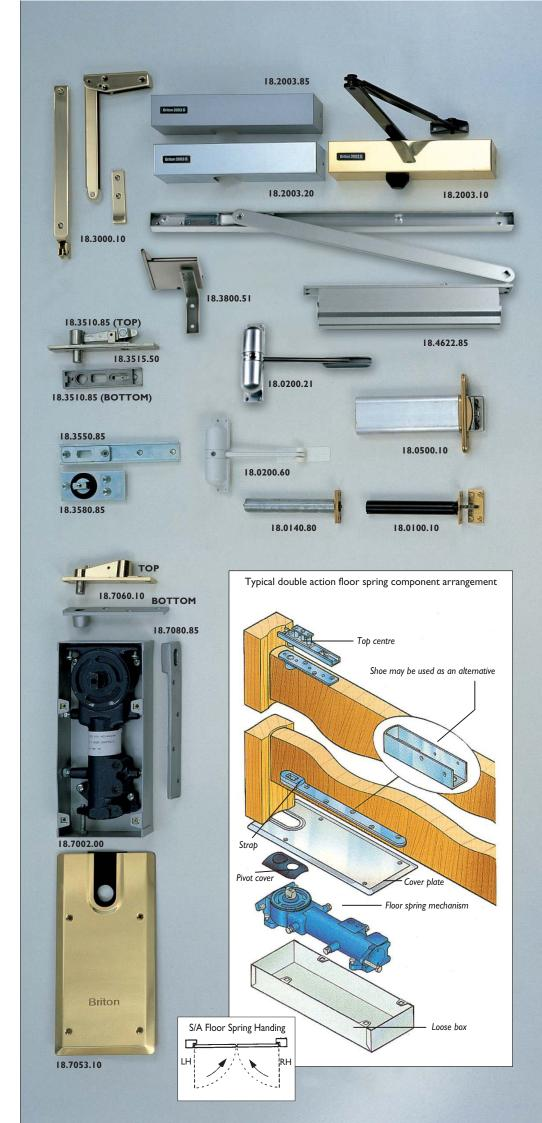
Pull Handi	-E	
16.300.10	225mm	PB
16.310.10	190, 225mm	PB
16.490.10	240mm	PB
PULL ON PL	ATE	
16.495.10	300mm	PB
16.700.10	305, 380mm	PB
16.770.10	305, 380mm	PB
16.780.10	450mm,	
	LH or RH	PB
PULL HANDI	.E	
16.900.10	I 78mm	PB
PULL ON PL	ATE	
16.910.10	229mm	PB
PULL HANDI	.E	
16.940.10	265mm	PB
PULL ON PL	ATE	
16.950.10	265mm	PB

#### DOOR CLOSERS

8.0100.10	Perko PB
8.0120.10	Perko,Extended Link PB
8.0140.40	Standard NP
8.0140.80	Standard EPB
8.0200.20	Gibraltar Closer CP
8.0200.21	Gibraltar Closer SCF
8.0200.60	Gibraltar CloserWHITE
8.0200.80	Gibraltar Closer EBP
8.0500.10	Perkomatic
	Hydraulic Closer PB
8.2003.10	Universal, Size 3 PB
8.2003.20	Universal, Size 3 CP
8.2003.85	Universal, Size 3 SE
8.2004.10	Universal, Size 4 PB
8.2004.85	Universal, Size 4 SE
8.2005.10	Universal, Size 5 PB
8.2005.85	Universal, Size 5 SE.
8.3000.10	Door Selector PB
8.3000.21	Door Selector SCP
8.3000.85	Door Selector SE
8.3800.19	Door Selector BLUX
8.3800.20	Door Selector CP
8.3800.51	Door Selector SSS
PIVOT DOOR	
8.3510.85	Top Centre (2 Parts) SE
8.3510.85 8.3515.50	Top Centre (2 Parts) SE Top Centre Cover Plate PSS
8.3510.85	Top Centre (2 Parts) SE Top Centre Cover Plate PSS Door Strap SE
8.3510.85 8.3515.50 8.3550.85	Top Centre (2 Parts) SE Top Centre Cover Plate PSS Door Strap SE
8.3510.85 8.3515.50 8.3550.85 8.3580.85	Top Centre (2 Parts) SE Top Centre Cover Plate PSS Door Strap SE
8.3510.85 8.3515.50 8.3550.85 8.3580.85	Top Centre (2 Parts) SE Top Centre Cover Plate PSS Door Strap SE Ball-Bearing Pivot SE
8.3510.85 8.3515.50 8.3550.85 8.3580.85 8.4622.85	Top Centre (2 Parts) SE Top Centre Cover Plate PSS Door Strap SE Ball-Bearing Pivot SE Concealed Closer
8.3510.85 8.3515.50 8.3550.85 8.3580.85 8.4622.85	Top Centre (2 Parts) SE Top Centre Cover Plate PSS Door Strap SE Ball-Bearing Pivot SE Concealed Closer
8.3510.85 8.3515.50 8.3550.85 8.3580.85 8.4622.85 8.4623.85	Top Centre (2 Parts) SE Top Centre Cover Plate PSS Door Strap SE Ball-Bearing Pivot SE  Concealed Closer LH or RH Size 2 SE  (As above) Size 3 SE
8.3510.85 8.3515.50 8.3550.85 8.3580.85 8.4622.85 RH RH R	Top Centre (2 Parts) SE Top Centre Cover Plate PSS Door Strap SE Ball-Bearing Pivot SE Concealed Closer LH or RH Size 2 SE
8.3510.85 8.3515.50 8.3550.85 8.3580.85 8.4622.85 LH RH	Top Centre (2 Parts) SE Top Centre Cover Plate PSS Door Strap SE Ball-Bearing Pivot SE  Concealed Closer LH or RH Size 2 SE  (As above) Size 3 SE  SPRING MECHANISMS & BOX Size 2 S/COL
8.3510.85 8.3515.50 8.3550.85 8.3580.85 8.4622.85 LH RH	Top Centre (2 Parts) SE Top Centre Cover Plate PSS Door Strap SE Ball-Bearing Pivot SE  Concealed Closer LH or RH Size 2 SE  (As above) Size 3 SE  SPRING MECHANISMS & BOX Size 2 S/COL Size 3 S/COL
8.3510.85 8.3515.50 8.3550.85 8.3580.85 8.4622.85 8.4623.85 BRITON FLOOR 8.7002.00 8.7003.00 8.7004.00	Top Centre (2 Parts) SE Top Centre Cover Plate PSS Door Strap SE Ball-Bearing Pivot SE  Concealed Closer LH or RH Size 2 SE  (As above) Size 3 SE  SPRING MECHANISMS & BOX Size 2 S/COL Size 3 S/COL Size 4 S/COL
8.3510.85 8.3515.50 8.3550.85 8.3580.85 8.4622.85 8.4623.85 BRITON FLOOR 8.7002.00 8.7004.00 8.7004.00 8.7053.10	Top Centre (2 Parts) SE Top Centre Cover Plate PSS Door Strap SE Ball-Bearing Pivot SE  Concealed Closer LH or RH Size 2 SE  (As above) Size 3 SE  SPRING MECHANISMS & BOX Size 2 S/COL Size 3 S/COL Size 4 S/COL Cover Plate PB
8.3510.85 8.3515.50 8.3550.85 8.3580.85 8.4622.85 8.4623.85 BRITON FLOOR 8.7002.00 8.7003.00 8.7004.00	Top Centre (2 Parts) SE Top Centre Cover Plate PSS Door Strap SE Ball-Bearing Pivot SE  Concealed Closer LH or RH Size 2 SE  (As above) Size 3 SE  SPRING MECHANISMS & BOX Size 2 S/COL Size 3 S/COL Size 4 S/COL Cover Plate PB Cover Plate PSS
8.3510.85 8.3515.50 8.3550.85 8.3580.85 8.4622.85 8.4623.85 BRITON FLOOR 8.7002.00 8.7003.00 8.7004.00 8.7053.10 8.7053.50	Top Centre (2 Parts) SE Top Centre Cover Plate PSS Door Strap SE Ball-Bearing Pivot SE  Concealed Closer LH or RH Size 2 SE  (As above) Size 3 SE  SPRING MECHANISMS & BOX Size 2 S/COL Size 3 S/COL Size 4 S/COL Cover Plate PB Cover Plate PSS Cover Plate SSS
8.3510.85 8.3515.50 8.3550.85 8.3580.85 8.4622.85 8.4623.85 BRITON FLOOR 8.7002.00 8.7003.00 8.7004.00 8.7053.10 8.7053.50 8.7053.51	Top Centre (2 Parts) SE Top Centre Cover Plate PSS Door Strap SE Ball-Bearing Pivot SE  Concealed Closer LH or RH Size 2 SE  (As above) Size 3 SE  SPRING MECHANISMS & BOX Size 2 S/COL Size 3 S/COL Size 4 S/COL Cover Plate PB Cover Plate PSS Cover Plate SSS Double-Action Top
8.3510.85 8.3515.50 8.3550.85 8.3580.85 8.4622.85 8.4623.85 8.7002.00 8.7003.00 8.7003.00 8.7004.00 8.7053.10 8.7053.50 8.7053.51 8.7060.10	Top Centre (2 Parts) SE Top Centre Cover Plate PSS Door Strap SE Ball-Bearing Pivot SE  Concealed Closer LH or RH Size 2 SE  (As above) Size 3 SE  SPRING MECHANISMS & BOX Size 2 S/COL Size 3 S/COL Size 4 S/COL Cover Plate PB Cover Plate PSS Cover Plate SSS Double-Action Top Centre (2 Parts) PB
8.3510.85 8.3515.50 8.3550.85 8.3580.85 8.4622.85 8.4622.85 8.4623.85 8.7002.00 8.7002.00 8.7003.00 8.7003.00 8.7053.10 8.7053.50 8.7053.51 8.7060.10	Top Centre (2 Parts) SE Top Centre Cover Plate PSS Door Strap SE Ball-Bearing Pivot SE  Concealed Closer LH or RH Size 2 SE  (As above) Size 3 SE  SPRING MECHANISMS & BOX Size 2 S/COL Size 3 S/COL Size 4 S/COL Cover Plate PB Cover Plate PSS Cover Plate SSS Double-Action Top Centre (2 Parts) PB (as above) SCP
8.3510.85 8.3515.50 8.3550.85 8.3580.85 8.4622.85 8.4622.85 8.4623.85 8.7002.00 8.7002.00 8.7003.00 8.7003.00 8.7053.10 8.7053.50 8.7053.51 8.7060.10	Top Centre (2 Parts) SE Top Centre Cover Plate PSS Door Strap SE Ball-Bearing Pivot SE  Concealed Closer LH or RH Size 2 SE  (As above) Size 3 SE  SPRING MECHANISMS & BOX Size 2 S/COL Size 3 S/COL Size 4 S/COL Cover Plate PB Cover Plate PSS Cover Plate SSS Double-Action Top Centre (2 Parts) PB (as above) SCP Single-Action Top
8.3510.85 8.3515.50 8.3550.85 8.3580.85 8.4622.85 8.4623.85 8.4623.85 BRITON FLOOR 8.7002.00 8.7003.00 8.7003.00 8.7003.10 8.7053.50 8.7053.51 8.7060.10 8.7060.21 8.7066.10	Top Centre (2 Parts) SE Top Centre Cover Plate PSS Door Strap SE Ball-Bearing Pivot SE Concealed Closer LH or RH Size 2 SE (As above) Size 3 SE SPRING MECHANISMS & BOX Size 2 S/COL Size 3 S/COL Size 4 S/COL Cover Plate PB Cover Plate PSS Cover Plate PSS Double-Action Top Centre (2 Parts) PB (as above) SCP Single-Action Top Centre, LH or RH PB
8.3510.85 8.3515.50 8.3550.85 8.3580.85 8.4622.85 8.4622.85 8.4623.85 8.7002.00 8.7003.00 8.7003.00 8.7053.10 8.7053.50 8.7053.51 8.7060.10 8.7060.21 8.7066.21	Top Centre (2 Parts) SE Top Centre Cover Plate PSS Door Strap SE Ball-Bearing Pivot SE  Concealed Closer LH or RH Size 2 SE  (As above) Size 3 SE  SPRING MECHANISMS & BOX Size 2 S/COL Size 3 S/COL Size 4 S/COL Cover Plate PB Cover Plate PSS Cover Plate SSS Double-Action Top Centre (2 Parts) PB (as above) SCP Single-Action Top Centre, LH or RH PB (as above) SCP
8.3510.85 8.3515.50 8.3550.85 8.3580.85 8.4622.85 8.4623.85 8.4623.85 BRITON FLOOR 8.7002.00 8.7003.00 8.7003.00 8.7003.10 8.7053.50 8.7053.51 8.7060.10 8.7060.21 8.7066.10	Top Centre (2 Parts) SE Top Centre Cover Plate PSS Door Strap SE Ball-Bearing Pivot SE Concealed Closer LH or RH Size 2 SE (As above) Size 3 SE SPRING MECHANISMS & BOX Size 2 S/COL Size 3 S/COL Size 4 S/COL Cover Plate PB Cover Plate PSS Cover Plate PSS Double-Action Top Centre (2 Parts) PB (as above) SCP Single-Action Top Centre, LH or RH PB

<sup>\*</sup> Not Illustrated





#### EMERGENCY EXIT HARDWARE











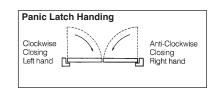






Emergency Exit Hardware is designed to provide a means of escape at all times by the simple act of pushing a bar fitted across the full width of the door or depressing a pad attached to the operating body. Access from the outside is restricted for security purposes, but may be obtained by the addition of a lock attachment, which in no way interferes with escape, even when locked.

18.7372.85	Push Panic Bolt	SE
18.7376.85	Single Panic Bolt	SE
18.7378.85	Panic Latch,	
	LH or RH	SE
18.7379.85	Panic Bar & Mortise	
	Night Latch	SE
18.7389.85	Panic Pad & Mortise	
	Night Latch	SE
18.7399.85	Strikeplate only for	
	Double Doors	SE
18.7412.85	Outside access Lever	
	for Panic Bolt	SE
18.7413.85	Outside access Knob	for
	Panic Bolt	SE
18.7438.85	Push Pad Panic Latch	
	LH or RH	SE



## NUMERALS & SIGNS

All numerals and alphabets have rear pin fixings. Pin holes should be PRE-DRILLED. Protect the face of each character with a wooden block during installation.

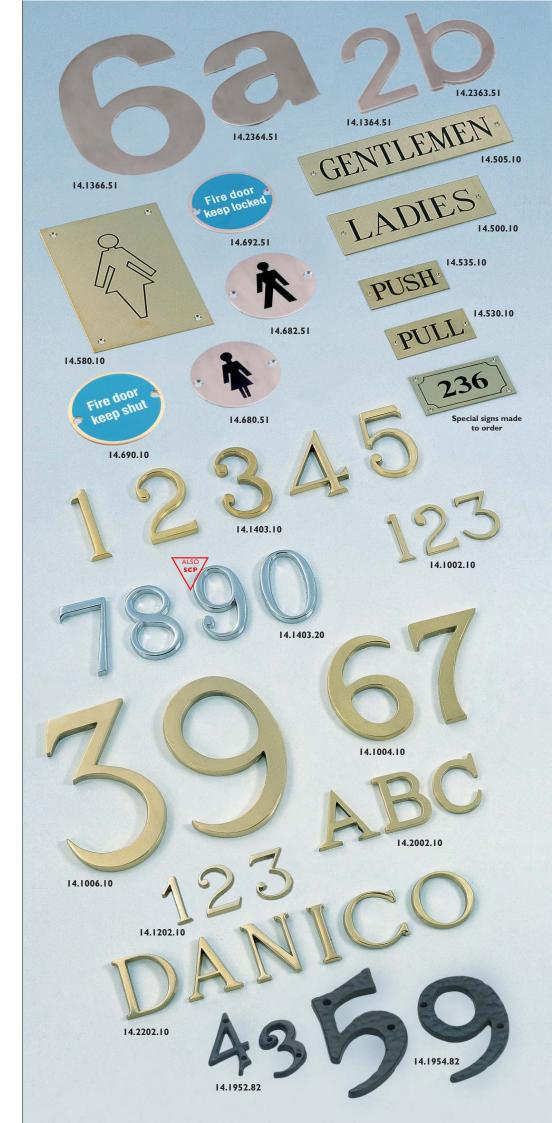
N	ш	IM	IFR	ΔΙ	5


14.1002.10	Cast, 50mm	PB
14.1003.10	Cast, 75mm	PB
14.1004.10	Cast, 100mm	PB
14.1006.10	Cast, 150mm	PB
14.1202.10	Die-Cast, 50mm	PB
14.1364.51	St-Steel, I 00mm	SSS
14.1366.51	St-Steel, I 50mm	SSS
14.1403.10	Forged, 75mm	PB
14.1403.20	Forged, 75mm	CP
14.1403.21	Forged, 75mm	SCP
14.1952.82	Iron, 50mm	BJP
14.1954.82	Iron, 100mm	BJP
14.1956.82	Iron, I50mm	BJP

Cast, 50mm	PB
Die-Cast, 50mm	PB
A,B,C only, 50mm	СР
A,B,C only, 50mm	SCP
a,b,c,d, only, 80mm	SSS
a h c d only 110mm	SSS
	Die-Cast, 50mm A,B,C only, 50mm A,B,C only, 50mm

Brass Signs		
14.500.10	LADIES, 6x2"	РВ
14.505.10	GENTLEMEN, 8x2"	РВ
14.515.10	TOILET, 6x2"	РΒ
14.520.10	PRIVATE, 6x2"	РВ
14.530.10	PULL, 3x13/8"	РВ
14.535.10	PUSH, 3x I 3/8"	РВ
14.580.10	Male or Female Symb	ool
	Engraved, 6x4"	РΒ
	-	

Brass and S	STEEL ROUND SIGNS 75m	1M
14.680.10	Female 75mm	PB
14.680.51	Female 75mm	SSS
14.682.10	Male 75mm	PB
14.682.51	Male 75mm	SSS
14.683.10	Male&Female 75mm	РВ
14.683.51	Male&Female 75mm	SSS
14.685.10	Disabled 75mm	PB
14.685.51	Disabled 75mm	SSS
14.690.10	Fire Door Keep Shu	t PB
14.690.51	Fire Door Keep Shut	SSS
14.692.10	Fire Door Keep Locke	d PB
14.692.51	Fire Door Keep Locked	SSS





#### CUPBOARD KNOBS

25, 30, 35, 40mm

#### ROSETTES ONLY

20.000.10

20.000.20	18, 25, 30, 35n	nm CP
Popori AINI C	CUPBOARD KNOB	
20.100.60		WHITE
	32, 38, 50mm	
20.100.69	32, 38mm	WH/GO
20.101.60	30, 40mm	WHITE
20.101.62	30, 40mm	BLACK
20.102.60	32, 35, 38mm	WHITE
20.103.60	with Brass Col	lar
	32, 35, 38mm	WHITE
ACRYLIC CUE	PBOARD KNOBS	
20.110.05	25, 32, 38mm	CLEAR
20.111.05	25, 32, 38mm	CLEAR
GLASS CUPBO	dard Knobs	
20.115.15	32, 40mm	PB/CL
20.115.25	32, 40mm	CP/CL
20.119.15	25, 30, 35mm	PB/CL
20.119.21	25, 30, 35mm	SC/CL
20.119.25	25, 30, 35mm	CP/CL
20.120.15	Crystal Cut	
	32mm	PB/CL
20.221.15	25, 32, 38mm,	PB/CL
20.221.25	25, 32, 38mm,	CP/CL

FOR FURTHER INFORMATION ON FINISH DETAILS SEE PAGE I

White +CP

White +PB

Frost + CP

Black + MNK

Frost + MNK



20.3280.20

20.3350.10

20.3355.41

20.3376.20

20.3376.41

18mm,

32mm,

32mm,

25mm,

25mm,

### 21.152.10 20.160.20 20.245.10 20.175.20 20.160.10 20.175.41 20.125.10 20.125.41 20.125.20 20.175.10 20.181.10 20.240.03 20.240.10 20.166.10 20.152.10 20.183.10 20.183.10 20.266.10 (12mm) 20.130.41 20.266.03 20.129.41 20.129.10 20.362.21 20.128.10 20.128.20 20.128.41 20.129.20 20.352.10 20.8323.10 20.133.20

#### CUPBOARD KNOBS

	PBOARD KNOBS	
20.114.15	18, 25, 35mm	PB/CL
20.114.25	18, 25, 35mm	CP/CL
CRYSTAL CLIE	pboard Knobs	
20.116.15	20, 30, 40mm	PB/CL
20.116.25	20, 30, 40mm	CP/CL
20.110.23	20, 30, 4011111	CI/CL
Brass Knob	S	
20.125.10	25, 32mm	PB
20.125.20	25, 32mm	CP
20.125.41	25, 32mm	MNK
20.128.10	I2mm	PB
20.128.20	I2mm	СР
20.128.41	I2mm	MNK
20.129.10	I2mm on	
	17mm Rose	PB
20.129.20	I2mm on	
	17mm Rose	СР
20.129.41	I2mm on	
	17mm Rose	MNK
20.130.41	I6mm	MNK
20.133.20	I2mm	СР
20.152.10	25, 32, 38mm	PB
20.160.10	40mm	PB
20.160.20	40mm	СР
20.166.10	25, 32, 38mm	PB
20.175.10	20, 25, 32mm	PB
20.175.20	20, 25, 32mm	СР
20.175.41	20, 25, 32mm	MNK
20.175.51	20, 25, 32mm	SSS
20.181.10	30, 40mm	PB
20.183.10	25, 32mm	PB
20.240.03	25, 32, 38mm	ANTBR
20.240.10	25, 32, 38mm	PB
20.245.10	20, 25, 32, 38mm	
20.266.03	25, 32mm	ANTBR
20.266.10	12mm	PB
20.352.10	17mm	PB
20.352.10	17mm	CP
20.352.41	17mm	MNK
20.362.20	15mm	CP
20.362.21	I5mm	SCP
20.362.41	15mm	MNK
20.8323.10	12mm	PB
20.0323.10	14111111	טו
RING HANDL	E	
21.152.10	40, 50mm	PB
21.132.10		



#### CUPBOARD KNOBS

Cumana	(NIO. 10. 10. 10. 10. 10. 10. 10. 10. 10. 10	
CUPBOARD K		CD
20.238.20	25, 30, 35mm	CP
20.248.10	25, 32, 38mm	PB
20.248.20	25, 32, 38mm	CP
20.248.21	25, 32, 38mm	SCP
20.248.41	25, 32, 38mm	MNK
20.250.10	25, 32, 38, 42, 50m	ım PB
20.262.03		NTBR
20.262.10	9, 11, 12, 16, 22mr	
20.262.20	19mm	CP
20.262.40	19mm	NP
20.265.03		NTBR
20.265.10	25, 32mm	PB
20.267.10	12, 15, 22, 30mm	PB
20.270.10	25, 32, 38mm	PB
20.272.10	30, 40mm	PB
20.272.20	30, 40mm	СР
20.288.10	12, 20, 25mm	PB
20.3058.20	28mm	CP
20.3058.41		
	28mm	MNK
20.3060.20	24, 28mm	CP
20.3060.41	24, 28mm	MNK
20.3090.21	28mm	SCP
20.3090.41	24, 28mm	MNK
20.341.20	24, 28mm	CP
20.341.21	24, 28mm	SCP
20.346.10	26mm	PB
20.346.20	26mm	СР
20.346.41	26mm	MNK
20.347.20		CP
	25, 30mm	
20.347.41	25, 30mm	MNK
20.360.20	18mm	CP
20.360.41	18mm	MNK
20.364.41	18mm	MNK
20.382.10	22mm	PB
20.382.20	22mm	CP
20.382.21	22mm	SCP
20.385.20	20mm	CD
20.385.41	20mm	MNK
•••••	32, 38mm	
20.425.20	32, 38mm	CP
20.569.41	18x28mm	MNK
20.572.41	13 x 22, 14 x 32mn	1 MNK
20.575.10	22x50mm	PB
20.575.20	ZZXJUIIIII	CP
20.575.21	22x50mm	SCP
20.576.10	22×50×40mm	PR
20.576.20	22x50x40mm	CP
20.576.21	22×50×40mm	SCP
20.8322.20	22x50x40mm 22x50x40mm Thumb Pull 23mm Thumb Pull 23mm Thumb Pull 23mm	
20.8322.21	Thumb Pull 22mm	. (CP
20.8322.41	Thumb Pull 23mm	MAIN
	THUILD LUIL ZOHIII	LLIININ
20.8910.20	29mm 29mm	CP
20.8910.21	29mm	SCP
20.8914.20	24, 29mm	CP
20.0714.41	2 <del>4</del> , 27mm	ITIINN
20.8920.22	30mm I	MC/CP
20.8925.20	25mm	СР
20.8925.41	25mm	MNK





#### CUPBOARD KNOBS/HANDLES

CUPBOARD K	NOBS	
20.148.20	32mm	СР
20.148.41	32mm	MNK
20.149.20	21mm	CP
20.149.41	21mm	MNK
20.3333.20	32mm	СР
20.3365.41	28,32mm (BLK Inser	
20.342.20	25, 30mm	CP
20.342.41	25, 30mm	MNK
20.344.20	20, 25, 30mm	СР
20.344.41	20, 25, 30mm	MNK
20.345.20	20, 25mm	CP
20.345.41	20, 25mm	MNK
20.354.41	14, 18mm	MNK
20.355.41	15, 20mm	MNK
20.358.20	I4mm	СР
20.358.41	I4mm	MNK
20.405.41	25mm	MNK
20.414.20	20, 25mm	СР
20.414.21	20, 25mm	SCP
20.414.41	20, 25mm	MNK
20.416.41	20, 25mm	MNK
20.443.10	22mm	PB
20.443.20	22mm	CP
20.443.41	22mm	MNK
20.560.21	30x25mm	SCP
20.560.41	30x25mm	MNK
20.568.21	50x50mm	SCP
20.568.41	50x50mm	MNK
20.611.10	20, 25, 32mm	PB
20.611.20	20, 25, 32mm	СР
20.611.41	20, 25, 32mm	MNK
20.680.10	20, 25, 32, 38mm	PB
20.680.20	20, 25, 32, 38mm	СР
20.680.21	20, 25, 32, 38mm	SCP
20.680.41	20, 25, 32, 38mm	MNK
20.680.53	20, 25, 32, 38mm	IBMA
20.727.10	25, 32, 38, 45mm	PB
20.727.20	25, 32, 38, 45mm	CP
20.808.10	20, 25, 32mm	PB
20.808.20	20, 25, 32mm	CP
20.808.41	20, 25, 32mm	MNK
20.808.53	25mm	IBMA
20.818.20	15, 18, 21mm	CP
20.818.21	18mm	SCP
20.818.41	15, 18, 21 mm	MNK
20.822.20	14, 18, 22mm	CP
20.822.41	14, 18, 22mm	MNK
20.828.20	15, 18, 21 mm	CP
20.828.21	15, 18, 21mm	SCP
20.828.41	15, 18, 21mm	MNK
20.830.20	I4mm	CP
20.830.41	14mm	MNK
20.850.55	Alum, 25, 38mm	SAA
20.8900.41	12mm	MNK CP
20.8902.20	I5mm I5mm	MNK
20.8905.20	15mm	CP
20.8905.41	15mm	MNK
		• <

**DANICO** 020 7483 4477

#### CUPBOARD KNOBS/HANDLES

CUPBOARD K	NOBS	
20.444.10	25, 32, 38mm	PB
20.444.20	25, 32, 38mm	СР
20.444.41	25, 32, 38mm	MNK
20.478.10	12, 20mm	PB
20.480.10	20, 32mm	PB
20.485.10	32mm	PB
20.490.10	32, 38mm	PB
20.490.20	32, 38mm	CP
20.490.21	32, 38mm	SCP
20.496.10	32mm	PB
20.505.10	25, 32, 38, 50mm	PB
20.506.10	25, 32, 38,	
	42, 50mm	PB
20.540.10	32mm	PB
20.682.10	32, 38mm	PB
20.682.20	32, 38mm	СР
20.682.21	32, 38mm	SCP
20.682.53	32, 38mm	IBMA
20.900.10	32, 38mm	PB
20.910.10	32mm	PB
CUPBOARD H		
22.115.10	88mm C-T-C	PB
22.180.10	100, 175mm	PB
22.184.82	100, 125, 160mm	
	Iron	BJP
22.254.10	112mm C-T-C	PB



## 22.165.10 22.160.10 22.165.10 22.170.03 22.155.10 22.165.03 22.170.10 21.170.03 21.242.10 21.252.10 21.240.10 21.250.10 21.318.10 21.240.10 21.400.10 21.185.10 21.180.10 21.400.03 21.400.03 21.144.10 21.150.10 20.8656.03 21.430.10 21.140.03 21.140.10 22.185.20 22.190.20 22.185.10 22.190.10 22.195.10

## CUPBOARD DROPS/HANDLES

CUPBOARD K	(nobs	
20.8656.03	34мм	ANTBR
RING HANDL	.ES	
21.140.03	Ring, 38, 48mm	ANTBR
21.140.10	Ring, 38, 48mm	PB
21.144.10	Ring, 35mm	PB
21.150.10	Ring, 35mm	PB
21.170.03	Dutch Drop,	
	20mm	ANTBR
21.180.10	Pedestal Handle	<u> </u>
	83 x 28mm	PB
21.185.10	Pedestal with K	eyhole,
	83 x 28mm	PB
CARRIAGE D	ROPS	
21.240.10	Face-Fix, 38, 60r	mm PB
21.242.10	Bolt-Fix, 38mm	PB
21.250.10	Face-Fix, 38, 60r	mm PB
21.252.10	Bolt-Fix, 38mm	PB
DROP HAND	LES	
21.318.03	27x22mm	ANTBR
21.318.10	27×22mm	PB
21.400.03	45, 50mm	ANTBR
21.400.10	45, 50mm	PB
21.430.10	Ring, 42mm	PB
Drawer Ha	NDLES	
22.155.10	75, 90mm	PB
22.160.10	90mm	PB
22.165.03	65, 75, 90mm	ANTBR
22.165.10	65, 75, 90mm	PB
22.170.03	65, 75, 90mm	ANTBR
22.170.10	65, 75, 90mm	PB
22.185.10	95×38mm	PB
22.185.20	95x38mm	СР
22.185.41	95x38mm	SNP
22.190.10	95mm	PB
22.190.20	95mm	СР
22.190.21	95mm	SCP
22.195.10	I00mm	PB

## CUPBOARD KNOBS/HANDLES

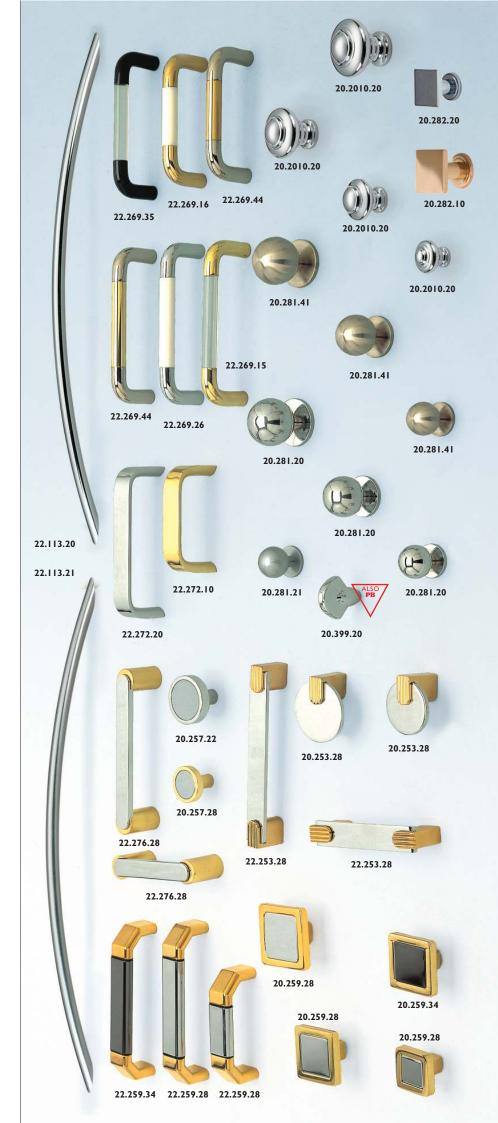
CUPBOARD KNOBS

COI BOARD I	(1400)	
20.2010.20	20, 25, 30, 35mm	п СР
20.253.28	32, 38mm	PB/CP
20.253.34	32, 38mm	PB/SM
20.257.22	25, 32mm	MC/CP
20.257.28	25, 32mm	PB/CP
20.259.28	25, 32, 38mm	PB/CP
20.259.34	32, 38mm	PB/SM
20.281.20	20, 25, 30mm	CP
20.281.21	20, 25, 30mm	SCP
20.281.41	20, 25, 30mm	MNK
20.282.10	20, 25, 32mm	PB
20.282.20	20, 25, 32mm	CP
20.282.41	20, 25, 32mm	MNK
20.399.10	20mm	PB
20.399.20	20mm	СР
CUPBOARD H	ANDLES C-T-	С
22.113.20	352mm	СР
22.113.21	352mm	SCP
22.253.28	64, 96mm	PB/CP
22.253.34	64, 96mm	PB/SM
22.259.28	64, 96, I28mm	PB/CP
22.259.34	64, 76mm	PB/SM
22.269.14	88,101mm	PB/NK
22.269.15	64, 76, 88,	
	96, 101mm	PB/CL
22.269.16	64, 96mm	PB/WH
22.269.26	64, 96mm	CP/WH
22.269.35	76, 88, 101mm	BK/CL
22.269.44	76, 88, 101mm	NK/PB
22.272.10	64mm	PB
22.272.20	64, 96mm	СР
22.276.14	64, 88, 96, 101m	m
		PB/NK
• • • • • • • • • • • • • • • • • • • •		

C-T-C: Centre to Centre

64, 96mm

PB/CP



22.276.28



#### CUPBOARD KNOBS/HANDLES

GLASS CUPBOARD KNOBS

20.118.15 25, 30, 35mm PB/CL 20.118.25 25, 30, 35mm CP/CL  CUPBOARD KNOBS  20.253.34 32, 38mm PB/NK 20.255.14 25, 32, 38mm PB/NK 20.258.14 25, 32mm PB/NK 20.258.15 25, 32mm PB/WH 20.258.25 25, 32mm PB/WH 20.258.26 25, 32mm CP/CL 20.258.26 25, 32mm CP/CL 20.258.28 25, 32mm PB/CP 20.260.14 20, 32mm PB/NK 20.260.28 20mm PB/CP 20.260.39 20mm BK/GO 20.261.14 32mm PB/NK 20.269.12 28, 38mm PB/BK 20.269.32 38mm CP/BK 20.269.69 35mm WH/GO 20.275.66 20, 26mm CP/BG 20.279.34 16, 22mm PB/SM 20.280.27 20, 25mm CP/SM 20.280.26 24mm CP/BG 20.287.28 20, 25mm PB/CP			
CUPBOARD KNOBS  20.253.34 32,38mm PB/SM  20.255.14 25,32,38mm PB/NK  20.258.14 25,32mm PB/NK  20.258.15 25,32mm PB/CL  20.258.16 25,32mm PB/WH  20.258.25 25,32mm CP/CL  20.258.26 25,32mm CP/CL  20.258.28 25,32mm PB/CP  20.260.14 20,32mm PB/NK  20.260.28 20mm PB/CP  20.260.39 20mm BK/GO  20.261.14 32mm PB/NK  20.269.12 28,38mm PB/BK  20.269.32 38mm CP/BK  20.269.33 38mm CP/BK  20.269.34 16,22mm PB/SM  20.280.27 20,25mm CP/SM  20.280.66 24mm CP/BG  20.287.28 20,25mm PB/CP	20.118.15	25, 30, 35mm	PB/CL
20.253.34         32, 38mm         PB/SM           20.255.14         25, 32, 38mm         PB/NK           20.258.14         25, 32mm         PB/NK           20.258.15         25, 32mm         PB/CL           20.258.16         25, 32mm         PB/WH           20.258.25         25, 32mm         CP/CL           20.258.26         25, 32mm         CP/WH           20.258.28         25, 32mm         PB/CP           20.260.14         20, 32mm         PB/NK           20.260.28         20mm         PB/CP           20.260.39         20mm         BK/GO           20.261.14         32mm         PB/NK           20.269.12         28, 38mm         PB/BK           20.269.32         38mm         CP/BK           20.269.69         35mm         WH/GO           20.275.66         20, 26mm         CP/BG           20.279.34         16, 22mm         PB/SM           20.280.27         20, 25mm         CP/SM           20.280.66         24mm         CP/BG           20.287.28         20, 25mm         PB/CP	20.118.25	25, 30, 35mm	CP/CL
20.253.34         32, 38mm         PB/SM           20.255.14         25, 32, 38mm         PB/NK           20.258.14         25, 32mm         PB/NK           20.258.15         25, 32mm         PB/CL           20.258.16         25, 32mm         PB/WH           20.258.25         25, 32mm         CP/CL           20.258.26         25, 32mm         CP/WH           20.258.28         25, 32mm         PB/CP           20.260.14         20, 32mm         PB/NK           20.260.28         20mm         PB/CP           20.260.39         20mm         BK/GO           20.261.14         32mm         PB/NK           20.269.12         28, 38mm         PB/BK           20.269.32         38mm         CP/BK           20.269.69         35mm         WH/GO           20.275.66         20, 26mm         CP/BG           20.279.34         16, 22mm         PB/SM           20.280.27         20, 25mm         CP/SM           20.280.66         24mm         CP/BG           20.287.28         20, 25mm         PB/CP			
20.255.14         25, 32, 38mm         PB/NK           20.258.14         25, 32mm         PB/NK           20.258.15         25, 32mm         PB/CL           20.258.16         25, 32mm         PB/WH           20.258.25         25, 32mm         CP/CL           20.258.26         25, 32mm         CP/WH           20.258.28         25, 32mm         PB/CP           20.260.14         20, 32mm         PB/NK           20.260.28         20mm         BK/GO           20.260.39         20mm         BK/GO           20.261.14         32mm         PB/NK           20.269.12         28, 38mm         PB/BK           20.269.32         38mm         CP/BK           20.269.69         35mm         WH/GO           20.275.66         20, 26mm         CP/BG           20.279.34         16, 22mm         PB/SM           20.280.27         20, 25mm         CP/SM           20.280.66         24mm         CP/BG           20.287.28         20, 25mm         PB/CP	CUPBOARD I	<b>C</b> NOBS	
20.258.14 25, 32mm PB/NK 20.258.15 25, 32mm PB/CL 20.258.16 25, 32mm PB/WH 20.258.25 25, 32mm CP/CL 20.258.26 25, 32mm CP/WH 20.258.28 25, 32mm PB/CP 20.260.14 20, 32mm PB/NK 20.260.28 20mm PB/CP 20.260.39 20mm BK/GO 20.261.14 32mm PB/NK 20.269.12 28, 38mm PB/BK 20.269.32 38mm CP/BK 20.269.69 35mm WH/GO 20.275.66 20, 26mm CP/BG 20.279.34 16, 22mm PB/SM 20.280.27 20, 25mm CP/SM 20.280.27 20, 25mm CP/SM 20.280.26 24mm CP/BG 20.287.28 20, 25mm PB/CP	20.253.34	32, 38mm	PB/SM
20.258.15 25, 32mm PB/CL 20.258.16 25, 32mm PB/WH 20.258.25 25, 32mm CP/CL 20.258.26 25, 32mm CP/WH 20.258.28 25, 32mm PB/CP 20.260.14 20, 32mm PB/NK 20.260.28 20mm PB/CP 20.260.39 20mm BK/GO 20.261.14 32mm PB/NK 20.269.12 28, 38mm PB/BK 20.269.32 38mm CP/BK 20.269.69 35mm WH/GO 20.275.66 20, 26mm CP/BG 20.280.27 20, 25mm CP/SM 20.280.27 20, 25mm CP/SM 20.280.26 24mm CP/BG 20.287.28 20, 25mm PB/CP	20.255.14	25, 32, 38mm	PB/NK
20.258.16 25, 32mm PB/WH 20.258.25 25, 32mm CP/CL 20.258.26 25, 32mm CP/WH 20.258.28 25, 32mm PB/CP 20.260.14 20, 32mm PB/NK 20.260.28 20mm PB/CP 20.260.39 20mm BK/GO 20.261.14 32mm PB/NK 20.269.12 28, 38mm PB/BK 20.269.32 38mm CP/BK 20.269.69 35mm WH/GO 20.275.66 20, 26mm CP/BG 20.275.66 20, 25mm CP/SM 20.280.27 20, 25mm CP/SM 20.280.66 24mm CP/BG 20.287.28 20, 25mm PB/CP	20.258.14	25, 32mm	PB/NK
20.258.25 25, 32mm CP/CL 20.258.26 25, 32mm CP/WH 20.258.28 25, 32mm PB/CP 20.260.14 20, 32mm PB/NK 20.260.28 20mm PB/CP 20.260.39 20mm BK/GO 20.261.14 32mm PB/NK 20.269.12 28, 38mm PB/BK 20.269.32 38mm CP/BK 20.269.69 35mm WH/GO 20.275.66 20, 26mm CP/BG 20.279.34 16, 22mm PB/SM 20.280.27 20, 25mm CP/SM 20.280.27 20, 25mm CP/BG 20.287.28 20, 25mm PB/CP	20.258.15	25, 32mm	PB/CL
20.258.26         25, 32mm         CP/WH           20.258.28         25, 32mm         PB/CP           20.260.14         20, 32mm         PB/NK           20.260.28         20mm         PB/CP           20.260.39         20mm         BK/GO           20.261.14         32mm         PB/NK           20.269.12         28, 38mm         PB/BK           20.269.32         38mm         CP/BK           20.269.69         35mm         WH/GO           20.275.66         20, 26mm         CP/BG           20.280.27         20, 25mm         CP/SM           20.280.27         20, 25mm         CP/BG           20.287.28         20, 25mm         PB/CP	20.258.16	25, 32mm	PB/WH
20.258.28         25, 32mm         PB/CP           20.260.14         20, 32mm         PB/NK           20.260.28         20mm         PB/CP           20.260.39         20mm         BK/GO           20.261.14         32mm         PB/NK           20.269.12         28, 38mm         PB/BK           20.269.32         38mm         CP/BK           20.269.69         35mm         WH/GO           20.275.66         20, 26mm         CP/BG           20.279.34         16, 22mm         PB/SM           20.280.27         20, 25mm         CP/SM           20.280.66         24mm         CP/BG           20.287.28         20, 25mm         PB/CP	20.258.25	25, 32mm	CP/CL
20.260.14 20, 32mm PB/NK 20.260.28 20mm PB/CP 20.260.39 20mm BK/GO 20.261.14 32mm PB/NK 20.269.12 28, 38mm PB/BK 20.269.32 38mm CP/BK 20.269.69 35mm WH/GO 20.275.66 20, 26mm CP/BG 20.279.34 16, 22mm PB/SM 20.280.27 20, 25mm CP/SM 20.280.66 24mm CP/BG 20.287.28 20, 25mm PB/CP	20.258.26	25, 32mm	CP/WH
20.260.28         20mm         PB/CP           20.260.39         20mm         BK/GO           20.261.14         32mm         PB/NK           20.269.12         28, 38mm         PB/BK           20.269.32         38mm         CP/BK           20.269.69         35mm         WH/GO           20.275.66         20, 26mm         CP/BG           20.279.34         16, 22mm         PB/SM           20.280.27         20, 25mm         CP/SM           20.280.66         24mm         CP/BG           20.287.28         20, 25mm         PB/CP	20.258.28	25, 32mm	PB/CP
20.260.39         20mm         BK/GO           20.261.14         32mm         PB/NK           20.269.12         28, 38mm         PB/BK           20.269.32         38mm         CP/BK           20.269.69         35mm         WH/GO           20.275.66         20, 26mm         CP/BG           20.279.34         16, 22mm         PB/SM           20.280.27         20, 25mm         CP/SM           20.280.66         24mm         CP/BG           20.287.28         20, 25mm         PB/CP	20.260.14	20, 32mm	PB/NK
20.261.14         32mm         PB/NK           20.269.12         28, 38mm         PB/BK           20.269.32         38mm         CP/BK           20.269.69         35mm         WH/GO           20.275.66         20, 26mm         CP/BG           20.279.34         16, 22mm         PB/SM           20.280.27         20, 25mm         CP/SM           20.280.66         24mm         CP/BG           20.287.28         20, 25mm         PB/CP	20.260.28	20mm	PB/CP
20.269.12       28, 38mm       PB/BK         20.269.32       38mm       CP/BK         20.269.69       35mm       WH/GO         20.275.66       20, 26mm       CP/BG         20.279.34       16, 22mm       PB/SM         20.280.27       20, 25mm       CP/SM         20.280.66       24mm       CP/BG         20.287.28       20, 25mm       PB/CP	20.260.39	20mm	BK/GO
20.269.32       38mm       CP/BK         20.269.69       35mm       WH/GO         20.275.66       20, 26mm       CP/BG         20.279.34       16, 22mm       PB/SM         20.280.27       20, 25mm       CP/SM         20.280.66       24mm       CP/BG         20.287.28       20, 25mm       PB/CP	20.261.14	32mm	PB/NK
20.269.69       35mm       WH/GO         20.275.66       20, 26mm       CP/BG         20.279.34       16, 22mm       PB/SM         20.280.27       20, 25mm       CP/SM         20.280.66       24mm       CP/BG         20.287.28       20, 25mm       PB/CP	20.269.12	28, 38mm	PB/BK
20.275.66       20, 26mm       CP/BG         20.279.34       16, 22mm       PB/SM         20.280.27       20, 25mm       CP/SM         20.280.66       24mm       CP/BG         20.287.28       20, 25mm       PB/CP	20.269.32	38mm	CP/BK
20.279.34       16, 22mm       PB/SM         20.280.27       20, 25mm       CP/SM         20.280.66       24mm       CP/BG         20.287.28       20, 25mm       PB/CP	20.269.69	35mm	WH/GO
20.280.27       20, 25mm       CP/SM         20.280.66       24mm       CP/BG         20.287.28       20, 25mm       PB/CP	20.275.66	20, 26mm	CP/BG
20.280.66         24mm         CP/BG           20.287.28         20, 25mm         PB/CP	20.279.34	16, 22mm	PB/SM
20.287.28 20, 25mm PB/CP	20.280.27	20, 25mm	CP/SM
`	20.280.66	24mm	CP/BG
CUPBOARD HANDLES C-T-C	20.287.28	20, 25mm	PB/CP
CUPBOARD HANDLES C-T-C			
	CUPBOARD I	HANDLES C-	T-C

CUPBOARD HANDLES C-T-C		
96, 160, 256mm	СР	
96, 160, 256mm	MNK	
I60mm	PB	
96, 128, 160mm	PB/CP	
64, 96, 101mm	PB/CL	
64, 96mm	PB/WH	
64, 96mm	PB/MN	
64, 76, 96,		
101mm	CP/CL	
64, 76, 88,		
96,101mm	CP/WH	
64, 96mm	PB/CP	
64, 76, 96mm	NK/GO	
96, I28mm	PB	
96, I28mm	CP	
96, I28mm	MNK	
96mm	BLKNK	
96, I28mm	MC/CP	
96, I 28mm	PB/CP	
96, I28mm	MNK	
96, I 28mm	MC/CP	
96, I28mm	PB/CP	
	96, 160, 256mm 96, 160, 256mm 160mm 96, 128, 160mm 64, 96, 101mm 64, 96mm 64, 76, 96, 101mm 64, 76, 88, 96, 101mm 64, 76, 96mm 96, 128mm	

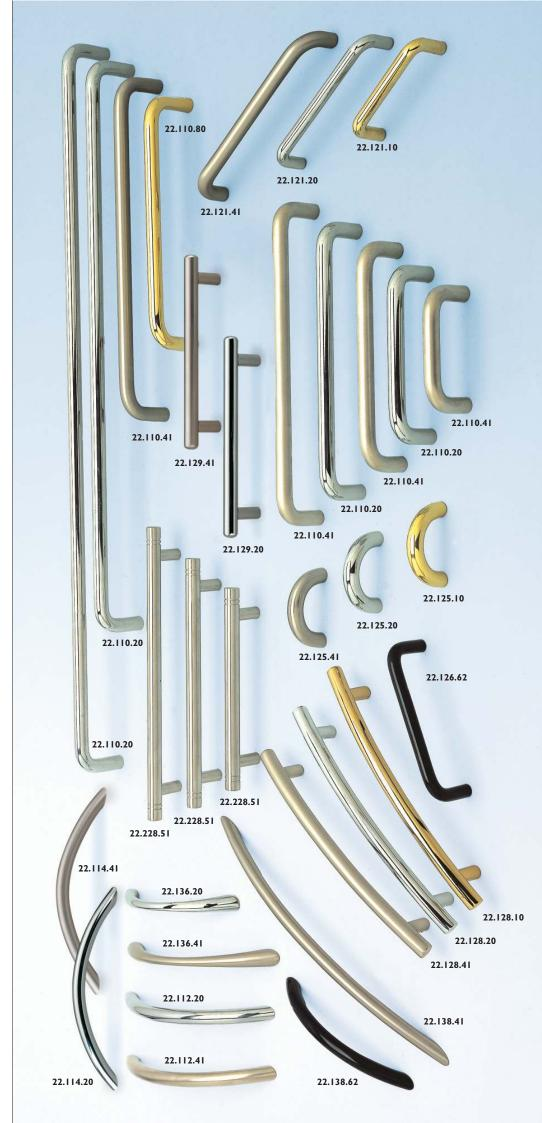
FOR FURTHER INFORMATION ON FINISH DETAILS SEE PAGE I



## CUPBOARD HANDLES

CUPBOARD H	HANDLE C-T-C	
22.110.20	Steel 10mm Dia	
	64, 96, 128,	
	160, 192, 288,	
	352, 448, 512mm	СР
22.110.41	(as above)	MNK
22.110.80	(as above)	EBP
22.112.20	Steel 10mm Dia	
	Straight, I28mm	СР
22.112.41	(as above)	MNK
22.114.20	Steel 10mm Dia	
	Bowed, I28mm	CP
22.114.41	(as above)	MNK
22.121.10	64, 96, I 28mm Zir	nc PB
22.121.20	64, 96, I 28mm Zir	nc CP
22.121.41	96, I 28mm Zinc	MNK
22.125.10	41mm Brass 10mr	n PB
22.125.20	41mm Brass 10mr	n CP
22.125.21	41mm Brass 10mr	n SCP
22.125.41	41mm Brass 10mr	n MNK
22.126.62	76, 88, 101mm I	BLACK
22.128.10	96, I28mm Zinc	PB
22.128.20	96, I28mm Zinc	СР
22.128.41	96, 128mm Zinc	MNK
22.129.20	96, 128mm Zinc	СР
22.129.41	96, I28mm Zinc	MNK
22.136.20	96, I28mm Zinc	СР
22.136.41	96, I 28mm Zinc	MNK
22.138.41	192mm Zinc	MNK
22.138.62	96mm Zinc I	BLACK
22.228.51	96, 128, 160mm	SSS

C-T-C: Centre to Centre



#### 20.290.03 20.348.41 (35mm) 20.299.03 22.148.20 20.299.03 22.248.21 22.148.41 20.9466.51 22.242.41 (224mm) 22.248.41 22.300.41 (50mm) 20.390.41 20.400.41 20.400.21 20.402.21 20.402.41 20.404.21 22.9239.41 22.9239.41 22.240.21 22.240.20 22.240.41 20.239.21 (22mm) 20.408.21 20.239.10 (28mm) 20.408.41 20.395.41 22.140.62 22.140.21 22.140.20 22.140.41 22.6059.41 22.146.41 20.395.21 20.146.41 20.366.41 20.720.20 (32mm) 20.720.21 22.144.41 22.144.41 22.142.41 22.142.41 22.146.41 22.146.53 (38mm)

#### CUPBOARD KNOBS/HANDLES

CUPBOARD K	NORS	
20.146.41	36mm	MNK
20.239.10	22, 28, 35mm	PB
20.239.20	22, 28, 35mm	CP
20.237.20	22, 28, 35mm	SCP
20.290.03	32, 38mm	ANT
20.299.03	Celtic Iron	AINI
20.277.03		DATINI
20.348.41	55, 65, 80mm 20, 24, 28, 35mm	PATIN MNK
20.346.41	20x32mm	MNK
20.390.20	28,32mm (MNK In	
20.390.41	28,32mm (CP Inser	
20.395.10	40mm	PB
20.395.20	40mm	CP
20.395.21	40mm	SCP
20.395.41	40mm	MNK
20.400.21	25×25, 25×35mm	SCP
20.400.41	25×25, 25×35mm	MNK
20.402.21	25mm	SCP
20.402.41	25mm	MNK
20.404.21	25mm	SCP
20.404.41	25mm	MNK
20.408.20	15, 20mm	СР
20.408.21	15, 20mm	SCP
20.408.41	15, 20mm	MNK
20.695.82	38mm Iron	ВЈР
20.720.10	20, 25, 32, 38mm	PB
20.720.20	20, 25, 32, 38mm	CP
20.720.21	20, 25, 32, 38mm	SCP
20.9466.51	45mm	SSS
CUPBOARD H	Iandles Sizes are C	:-T-C
22.140.20	I28mm	СР
22.140.21	I 28mm	SCP
22.140.41	I28mm	MNK
22.140.62	I 28mm	BLACK
22.142.41	96, 160mm	MNK
22.144.41	96, I 60mm	MNK
22.146.41	32, 96, I 60mm	MNK
22.146.53	96, 160mm	IBMA
22.148.20	96, I28mm	CP
22.148.41	96, I28mm	MNK
22.240.20	128mm	CP
22.240.21	I28mm	SCP
22.240.41	I28mm	MNK
22.242.41	12mm dia Tube	1 11 413
44.4 14.7 I	192, 224, 288mm	MNK
	172, 227, 20011111	1 11 111



128, 160mm

128, 160mm

40,50mm

40,50mm

96, I28mm

96mm

Inset Handle, 40, 50mm PB

22.248.21

22.248.41

22.300.10

22.300.20

22.300.41

22.6059.41

22.9239.41

SCP

CP

MNK

MNK

MNK

MNK

#### CUPBOARD KNOBS/HANDLES

CUPBOARD K	(nobs	
20.127.20	I2mm	СР
20.3303.20	32mm, Blue Dot	СР
20.3303.41	32mm, Blue Dot	MNK
20.3305.20	32mm, Black Dot	: CP
20.3305.41	32mm, Black Dot	MNK
20.3338.20	32mm, Dark-Woo	od CP
20.3342.20	20mm, Beech	СР
20.351.20	I2mm	СР
20.351.41	I2mm	MNK
20.356.20	14, 18mm	CP
20.356.41	14, 18mm	MNK
20.357.20	20mm	CP
20.357.41	20mm	MNK
20.359.10	17mm	PB
20.359.20	17mm	CP
20.359.41	17mm	MNK
20.388.20	I2mm	CP
20.388.21	I2mm	SCP
20.388.41	I2mm	MNK
WOODEN C	upboard Knobs	
20.600.00	Beech, 32, 38,	
	45, 50mm	S/COL
20.602.00	Pine, 32, 38,	
	45, 50mm	S/COL
20.606.00	Beech, 25, 32,	
	38, 45mm	S/COL
20.619.00	Beech, 32, 38mm	
	Pine, 45mm	S/COL
20.812.10	I8mm	PB
20.812.20	I8mm	CP
20.812.21	I8mm	SCP
20.816.20	I 0mm	CP
20.816.41	I0mm	MNK
22.131.20	128mm C-T-C	CP
22.131.41	128mm C-T-C	MNK
22.149.20	64, 96mm C-T-C	CP
22.149.21	64, 96mm C-T-C	SCP
22.192.41	96mm C-T-C	MNK
22.232.41	Steel, I2mm Ø C	
	96, 128, 159, 184, 234,	
	284, 334, 384, 434, 450,	
	484, 519, 595, 646	
	784, 860, 900,	MNK



For overall length add 60mm



## **CABINET HANDLES**

Flush Hand	LES	
22.308.10	85x39mm,	
	I I 5x43mm	PB
22.308.40	85x39mm,	
	II5x43mm	NP
22.310.10	75, 90, 100mm	PB
	(Also in CP & SCP	')
22.320.10	90, 100mm	PB
22.320.20	90, 100mm	CP
22.320.21	90, 100mm	SCP
22.320.41	90, 100mm	SNP
22.320.53	90, 100mm	IBMA
22.324.10	85x37mm	PB
22.325.10	232x34mm	PB
22.325.20	232x34mm	СР
22.325.21	323x34mm	SCP
22.350.10	Military Chest Har	ndle,
	65, 75, 90mm	PB
22.354.03	42, 55mm A	NTBR
22.354.10	42, 55mm	PB
22.354.20	42, 55mm	СР
22.360.10	Lifting Handle,	
	I00mm	PB
22.370.10	Flush Ring Handle,	
	38x28mm, 44x32n	ım,
	50x38mm, 65x50n	nm PB
22.370.20	as above	CP
22.370.21	as above	SCP
22.375.10	Flush Ring Spring	
	Catch, 50x38mm	PB
22.375.20	(as above)	CP
22.380.10	Flush Ring Handle,	1
	38, 44, 50mm	РВ
22.380.20	as above	СР
22.380.21	as above	SCP
22.390.10	Flush Handle,	
	102x51mm	PB
22.395.10	Flush Edge Handle	,
	125×20mm	PB
	Shown in open and	<u>d</u>
	closed positions	
22.395.20	(as above)	СР
22.395.21	(as above)	SCP
	` · · · · · · · · · · · · · · · · · · ·	



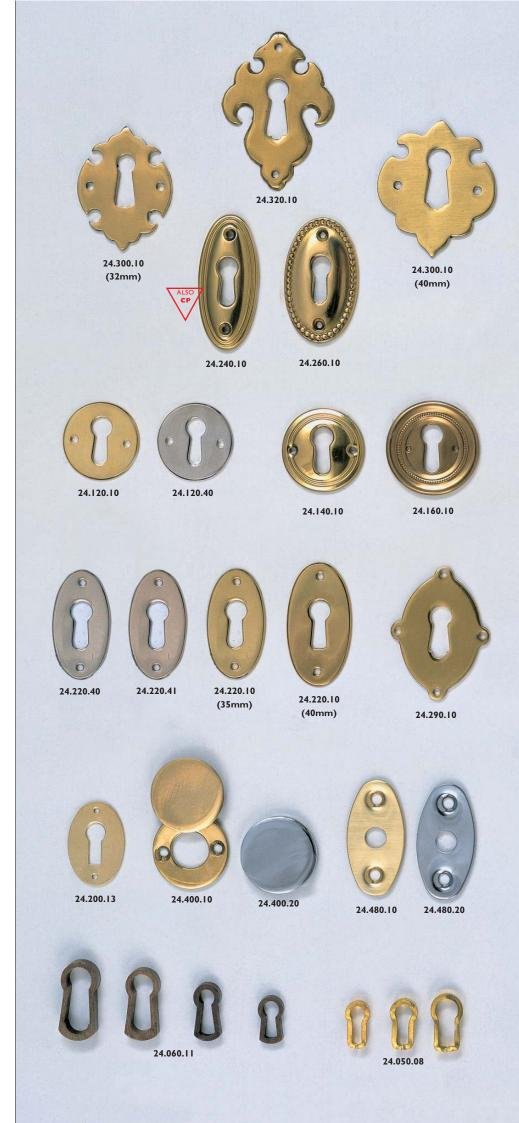
## CABINET ESCUTCHEONS


For Door Escutcheons see page 78 & 79.

For Cabinet Locks see page 90.

24.050.08	15, 18, 20mm	ВВ
24.060.11	12, 15, 20, 22mm	SAB
24.120.10	29mm	PB
24.120.40	29mm	NP
24.140.10	28mm	PB
24.160.10	32mm	PB
24.200.13	27mm	PB/UL
24.220.10	35×20mm,	
	40×22mm	PB
24.220.40	37×20mm	NP
24.220.41	37×20mm	MNK
24.240.10	45×21mm	PB
24.240.20	45×21mm	CP
24.260.03	42×25mm	ANTBR
24.260.10	42×25mm	PB
24.290.10	32mm	PB
24.300.10	32, 40mm	PB
24.320.10	40mm	PB
24.400.10	Budget Lock, 25r	mm PB
24.400.20	Budget Lock, 25r	nm CP
24.480.10	For Security Bolt	t,
	40mm	PB
24.480.20	For Security Bolt	t,
	40mm	CP
24.480.21	For Security Bolt	t,
	40mm	SCP

FOR FURTHER INFORMATION ON FINISH DETAILS SEE PAGE I





# CABINET HARDWARE/ MISCELLANEOUS

25.1000.08	Bullet Ball Catch
	1/ <sub>4</sub> ", 5/ <sub>16</sub> ", 3/ <sub>8</sub> ", 1/ <sub>2</sub> " BB
25.1200.08	Bales Catch
	<sup>3</sup> / <sub>8</sub> ", <sup>1</sup> / <sub>2</sub> ", <sup>5</sup> / <sub>8</sub> ", <sup>3</sup> / <sub>4</sub> ", <sup>7</sup> / <sub>8</sub> " BB
25.1400.60	Mini Tip Catch WH
25.1400.63	Mini Tip Catch BRW
25.1410.60	Magn.Tutch Catch WH
25.1410.63	Magn.Tutch Catch BRW
25.1480.10	Double Ball Catch 40, 50, 60, 70mm PB
25.1480.20	(As above) CP
25.1506.60	Magn. Catch, 6kg WH
25.1506.63	Magn. Catch, 6kg BRW
25.1514.60	Magn. Catch, 12mm WH
25.1604.60	Magn. Catch, 4kg WH
25.1604.63	
	Magn. Catch, 4kg BRW
25.1606.60	Magn. Catch, 6kg WH
25.1606.63	Magn. Catch, 6kg BRW
25.1700.00	Gripper Catch S/COL
25.1720.81	Double Roller Catch BZP
A =	) a = C. = a
	ROLLER CATCH
25.1950.40	Nylon Roller, NP
25.1950.80	Nylon Roller, EBP
25.1960.40	Brass Roller, NP
25.1960.80	Brass Roller, EBP
25.1974.10	Holro Catch, PB
25.1974.21	Holro Catch, SCP
25.1980.10	Ball-Bearing PB
25.1980.51	Ball-Bearing SSS
25.2000.10	Turn Button, 50mm PB
25.2010.08	Turn Button, 38mm BB
25.2030.08	Photo Frame Turn, 25mm BB
25.21.2.12	G (1 G   DD
25.2110.10	Counterflap Catch PB
25.2110.20	Counterflap Catch CP
25.2120.10	Throw-over Catch, PB
25.2120.20	Throw-over Catch, CP
25.2130.10	Oval Fastener 50mm PB
25.2130.20	Oval Fastener 50mm CP
25.2130.21	Oval Fastener50mm SCP
25.2140.10	Tee Fastener 40mm PB
25.2150.10	Tee Fastener 50mm PB
25.2150.20	Tee Fastener 50mm CP
25.2180.10	Tee Fastener 65mm PB
25.2180.20	Tee Fastener 65mm CP
25.2820.10	Secretaire 57x32mm PB
25.2840.11	Table Fork, 75mm SAB
25.2850.10	Banjo Catch, 65mm PB
25.2880.11	Table Catch, 65mm SAB



## 25.7490.60 25.7450.10 25.7440.10 25.7410.80 25.7420.10 25.9000.10 25.3620.10 25.3140.80 25.3140.40 25.3200.10 (4") 25.3100.10 25.8050.60 25.3200.10 (8") 25.3240.85 25.4610.08 25.6050.10 25.4652.10 DANICO 25.4010.10 25.6010.10 25.4650.10 25.6160.40

## CABINET HARDWARE/ MISCELLANEOUS

25.3100.10 25.3140.40		
25 3140 40	Sliding Stay, 250mm	PB
23.3 1 TU.TU	Steel, Sliding Stay,	
	215mm	NΡ
25.3140.80	Steel, Sliding Stay,	
	215mm	EBP
25.3200.10	Brass Joint Stay,	
	3", 4", 6", 8"	РΒ
25.3240.85	Lift-up Flap Stay (L or R	
25.3620.10	Piston Stay 250mm	PB
25.3620.20	Piston Stay 250mm	CP
25.4010.10	Card Frame, 48x15	
23.1010.10	50x25mm, 75x38mm	
25.4610.08	Repair Plate, 57×10mm	
25.4650.10		סט
23.4030.10	Top Corner, 50x15mm	חח
25 4452 10		PB
25.4652.10	Strap, 50×15mm	PB
25.6010.10	Castors, Screw Plate	
23.0010.10	3/ <sub>4</sub> ",  ",   1/ <sub>4</sub> ",   1/ <sub>2</sub> "	, PB
25.6050.10		
23.6030.10	Castors, Round Cup.    ",     /8",     /4"	, PB
25.6160.40	Dome of Silence,	10
23.0100.40	12, 20, 25, 32mm	NP
	12, 20, 23, 32,11111	- 1 11
TIE RACKS		
25.7410.80	300mm Steel	EBP
25.7420.10	400mm	РВ
25.7440.10	Double, 360mm	РВ
		10
25.7440.20	Double, 360mm	CP
	Double, 360mm 435mm	
25.7440.20		CP PB
25.7440.20 25.7450.10 25.7450.20	435mm 435mm	CP PB CP
25.7440.20 25.7450.10	435mm 435mm	CP PB
25.7440.20 25.7450.10 25.7450.20	435mm 435mm	CP PB CP WH
25.7440.20 25.7450.10 25.7450.20 25.7490.60 25.8030.60	435mm 435mm Belt Rack	CP PB CP WH
25.7440.20 25.7450.10 25.7450.20 25.7490.60 25.8030.60 25.8035.60	435mm 435mm Belt Rack Drawer Slide 300mm Drawer Slide 350mm	CP PB CP WH WH
25.7440.20 25.7450.10 25.7450.20 25.7490.60 25.8030.60 25.8035.60 25.8040.60	435mm 435mm Belt Rack  Drawer Slide 300mm Drawer Slide 350mm Drawer Slide 400mm	CP PB CP WH WH
25.7440.20 25.7450.10 25.7450.20 25.7490.60 25.8030.60 25.8035.60 25.8045.60	435mm 435mm Belt Rack  Drawer Slide 300mm Drawer Slide 350mm Drawer Slide 400mm Drawer Slide 450mm	CP PB CP WH WH WH
25.7440.20 25.7450.10 25.7450.20 25.7490.60 25.8030.60 25.8035.60 25.8045.60 25.8050.60	435mm 435mm Belt Rack  Drawer Slide 300mm Drawer Slide 350mm Drawer Slide 400mm Drawer Slide 450mm Drawer Slide 500mm	CP PB CP WH WH WH WH
25.7440.20 25.7450.10 25.7450.20 25.7490.60 25.8035.60 25.8040.60 25.8045.60 25.8055.60	435mm 435mm Belt Rack  Drawer Slide 300mm Drawer Slide 350mm Drawer Slide 400mm Drawer Slide 450mm Drawer Slide 500mm Drawer Slide 550mm	CP PB CP WH WH WH WH WH WH WH
25.7440.20 25.7450.10 25.7450.20 25.7490.60 25.8030.60 25.8035.60 25.8045.60 25.8050.60	435mm 435mm Belt Rack  Drawer Slide 300mm Drawer Slide 350mm Drawer Slide 400mm Drawer Slide 450mm Drawer Slide 500mm	CP PB CP WH WH WH WH WH
25.7440.20 25.7450.10 25.7450.20 25.7490.60 25.8035.60 25.8040.60 25.8045.60 25.8055.60	435mm 435mm Belt Rack  Drawer Slide 300mm Drawer Slide 350mm Drawer Slide 400mm Drawer Slide 450mm Drawer Slide 500mm Drawer Slide 550mm Drawer Slide 600mm	CP PB CP WH WH WH WH WH
25.7440.20 25.7450.10 25.7450.20 25.7490.60 25.8030.60 25.8045.60 25.8045.60 25.8050.60 25.8050.60	435mm 435mm Belt Rack  Drawer Slide 300mm Drawer Slide 350mm Drawer Slide 400mm Drawer Slide 450mm Drawer Slide 550mm Drawer Slide 500mm Drawer Slide 600mm	CP PB CP WH WH WH WH WH
25.7440.20 25.7450.10 25.7450.20 25.7490.60 25.8030.60 25.8035.60 25.8045.60 25.8050.60 25.8050.60 25.8060.60	435mm 435mm Belt Rack  Drawer Slide 300mm Drawer Slide 350mm Drawer Slide 400mm Drawer Slide 450mm Drawer Slide 500mm Drawer Slide 500mm Drawer Slide 600mm  HAINS 10, 12, 15, 20,	CP PB CP WH WH WH WH WH WH WH
25.7440.20 25.7450.10 25.7450.20 25.7490.60 25.8030.60 25.8035.60 25.8045.60 25.8050.60 25.8050.60 25.8060.60	435mm 435mm Belt Rack  Drawer Slide 300mm Drawer Slide 350mm Drawer Slide 400mm Drawer Slide 450mm Drawer Slide 550mm Drawer Slide 500mm Drawer Slide 600mm	CP PB CP WH



#### BRACKETS ETC

Shelf Brack	ETS	
26.1500.10	For Wood,	
	100, 144, 194mm	PB
26.1510.10	For Glass,	
	100, 144, 194mm	PB
26.1510.20	For Glass, 144mm	СР
26.1620.20	For Glass, I50mm	CP
26.1620.41	For Glass, 150mm	
26.1640.20	For Wood, 240mn	
26.1650.20	For Glass, I50mm	CP
26.1650.41	For Glass, I50mm	
26.1660.20	For 6 - 10mm Glass	
	66mm	CP
26.1660.41	(as above)	MNK
26.1690.85	Clamp Bracket 110	
26.1700.82	ForWood, 150, 200mr	n BJP
26.1750.60	Steel, 4x3", 6x5",	
	8x6",10x8"	WH
Handrail Bi	RACKETS	
26.2210.10	65mm	PB
26.2212.10	65, 75mm	PB
26.2212.20	65, 75mm	СР
26.2212.21	65, 75mm	SCP
	,	
	Aluminium, 65mm	SAA
26.2220.55	Aluminium, 65mm	SAA
	S/Steel to suit Tube	).
26.2220.55 26.2240.51	S/Steel to suit Tube	s. SSS
26.2220.55	S/Steel to suit Tube	).
26.2220.55 26.2240.51 26.2250.10	S/Steel to suit Tube 38, 50mm Ø For Tube, 75mm	s. SSS
26.2220.55 26.2240.51 26.2250.10 BOOKCASE S	S/Steel to suit Tube 38, 50mm Ø For Tube, 75mm TRIPS FLAT	s. SSS
26.2220.55 26.2240.51 26.2250.10 BOOKCASE S 26.3000.10	S/Steel to suit Tube 38, 50mm Ø For Tube, 75mm TRIPS FLAT Brass, 72"	SSS PB
26.2220.55 26.2240.51 26.2250.10 BOOKCASE S 26.3000.10 26.3000.20	S/Steel to suit Tube 38, 50mm Ø For Tube, 75mm  TRIPS FLAT Brass, 72" Brass, 72"	SSS PB PB
26.2220.55 26.2240.51 26.2250.10 BOOKCASE \$ 26.3000.10 26.3000.20 26.3000.53	S/Steel to suit Tube 38, 50mm Ø For Tube, 75mm TRIPS FLAT Brass, 72" Brass, 72" Steel, 72"	PB  CP  IBMA
26.2220.55 26.2240.51 26.2250.10 BOOKCASE S 26.3000.10 26.3000.20 26.3000.53 26.3000.55	S/Steel to suit Tube 38, 50mm Ø For Tube, 75mm TRIPS FLAT Brass, 72" Brass, 72" Steel, 72" Aluminium, 72"	PB CP IBMA SAA
26.2220.55 26.2240.51 26.2250.10 BOOKCASE \$ 26.3000.10 26.3000.20 26.3000.53 26.3000.55 26.3000.80	S/Steel to suit Tube 38, 50mm Ø For Tube, 75mm TRIPS FLAT Brass, 72" Brass, 72" Steel, 72" Aluminium, 72" Steel, 72"	PB  CP IBMA SAA EBP
26.2220.55 26.2240.51 26.2250.10 BOOKCASE S 26.3000.10 26.3000.20 26.3000.53 26.3000.55	S/Steel to suit Tube 38, 50mm Ø For Tube, 75mm TRIPS FLAT Brass, 72" Brass, 72" Steel, 72" Aluminium, 72"	PB CP IBMA SAA
26.2220.55 26.2240.51 26.2250.10 BOOKCASE \$ 26.3000.10 26.3000.20 26.3000.53 26.3000.55 26.3000.81	S/Steel to suit Tube 38, 50mm Ø For Tube, 75mm TRIPS FLAT Brass, 72" Brass, 72" Steel, 72" Aluminium, 72" Steel, 72" Steel, 72"	PB  CP IBMA SAA EBP
26.2220.55 26.2240.51 26.2250.10 BOOKCASE S 26.3000.10 26.3000.53 26.3000.55 26.3000.81 BOOKCASE S	S/Steel to suit Tube 38, 50mm Ø For Tube, 75mm  TRIPS FLAT  Brass, 72"  Brass, 72"  Steel, 72"  Aluminium, 72"  Steel, 72"  Steel, 72"  TRIP UNIVERSAL	PB  CP IBMA SAA EBP
26.2220.55 26.2240.51 26.2250.10 BOOKCASE \$ 26.3000.10 26.3000.53 26.3000.55 26.3000.80 26.3000.81 BOOKCASE \$ (Illustrated or	S/Steel to suit Tube 38, 50mm Ø For Tube, 75mm  TRIPS FLAT Brass, 72" Brass, 72" Steel, 72" Aluminium, 72" Steel, 72" Steel, 72"  TRIP UNIVERSAL To opposite page 33)	PB PB CP IBMA SAA EBP BZP
26.2220.55 26.2240.51 26.2250.10 BOOKCASE S 26.3000.10 26.3000.53 26.3000.55 26.3000.81 BOOKCASE S (Illustrated or 26.3020.10	S/Steel to suit Tube 38, 50mm Ø For Tube, 75mm  TRIPS FLAT Brass, 72" Brass, 72" Steel, 72" Aluminium, 72" Steel, 72" Steel, 72"  TRIP UNIVERSAL To opposite page 33) Brass, 72"	PB CP IBMA SAA EBP BZP
26.2220.55 26.2240.51 26.2250.10 BOOKCASE S 26.3000.10 26.3000.53 26.3000.55 26.3000.81 BOOKCASE S (Illustrated of 26.3020.10 26.3020.53	S/Steel to suit Tube 38, 50mm Ø For Tube, 75mm  TRIPS FLAT Brass, 72" Steel, 72" Steel, 72" Steel, 72" Steel, 72"  TRIP UNIVERSAL To opposite page 33) Brass, 72" Steel, 72"	PB CP IBMA SAA EBP BZP
26.2220.55 26.2240.51 26.2250.10 BOOKCASE S 26.3000.10 26.3000.53 26.3000.55 26.3000.81 BOOKCASE S (Illustrated or 26.3020.10 26.3020.53 26.3020.55	S/Steel to suit Tube 38, 50mm Ø For Tube, 75mm  TRIPS FLAT Brass, 72" Brass, 72" Steel, 72" Aluminium, 72" Steel, 72" Steel, 72"  TRIP UNIVERSAL 1 opposite page33) Brass, 72" Steel, 72" Steel, 72" Aluminium, 72"	PB CP IBMA SAA EBP BZP
26.2220.55 26.2240.51 26.2250.10 BOOKCASE S 26.3000.10 26.3000.53 26.3000.55 26.3000.80 26.3000.81 BOOKCASE S (Illustrated or 26.3020.10 26.3020.55 26.3020.55 26.3020.80	S/Steel to suit Tuber 38, 50mm Ø For Tube, 75mm  TRIPS FLAT Brass, 72" Brass, 72" Steel, 72" Aluminium, 72" Steel, 72"  TRIP UNIVERSAL To opposite page 33) Brass, 72" Steel, 72" Steel, 72" Aluminium, 72" Steel, 72" Steel, 72" Steel, 72"	PB CP IBMA SAA EBP IBMA SAA EBP
26.2220.55 26.2240.51 26.2250.10 BOOKCASE S 26.3000.10 26.3000.53 26.3000.55 26.3000.81 BOOKCASE S (Illustrated or 26.3020.10 26.3020.53 26.3020.55	S/Steel to suit Tube 38, 50mm Ø For Tube, 75mm  TRIPS FLAT Brass, 72" Brass, 72" Steel, 72" Aluminium, 72" Steel, 72" Steel, 72"  TRIP UNIVERSAL 1 opposite page33) Brass, 72" Steel, 72" Steel, 72" Aluminium, 72"	PB CP IBMA SAA EBP BZP
26.2220.55 26.2240.51 26.2250.10 BOOKCASE S 26.3000.10 26.3000.53 26.3000.55 26.3000.81 BOOKCASE S (Illustrated or 26.3020.10 26.3020.53 26.3020.55 26.3020.80 26.3020.81	S/Steel to suit Tube 38, 50mm Ø For Tube, 75mm  TRIPS FLAT Brass, 72" Steel, 72" Steel, 72" Steel, 72" Steel, 72"  TRIP UNIVERSAL To opposite page33) Brass, 72" Steel, 72" Aluminium, 72" Steel, 72" Steel, 72" Steel, 72" Steel, 72" Steel, 72" Steel, 72"	PB CP IBMA SAA EBP IBMA SAA EBP
26.2220.55 26.2240.51 26.2250.10 BOOKCASE S 26.3000.10 26.3000.53 26.3000.55 26.3000.81 BOOKCASE S (Illustrated or 26.3020.53 26.3020.53 26.3020.55 26.3020.81 BOOKCASE S	S/Steel to suit Tuber 38, 50mm Ø For Tube, 75mm  TRIPS FLAT Brass, 72" Brass, 72" Steel, 72" Aluminium, 72" Steel, 72"  TRIP UNIVERSAL To opposite page 33) Brass, 72" Steel, 72" Aluminium, 72" Steel, 72"	PB CP IBMA SAA EBP IBMA SAA EBP
26.2220.55 26.2240.51 26.2240.51 26.2250.10 BOOKCASE \$\text{S}\$ 26.3000.10 26.3000.53 26.3000.55 26.3000.81 BOOKCASE \$\text{(Illustrated or 26.3020.10)} 26.3020.53 26.3020.53 26.3020.80 26.3020.81 BOOKCASE \$\text{(Illustrated or 36.3020.81)} BOOKCASE \$\text{(Illustrated or 36.3020.81)}	S/Steel to suit Tuber 38, 50mm Ø For Tube, 75mm  TRIPS FLAT Brass, 72" Steel, 72" Aluminium, 72" Steel, 72" Steel, 72"  TRIP UNIVERSAL To opposite page 33) Brass, 72" Steel, 72" Aluminium, 72" Steel, 72" Steel, 72" Steel, 72" TRIP Steel, 72" TRIP Steel, 72" Steel, 72" TRIP Steel, 72" TRIP SHELF SUPPORTS TO opposite page 33)	PB CP IBMA SAA EBP BZP
26.2220.55 26.2240.51 26.2240.51 26.2250.10 BOOKCASE S 26.3000.10 26.3000.53 26.3000.55 26.3000.81 BOOKCASE S (Illustrated of 26.3020.53 26.3020.53 26.3020.80 26.3020.81 BOOKCASE S (Illustrated of 26.3020.81)	S/Steel to suit Tube 38, 50mm Ø For Tube, 75mm  TRIPS FLAT Brass, 72" Brass, 72" Steel, 72" Steel, 72" Steel, 72" Steel, 72" TRIP UNIVERSAL To opposite page33) Brass, 72" Steel, 72" Aluminium, 72" Steel, 72" Steel, 72" Aluminium, 72" Steel, 72" TRIP SHELF SUPPORTS TO opposite page33) Brass	PB CP IBMA SAA EBP BZP BZP
26.2220.55 26.2240.51 26.2240.51 26.2250.10 BOOKCASE S 26.3000.10 26.3000.53 26.3000.81 BOOKCASE S (Illustrated or 26.3020.10 26.3020.53 26.3020.81 BOOKCASE S (Illustrated or 26.3020.81	S/Steel to suit Tuber 38, 50mm Ø For Tube, 75mm  TRIPS FLAT Brass, 72" Steel, 72" Aluminium, 72" Steel, 72" Steel, 72"  TRIP UNIVERSAL To opposite page 33) Brass, 72" Steel, 72" Aluminium, 72" Steel, 72" Steel, 72" Steel, 72" TRIP Steel, 72" TRIP Steel, 72" Steel, 72" TRIP Steel, 72" TRIP SHELF SUPPORTS TO opposite page 33)	PB CP IBMA SAA EBP BZP
26.2220.55 26.2240.51 26.2240.51 26.2250.10 BOOKCASE S 26.3000.10 26.3000.53 26.3000.55 26.3000.81 BOOKCASE S (Illustrated of 26.3020.53 26.3020.53 26.3020.80 26.3020.81 BOOKCASE S (Illustrated of 26.3020.81)	S/Steel to suit Tube 38, 50mm Ø For Tube, 75mm  TRIPS FLAT Brass, 72" Brass, 72" Steel, 72" Steel, 72" Steel, 72" Steel, 72" TRIP UNIVERSAL To opposite page33) Brass, 72" Steel, 72" Aluminium, 72" Steel, 72" Steel, 72" Aluminium, 72" Steel, 72" TRIP SHELF SUPPORTS TO opposite page33) Brass	PB CP IBMA SAA EBP BZP BZP
26.2220.55 26.2240.51 26.2240.51 26.2250.10 BOOKCASE S 26.3000.10 26.3000.53 26.3000.81 BOOKCASE S (Illustrated or 26.3020.10 26.3020.53 26.3020.81 BOOKCASE S (Illustrated or 26.3020.81	S/Steel to suit Tube 38, 50mm Ø For Tube, 75mm  TRIPS FLAT Brass, 72" Brass, 72" Steel, 72" Aluminium, 72" Steel, 72"  TRIP UNIVERSAL 10 opposite page 33) Brass, 72" Steel, 72" Steel, 72" Steel, 72" TRIP SHELF SUPPORTS 10 opposite page 33) Brass 10 opposite page 33) Brass 11 opposite page 33)	PB CP IBMA SAA EBP BZP BZP PB IBMA BZP
26.2220.55 26.2240.51 26.2240.51 26.2250.10 BOOKCASE \$ 26.3000.10 26.3000.53 26.3000.55 26.3000.81 BOOKCASE \$ (Illustrated or 26.3020.53 26.3020.55 26.3020.80 26.3020.81 BOOKCASE \$ (Illustrated or 26.3020.81 BOOKCASE \$ (Illustrated or 26.3020.81 26.3020.81	S/Steel to suit Tube 38, 50mm Ø For Tube, 75mm  TRIPS FLAT Brass, 72" Brass, 72" Steel, 72" Aluminium, 72" Steel, 72"  TRIP UNIVERSAL To opposite page 33) Brass, 72" Steel, 72" Steel, 72"  TRIP UNIVERSAL To opposite page 33) Brass, 72" Steel, 72"	PB CP IBMA SAA EBP BZP PB IBMA SAA EBP BZP
26.2220.55 26.2240.51 26.2240.51 26.2250.10 BOOKCASE S 26.3000.10 26.3000.53 26.3000.81 BOOKCASE S (Illustrated or 26.3020.10 26.3020.53 26.3020.80 26.3020.81 BOOKCASE S (Illustrated or 26.3020.81 BOOKCASE S (Illustrated or 26.3020.81	S/Steel to suit Tube 38, 50mm Ø For Tube, 75mm  TRIPS FLAT Brass, 72" Brass, 72" Steel, 72" Steel, 72" Steel, 72"  TRIP UNIVERSAL 10 opposite page33) Brass, 72" Steel, 72" Aluminium, 72" Steel, 72" Steel, 72" Aluminium, 72" Steel, 72" Steel Steel Steel Steel Rubber Pads	PB IBMA SAA EBP BZP PB IBMA SAA EBP BZP



#### **(**) 26.3220 26.3030 0 26.3220 26.3510.10 26.3230 26.3050 26.3045 26.3500.10 0 26.8088.41 26.8088.20 26.8088.10 26.3020.80 0 26.8075.41 26.8075.20 26.8075.10 19.0020 26.3020.81 26.8082.10 26.8082.20 26.8082.41 26.3020.55 26.8062.20 26.8062.41 26.8062.80 26.3020.53 26.3020.10 26.8064.20 26.8064.41 26.8064.80 26.8000.20 26.8000.10 26.8000.41 (25mm) 26.8085.20 26.8085.10 26.9600.00 (38mm) (20mm) 26.8000.10 26.8000.41 26.8000.20 26.8000.41 26.8000.20 26.8000.10 26.8025.21 26.8025.20 26.8025.10 26.8026.10 26.8026.20

#### BRACKETS ETC

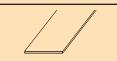
D C	. 0. 6	
BANJO STUDS		NID.
26.3210.40	Stud	NP
26.3210.80	Stud	EBP
26.3220.40	Socket	NP
26.3220.80	Socket	EBP
26.3230.40	Angle Stud	NP
26.3230.80	Angle Stud	EBP
GLASSPLATES		
26.3500.10	Plain, 32, 38, 50mm	PB
26.3510.10	Slotted, 32, 38, 50mm	PB
	r Glass Shelves	
26.8000.10	20x6mm, 25x6mm,	
	38x10mm	PB
26.8000.20	(as above)	CP
26.8000.41	(as above)	MNK
26.8025.10	50mmx6mm	PB
26.8025.20	50mmx6mm	CP
26.8025.21	50mmx6mm	SCP
26.8026.10	50mmx10mm	PB
26.8026.20	50mmx10mm	СР
26.8026.21	50mmx10mm	SCP
26.8062.20	40mm Suits 6-8mm	СР
26.8062.41	40mm Suits 6-8mml	MNK
26.8062.80	40mm Suits 6-8mm	EBP
26.8062.85	40mm Suits 6-8mm	SE
26.8064.20	74mm Suits 6-10mm	
26.8064.41	74mm Suits 6-10mm I	
26.8064.80	74mm Suits 6-10mm	
20.000 1.00	7 111111 30103 0-1011111	
GLASS SUPPO	RTS	
26.8075.10	Round, I2mm	PB
26.8075.20	Round, I2mm	CP
26.8075.41		
	Round, I2mm	MNK
26.8082.10	With O Ring, 20mm	PB
26.8082.20	With O Ring, 20mm	CP
26.8082.41	With O Ring, 20mm	
26.8085.10	Dble O Ring, I2mm	PB
26.8085.20	Dble O Ring, I 2mm	CP
26.8085.21	Dble O Ring, I2mm	SCP
26.8088.10	Cube, 10mm	PB
26.8088.20	Cube, 10mm	CP
26.8088.41	Cube, 10mm	MNK
<u> </u>		
GLASS SHELVE		
26.9600.00	Glass shelf, 6mm thic	
		EAR
26.9610.00	Glass Shelf, I 0mm th	
	500mm, 600mm CI	_EAR



20G = 0.91mm16G = 1.62mm 10G = 3.25mm

# All Polished Brass items on this page are supplied Un-Lacquered All Stainless Steel items are available Polished or Satin

#### **BRASS STRIPS** 20G (.9MM) 2 MTR LONG

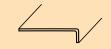


<sup>1</sup> / <sub>2</sub> " wide	PB
<sup>3</sup> / <sub>4</sub> " wide	PB
I" wide	PB
1 1/4" wide	PB
1 1/2" wide	PB
$1^{3/4}$ " wide	PB
2" wide	PB
21/2" wide	PB
3" wide	PB
4" wide	PB
	3/ <sub>4</sub> " wide 1" wide 11/ <sub>4</sub> " wide 11/ <sub>2</sub> " wide 13/ <sub>4</sub> " wide 2" wide 2" wide 21/ <sub>2</sub> " wide 3" wide

### STAINLESS STEEL EQUAL ANGLES 20G 2 MTR LONG

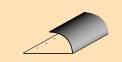
27.1212.50	1/2"	PSS
27.1220.50	3/4"	PSS
27.1225.50	1"	PSS

#### **B**RASS **U**NEQUAL **A**NGLES 20G 2 MTR LONG



27.1612.10	1/ <sub>4</sub> ×1/ <sub>2</sub> "	PB
27.1620.10	1/ <sub>4</sub> x <sup>3/</sup> 4"	PB
27.1625.10	1/ <sub>4</sub> x  "	PB

#### **CARPET EDGING**



27.2004.10	32" Long Brass	PB
27.2064.10	2 Mtr Long Brass	PB



27.2005.10	32" Long	PB

#### Also available in Stainless Steel

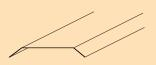
27.2006.10	32" Long Brass	PB
27.2066.10	2 Mtr Long Brass	РВ

## STAINLESS STEEL KICK PLATES



27.4200.50	Standard size,30x6"	
	20G	PSS
27.4216.50	Made to Measure I 6G	PSS
27.4220.50	Made to Measure 20G	PSS

#### **A**LUMINIUM KICK PLATES



006.10	32" Long Brass	PB	
066.10	2 Mtr Long Brass	РВ	27.4

27.4400.55	Standard size, 30x6"	
	16G	SAA
27.4416.55	Made to Meas	ure16G SAA

# STAINLESS STEEL STRIPS 20G 2 MTR LONG

27.0112.50	1/2" wide	PSS
27.0120.50	<sup>3/</sup> 4" wide	PSS
27.0125.50	I" wide	PSS
27.0138.50	I 1/2" wide	PSS
27.0150.50	2" wide	PSS
27.0175.50	3" wide	PSS

#### **Brass Equal Angles** 20G 2 MTR LONG



27.1112.10	ı/ <sub>2</sub> "	PE
27.1120.10	3/4"	PE
27.1125.10	1"	PE
27.1130.10	<sup> </sup> / <sub>4</sub> "	PE
27.1138.10	[1/2"	PE
27.1150.10	2"	PE

## **CARPET EDGING** Also available in Stainless Steel

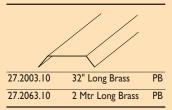


27.2001.10	32" Long Brass	PB
27.2061.10	2 Mtr Long Brass	PB
	0	

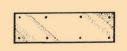
#### Also available in Stainless Steel



	v	
27.2002.10	32" Long Brass	PE
27.2062.10	2 Mtr Long Brass	PE

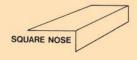


#### **BRASS KICK PLATES**



27.4000.10	Standard size, 30x6"	
	20G, (.9mm)	РВ
27.4010.10	Made to Measure	
	10G, (3.2mm)	PB
27.4016.10	Made to Measure	
	16G, (1.6mm)	PB
27.4020.10	Made to Measure	
	20G, (.9mm)	PB

### STEP EDGES/Nosing



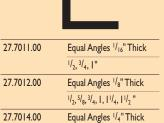


MADE TO MEASURE		
27.4120.10	Brass 20G	PB
27.4320.50	Stainless Steel 20G	PSS
27.4320.51	Stainless Steel 20G	SSS

# BRASS EXTRUSIONS

## Brass Extrusions 12 feet long. All supplied self-coloured (mill finish unpolished)

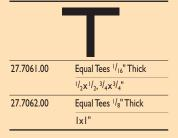
ı	
27.7002.00	Flat Strip 1/8" Thick
	3/8, 1/2, 3/4 1, 11/4, 11/2, 2"
27.7003.00	Flat Strip 3/16" Thick
	3/4, ["
27.7004.00	Flat Strip 1/4" Thick
	1/2, 3/4, 1, 11/4, 11/2 "



11/2, 2, 3"



27.7021.00	Unequal Angles 1/16" Thick
	<sup>3</sup> / <sub>4</sub> x <sup>3</sup> / <sub>8</sub> ,  x / <sub>4</sub> ,  x / <sub>2</sub> "
27.7022.00	Unequal Angles 1/8" Thick
	I <sup>1/</sup> 2xI, 2xI"
27.7024.00	Unequal Angles 1/4" Thick
	4 x 2"



27.8525.55 Endcap



27.7041.00	Equal U Channel 1/16" Thick	
	3/8, 5/8, 3/4, 7/8,   "	
27.7042.00	Equal U Channel 1/8"Thick	
	1/2, 5/8, 3/4, ["	
27.7052.00	Unequal Channel 1/8"Thick	
	1/2x1x1/2"	

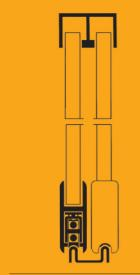


27.7080.00 I Oft Square Bar,
3/16, 1/4, 3/8, 1/2, 3/4"

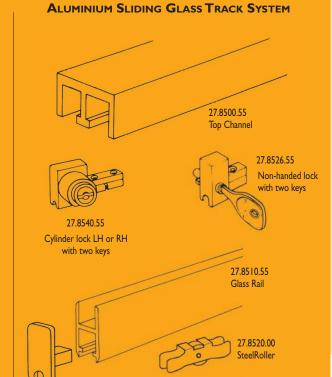


27.7090.00	10ft Round Bar,	
	3/16, 1/4, 3/8, 1/2, 5/8"	



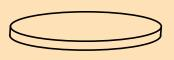


27.8500.55	Aluminium	
	Top Channel	SAA
27.8510.55	Aluminium	
	Glass Rail	SAA
27.8515.55	Aluminium	
	Bottom Track	SAA
27.8520.00	Steel Rollers	S/COL
27.8525.55	End Cap	SAA
27.8526.55	End Cap & Lock	SAA
27.8540.55	End Cap &	
	Push Button Lock	SAA



27.8515.55 Bottom Track

### ROUND BLANKS



27.7501.00	1/16", Thick Brass
	32, 38, 45, 50,
	63,75mm Diameter
27.7502.00	1/8",Thick Brass
	50, 75mm Diameter
27.7503.00	3/16",Thick Brass
	45, 50, 75, 100mm Dia
27.7504.00	1/4",Thick Brass
	50, 75, 100, 145mm Dia

# TUBES & FITTINGS

## **T**UBES

### **FITTINGS**

### **FITTINGS**

## **FITTINGS**



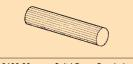
28.0100.10	Brass Cased, Tube	
	3/8, 1/2, 3/4, 1,	
	1/4,   1/2"	PE



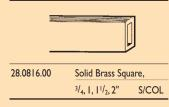
28.0200.80	Steel, Brass Plated,	
	<sup>3</sup> / <sub>4</sub> , I" EBP	
28.0300.20	Steel, Chrome Plated,	
	1/2, 3/4, 1, 11/4, 11/2" CP	



28.0400.00		Solid Brass, 1/2, 3/4, 1,	
	1/4,   1/2, 2"	S/COL	
28.0400.10	Solid Brass, 1/2, 3/4		
	1/4,   1/2, 2"	РВ	



28.0600.00	Solid Brass Reeded,	
	1/2,   1/2"	S/COL





28.0900.00	Tube Joint Sleeve,	
	Steel 11/2, 2"	S/COL



28.0910.00	Spring Insert for	
	Tube, Steel 1/2,	3/4, 1,
	11/4, 11/2, 2"	S/COL



28.1010.08	Rod Bracket, Straight	:
	3/8, 1/2, 3/4, ["	BB



28.1020.08	Rod Bracket, Cranked	
	3/8, 1/2, 3/4,  "	BE



28.1040.08	Rod Bracket,	
	Backless 1/2"	BB
28.1040.20	as above	СР



28.1200.08	Brass Tube Socket,	
	Pressed 1/2, 3/4, I"	BB
28.1200.20	as above	СР



28.1400.10	Brass Centre Bracket,	
	3/4, ["	PB
28.1400.20	as above	СР



28.1500

Forged, <sup>1</sup> / <sub>2</sub> , <sup>5</sup> / <sub>8</sub> , <sup>3</sup> / <sub>4</sub> , 1,  1 <sup>1</sup> / <sub>4</sub> , 1 <sup>1</sup> / <sub>2</sub> , 2"  PE  28.1500.20 as above CF  28.1520.10 Brass Tube Socket,
28.1500.20 as above CF
28.1520.10 Brass Tube Socket,
I, I'/ <sub>4</sub> , I'/ <sub>2</sub> " PE



28.1600.10	Brass Tube Socket, Deep-	
	Neck, I, I 1/4, I 1/2, 2"	PB
28.1600.20	as above	СР



28.1800.20	Steel Tube Socket,	
	Conceal Fix, 3/4, I"	СР
28.1800.80	as above	EBP



28.2010.10	Tube Bracket, Closed,	
	3/8, 1/2, 3/4, ["	PB
28.2010.20	as above	СР



28.2012.10	Tube Bracket, Open,	
	3/8, 1/2, 3/4, ["	PB
28.2012.20	as above	СР



28.2030.10	Tube Bracket, Heavy,	
	Closed, I, I 1/4, I 1/2"	PB
28.2030.20	as above	CP

### **FITTINGS**

## FOOTRAIL BRACKETS

# TUBE CONNECTOR FITTINGS

# TUBE CONNECTOR FITTINGS



28.2032.10	Tube Bracket, Heavy,	
	Open, I, I 1/4, I 1/2"	PB
28.2032.20	as above	СР



8.2040.10	Tube Bracket,	
	Closed, 2"	PB



28.2042.10	Tube Bracket,	
	Open, 2"	PB



28.2080.20	Zinc, Die-Cast,	
	End Bracket,	
	1/2, 3/4, ["	СР



28.2082.20	Zinc, Die-Cast, Open	
	Bracket, 1/2, 3/4, I"	СР



28.2052.10	10 Open, 156mm, to	
	I <sup>1/</sup> 2, 2" diameter	PB



Side Stem, Open,	
156mm, to suit	
I 1/2, 2" diameter	PB
	156mm, to suit



28.2070.10	Angle Stem, Open,	
	156mm, to suit	
	$1^{1/2}$ , 2" diameter	PB





28.5000.10	Ball End Cap,	
	1, 11/2, 2"	PB



28.5010.10	Elbow, I, I 1/2, 2"	PB



28.5020.10	Elbow, 3 Way	
	1, 11/2, 2"	PB



28.5030.10	Tee, I, I 1/2, 2"	PB



28.5040.10	Tee, 4 Way,	
	1, 11/2, 2"	PB



28.5050.10	Cross, 4 Way,	
	1, 11/2, 2"	PB



28.5060.10	Cross, 5 Way,	
	1, 11/2, 2"	PB



28.5070.10	Elbow, 135 Degrees,	
	1, 11/2, 2"	PB



8.5080.10	Tee, 135 Degrees,	
	1, 11/2, 2"	PB



28.5190.10	Dome End Cap,	
	I, I <sup>1/</sup> 2, 2"	PB



28.5200.10	End Cap, I, I 1/2, 2" PB
------------	--------------------------

# TUBES & FITTINGS

# TUBE CONNECTOR FITTINGS



28.5210.10 Inset Elbow, Curved, I, 11/2, 2" PB



28.5214.10 Inset Elbow, Square. | Inset Elbow, Square. | PB



28.5220.10 Inset 3 Way Elbow,

1, 1 1/2, 2" P



28.5230.10 Inset Tee, 1, 1 1/2, 2" PB



28.5240.10 Inset 4 Way Tee,
I, I 1/2, 2" PB



28.5250.10 Inset 4 Way Cross, I, I 1/2, 2" PB

# TUBE CONNECTOR FITTINGS



28.5270.10 Inset Elbow,

135 degrees,

1, 11/2, 2" PB



28.5500.10 Scroll End Plug,
11/2, 2" PB

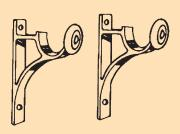


28.5540.10 Straight Saddle, 2" PB



28.5560.10 Arm-Rail Bracket, 2" PB

### **CURTAIN RAIL FITTINGS**



28.7000.10 Curtain Pole Bracket,

3/4, I, I 1/4, I 1/2, 2" PB




28.7010.10 Centre Support Bracket,

| 1 | 1/4, 1 | 1/2 | PB



28.7020.10 Ribbed Ball End,

1, 1 1/4, 1 1/2, 2" PB



28.7030.10 Pineapple End, to suit

| 1 | 1 | 1 | 2 | PB |



28.7080.10 Curtain Ring to suit,

3/4, 1, 11/4, 11/2, 2" PB

#### **CURTAIN TIEBACKS**

28.7150.10	75mm	PB
28.7160.10	75mm	PB
28.7185.10	200mm	PB

Please ask for further details





28.7190.10 75mm PB






28.7195.10 200mm PB

#### BRASS STAIRODS

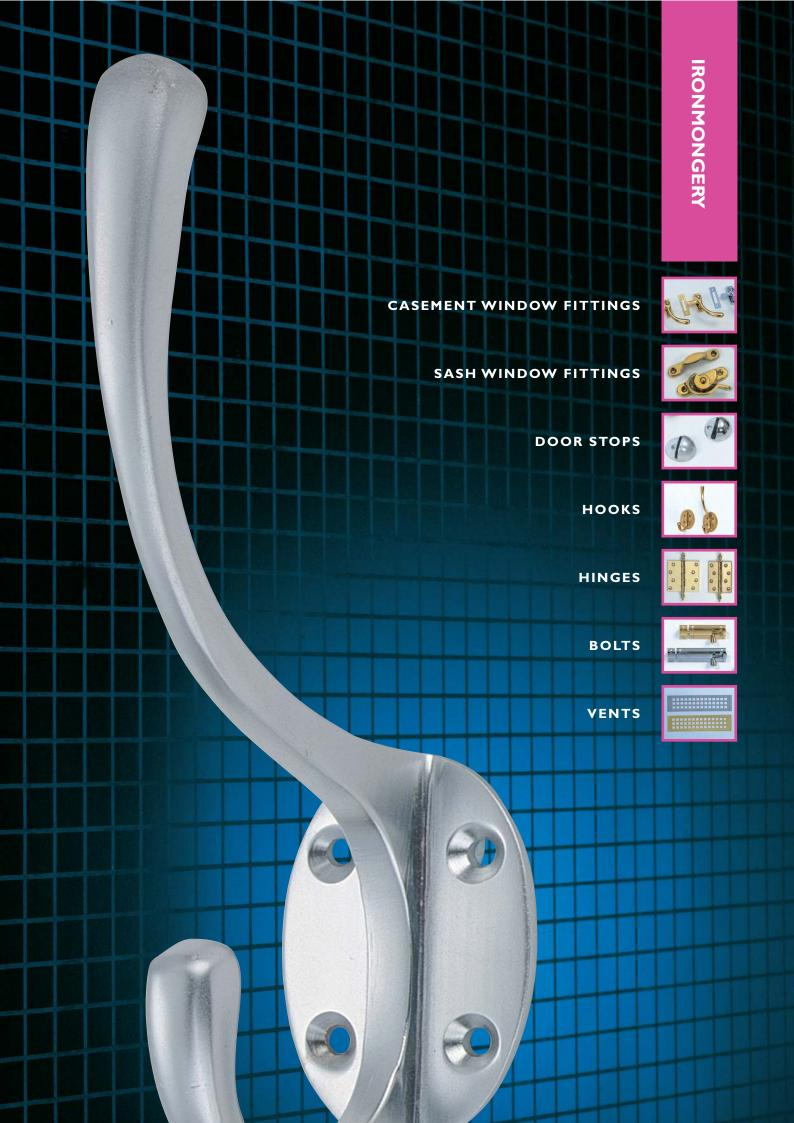


28.9500.10	<sup>1</sup> / <sub>2</sub> " diameter	
	made to measure	PB
28.9510.10	Bracket, 3/8 or 1/2"	РВ
28.9610.10	Bracket, Heavy, 1/2"	РВ
28.9620.10	Bracket, Hinged, 1/2"	PB

# BARRIER ROPES & STAND



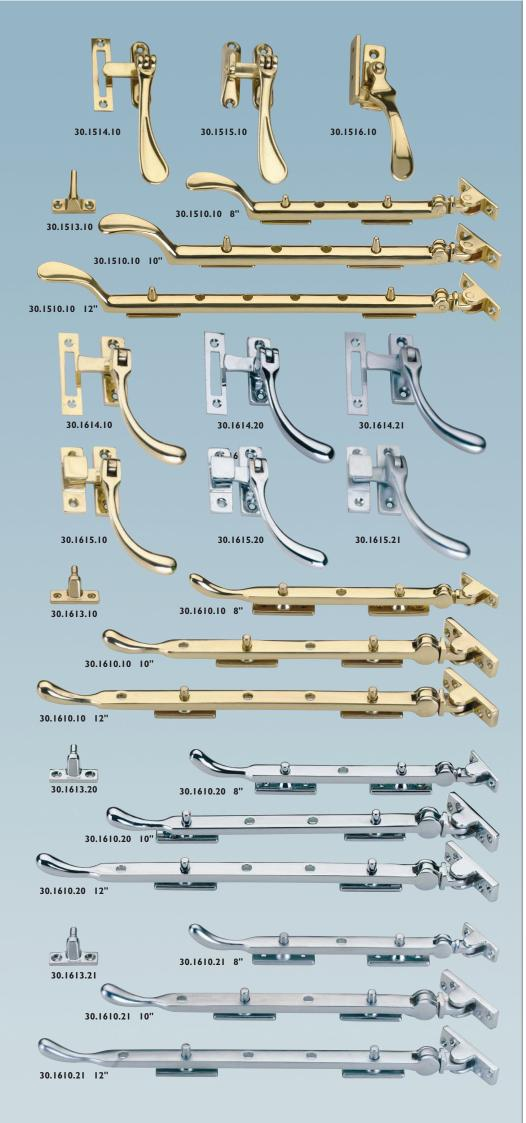
28.9900.10	Stand, $36 \times 1^{1/2}$ " F	В
28.9900.20	Stand, 36x I 1/2" C	P
28.9920.00	Rope,	
	(Colours on request)	
	I, I 1/4, I 1/2" diameter	



CARE INSTRUCTIONS See page 2


CASEMENT W	Indow Fittings (For	GED)
30.1010.10	Stay, 8", 10", 12"	PB
30.1010.20	Stay, 8", 10", 12"	CP
30.1010.21	Stay, 8", 10", 12"	SCP
30.1014.10	Fastener with Hook	&
	Mortise Plate	PB
30.1014.20	Fastener with Hook	&
	Mortise Plate	CP
30.1014.21	Fastener with Hook &	
	Mortise Plate	SCP
30.1016.10	Fastener Wedge Plate	PB
30.1016.20	Fastener Wedge Plate	CP
30.1016.21	Fastener Wedge Plate	SCP
Casement Window Fittings (Sand-Cast)		
30.1050.10	Stay, 8", 10", 12"	PB
30.1114.10	Fastener with Hook	&
	Mortise Plate	PB

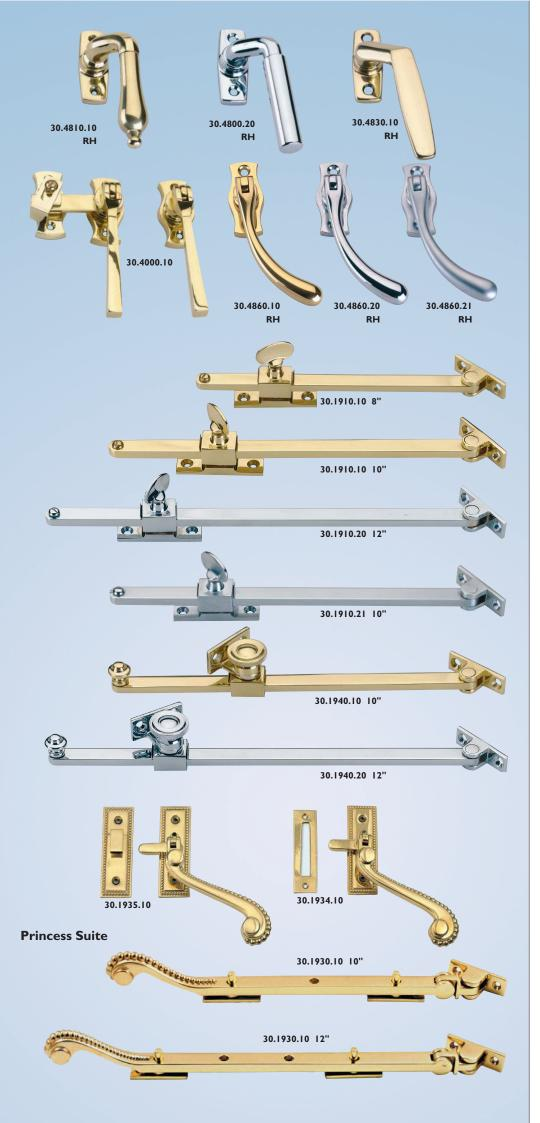




Casement Window Fittings (Forged)		
30.1510.10	Stay, 8", 10", 12"	РΒ
30.1513.10	Cranked Pin only	PB
30.1514.10	Fastener Mortise Plate	РΒ
30.1515.10	Fastener Hook Plate	PB
30.1516.10	Fastener Wedge Plate	РΒ
30.1610.10	Stay, 8", 10", 12"	РΒ
30.1610.20	Stay, 8", 10", 12"	CP
30.1610.21	Stay, 8", 10", 12" S	CP
30.1613.10	Cranked pin only	РΒ
30.1613.20	Cranked pin only	CP
30.1613.21	Cranked pin only S	CP
30.1614.10	Fastener Mortise Plate	РΒ
30.1614.20	Fastener Mortise Plate	CP
30.1614.21	Fastener Mortise Plate S	CP
30.1615.10	Fastener Hook Plate	РΒ
30.1615.20	Fastener Hook Plate	CP
30.1615.21	Fastener Hook Plate S	СР

CASEMENT V	Indow Fittings	
30.1260.10	Stay, 8", 10", 12"	PB
30.1260.20	Stay, 8", 10", 12"	CP
30.1260.21	Stay, 8", 10", 12"	SCP
30.1264.10	Fastener	
	Mortise Plate	PB
30.1264.20	Fastener	
	Mortise Plate	CP
30.1264.21	Fastener	
	Mortise Plate	SCP
30.1810.55	Stay, Aluminium,	
	10", 12"	SAA
30.1816.55	Fastener	
	Wedge Plate	SAA
30.1850.82	Stay, Iron, 10", 12"	BJP
30.1854.82	Fastener	
	Mortise Plate	BJP
30.1855.82	Fastener Hook Plat	e BJP
30.1860.82	Stay, Iron, 10", 12"	BJP
30.1864.82	Fastener	
	Mortise Plate	BJP
30.1865.82	Fastener Hook Plat	e BJP





CASEMENT V	Indow Fittings	
30.1910.10	Stay, 8, 10, 12"	PB
30.1910.20	Stay, 8, 10, 12"	CP
30.1910.21	Stay, 8, 10, 12"	SCP
30.1930.10	Stay, 10, 12"	PB
30.1934.10	Fastener	
	Mortise Plate	PB
30.1935.10	Fastener Hook Plate	PB
30.1940.10	Inward-Opening Stay	<b>'</b> ,
	10, 12"	PB
30.1940.20	Inward-Opening Stay	',
	10, 12"	CP
30.1940.21	Inward-Opening Stay	',
	10, 12"	SCP
MISCELLANEC	DUS	
30.4000.10	French Window	
	Fastener	PB
30.4000.20	French Window	
	Fastener	СР
30.4800.20	Espagnolette Handle	
	LH or RH, 8mm	СР
30.4810.10	Espagnolette Handle	
	LH or RH, 8mm	PB
30.4830.10	Espagnolette Handle	
	LH or RH, 8mm	PB
30.4860.10	Espagnolette Handle	
	LH or RH, 7mm	PB
30.4860.20	Espagnolette Handle	
	LH or RH, 7mm	CP
30.4860.21	Espagnolette Handle	
	LH or RH, 7mm	SCP

★ For use with Mortise Espagnolette Bolts

FOR FURTHER INFORMATION ON FINISH DETAILS SEE PAGE I

#### SASH WINDOW FASTENERS 30.3010.10 PB Fitch 30.3010.20 Fitch CP 30.3010.21 SCP Fitch 30.3010.41 Fitch SNP 30.3010.53 Fitch **IBMA** 30.3020.10 Reed Knob 70mm PB 30.3020.20 Reed Knob 70mm CP 30.3020.21 Reed Knob 70mm SCP 30.3030.10 Brighton PB 30.3030.20 Brighton CP 30.3030.21 Brighton SCP 30.3040.10 Plain Knob 70mm PB 30.3040.20 Plain Knob 70mm CP 30.3040.21 Plain Knob 70mm SCP 30.3050.10 РΒ Claw 64mm СР 30.3050.20 Claw 64mm 30.3050.53 Claw 64mm IBMA 30.3060.10 PB Cast 67mm 30.3060.20 Cast 67mm CP 30.3080.10 Heavy 76mm PB 30.3080.20 Heavy 76mm CP 30.3080.21 SCP Heavy 76mm 30.3090.80 Zinc Brighton EBP BZP 30.3090.81 Zinc Brighton PB 30.3120.10 Cast 70mm 30.3130.10 Cast Brighton PB 30.3130.20 Cast Brighton CP 30.3130.21 Cast Brighton SCP 30.3140.10 China Knob 75mm PB 30.3170.10 Plain Knob 70mm РΒ 30.3170.20 Plain Knob 70mm СР 30.3170.21 Plain Knob 70mm **SCP**



30.3010.10

30.3050.10

30.3010.20



# 0 30.3355.10 30.3350.10 30.3290.10 (100mm) 30.3290.20 (125mm) 30.3380.11 30.3290.10 30.3298.82 (150mm) 30.3325.10 30.3330.10 30.3320.10 30.3372.00 30.3371.00



30.3235.10 30.3235.21



30.3235.20







30.3214.20



30.3200.10



30.3270.55



30.3230.21



30.3230.10



30.3230.20



30.3233.40



30.3233.41



30.3233.21



30.3233.10



30.3233.20



30.3233.53



30.3220.41



30.3220.21



30.3220.10



30.3220.20



30.3240.10 (75mm)



30.3250.21 (65mm)



(75mm)

## WINDOW **HARDWARE**

Sash Lifts		
30.3200.10	Heavy Cast, 50mm	PB
30.3214.10	Coach Line, 50mm	PB
30.3214.20	Coach Line, 50mm	CP
30.3220.10	Forged, 50mm	PB
30.3220.20	Forged, 50mm	CP
30.3220.21	Forged, 50mm	SCP
30.3220.41	Forged. 50mm	SNP
30.3220.53		IBMA
30.3230.10	Std.Cast, 50mm	PB
30.3230.10	Std.Cast, 50mm	CP
30.3230.21	Std.Cast, 50mm	SCP
30.3233.10	Pressed, 50mm	PB
30.3233.10	Pressed, 50mm	CP
30.3233.21		
30.3233.21	Pressed, 50mm Pressed, 50mm	SCP NP
30.3233.40	Pressed, 50mm	SNP
30.3233.53		IBMA
30.3235.10	Ring, 50mm	PB
30.3235.10		CP
30.3235.21	Ring, 50mm	
30.3233.21	Ring, 50mm Cast, 50, 75mm	SCP PB
30.3240.20	Cast, 50, 75mm	CP
30.3250.10	Extruded, 65, 75mm	
30.3250.10		
30.3250.21	Extruded, 65, 75mm Extruded, 65, 75mm	
30.3230.21		SAA
30.3270.33	Aluminium, 50mm	SAA
Sash Handle	ES	
30.3290.10	100, 125, 150mm	PB
30.3290.20	125, 150mm	CP
30.3290.21	125, 150mm	SCP
30.3298.82	Iron, I 50mm	BJP
Sash Fitting	S	
30.3320.10	Sash Pivot 65mm	PB
30.3325.10	Bartholomews	
	Sash Stop	PB
30.3330.10	Acorn Sash Stop	
	with Chain	PB
30.3330.20	(as above)	CP
30.3330.21	(as above)	SCP
30.3350.10	Screw Pulley, I"	PB
30.3355.10	Single Knot Holder	PB
30.3371.00	Sash Pull DarkWood S	/COL
30.3372.00	Sash Pull LightWood S	/COL
30.3380.11	Sash Pulley, Wheel	ð
	44, 50, 57mm	SAB
30.3380.20	Sash Pulley, Wheel	ð

44mm

CP

FRICTION STA	YS	
30.1960.10	Forto, 286mm	PB
30.1960.20	Forto, 286mm	CP
30.1960.21	Forto, 286mm	SCP
30.1970.10	Brass, 180°	PB
30.1970.85	Steel, 180°	SE
FANLIGHT WI	indow Fittings	
30.2010.10	Catch, 2"	PB
30.2010.20	Catch, 2"	CP
30.2010.21	Catch, 2"	SCP
30.2020.10	Catch with Plate	PB
30.2020.20	Catch with Plate	CP
30.2020.21	Catch with Plate	SCP
30.2025.55	Catch, Aluminium,	
	55mm	SAA
30.2030.10	Quadrant Stay, 6, 8"	PB
30.2030.20	Quadrant Stay, 6, 8"	CP
30.2030.21	Quadrant Stay, 6, 8"	SCP
30.2040.10	Roller Stay, 8"	PB
30.2040.20	Roller Stay, 8"	CP
30.2040.21	Roller Stay, 8"	SCP
30.2050.10	Quadilent Stay,	
	5, 7, 9"	PB
30.2050.20	Quadilent Stay,	
	5, 7, 9"	CP
30.2050.21	Quadilent Stay,	
	5, 7, 9"	SCP
30.2050.82	Quadilent Stay, Iron,	
	5, 7"	BJP
WINDOW O	PENERS	
30.2085.81	Allway, 6"	BZP
30.2095.10	Skylux, 6", 12", 18"	PB
30.2095.20	Skylux, 6", 12"	CP
30.2095.21	Skylux, 6", 12"	SCP
30.2098.10	Deluxe Handle,	
	4, 5, 6, 7, 8' (Feet)	PB
30.2098.20	Deluxe Handle,	



4, 5, 6, 7, 8' (Feet)

CP



32.248.10

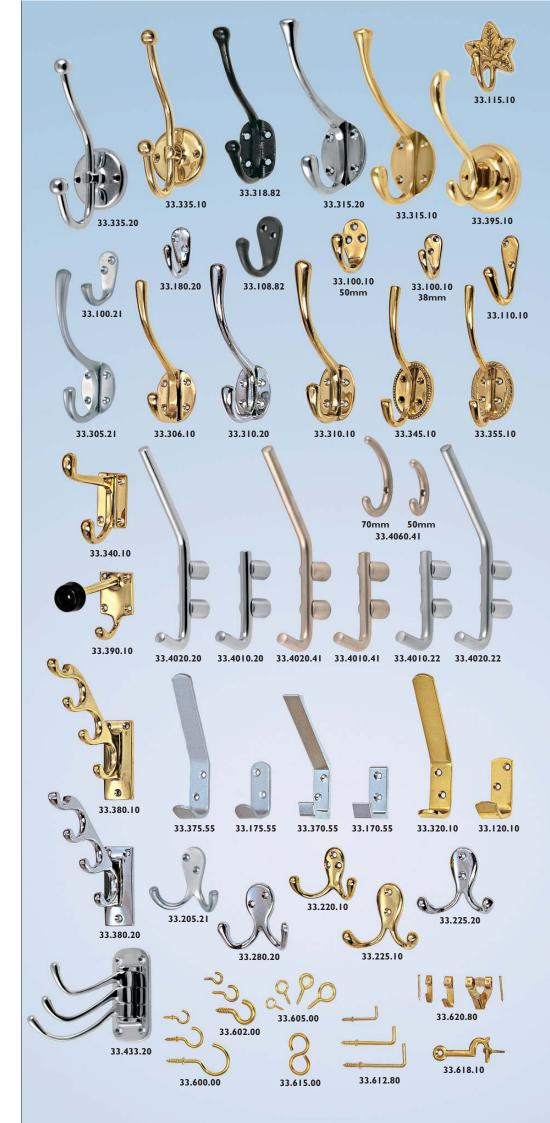
32.288.51 (2.3kg)

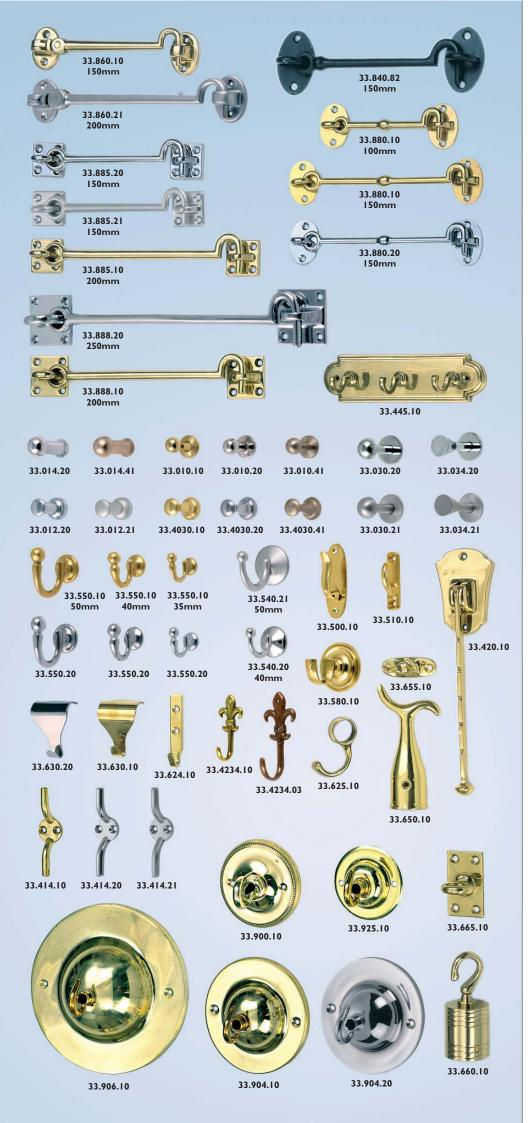
# DOOR STOPS & DOOR HOLDERS

32.060.60	Rubber, 30, 35mm WH
32.060.62	Rubber, 30, 35mm BLACK
32.100.10	35, 45mm PB
32.100.20	35, 45mm CP
32.100.55	Aluminium, 45mm SAA
32.104.10	Square, 45x28mm PB
	Also CP, SCP & SNP
32.105.10	Conical, 25x50mm PB
	Also CP, SCP & SNP
32.107.10	35x25, 45x28mm PB
	Also CP, SCP & SNP
32.108.10	32x35mm PB
	Also CP, SCP & SAA
32.120.10	Oval PB
	Also CP, SCP, SNP & SAA
32.130.10	Raised, Oval PB
32.130.20	Raised, Oval CP
32.130.21	Raised, Oval SCP
32.140.10	85mm, Heavy PB
	Also CP,SCP,SNP & IBMA
32.144.10	115mm, Long PB
32.144.20	115mm, Long CP
32.144.21	115mm, Long SCP
32.148.10	75mm, Light PB
32.148.20	75mm, Light CP
32.148.21	75mm, Light SCP
32.150.10	65, 75mm, Sq Base PB
32.150.20	65, 75mm, Sq Base CP
32.150.21	65, 75mm, Sq Base SCP
32.160.80	Steel, Flexible EBP
32.160.81	Steel, Flexible BZP
32.170.10	65,75mm, Conceal-Fix PB Also CP & SCP
32.180.10	65, 75mm, Brass, C-Fix PB
32.180.55	65,75mm,Alum,C-Fix SAA
32.184.10	115mm, Conceal-Fix PB
32.222.20	Holder, CP
32.222.21	Holder, SCP
32.222.80	Holder, EBP
32.235.10	Holder, 165mm PB
32.240.10	Bayonet Catch PB
32.240.20	Bayonet Catch CP
32.240.21	Bayonet Catch SCP
32.244.10	Double Beak Catch PB
32.248.10	Beak & Ring Catch PB
32.250.10	Magnetic Holder,54mm PB
32.250.20	Magnetic Holder,54mm CP
32.250.21	Magnetic Holder;54mm SCP
32.288.51	Door Porter, 2.3 kg 80mm SSS

## ноокѕ

33.100.10	38, 50mm	PB
33.100.21	44mm	SCP
33.108.82	Iron, 50mm	BJP
33.110.10	50mm	PB
33.115.10	Maple Leaf	PB
33.120.10	Brass, Strip	PB
33.170.55	Alum, Extruded	SAA
33.175.55	Alum, Strip	SAA
33.180.20	Zinc Die-Cast	СР
33.205.21	50mm, Cast	SCP
33.220.10	50mm, Cast	PB
33.225.10	60mm, Forged	PB
	Also CP & SCP	
33.280.20	Zinc Die-Cast	CP
33.305.20	120mm Light Cast	СР
33.305.21	120mm Light Cast	SCP
33.306.10	120mm Medium C	ast PB
33.310.10	145mm Heavy	PB
33.310.20	145mm Heavy	СР
33.315.10	150mm Snub-Top	PB
33.315.20	150mm Snub-Top	СР
33.318.82	I50mm Iron	BJP
33.320.10	Brass, Strip	PB
33.335.10	Ball End	PB
33.335.20	Ball End	СР
33.340.10	Sq Base Heavy	PB
33.345.10	Bead Edge	PB
33.355.10	Rope Edge	PB
33.370.55	Alum, Extruded	SAA
33.375.55	Alum, Strip	SAA
33.380.10	Multiple Hook	PB
	Also in CP & SCP	
33.390.10	Bumper Hook	PB
	Also in CP & SCP	
33.395.10	Princess Hook	PB
33.4010.20	80mm	CP
33.4010.22		1C/CP
33.4010.41	80mm	MNK
33.4020.20	160mm	CP
33.4020.22		1C/CP
33.4020.41	160mm	MNK
33.4060.41	50mm, 70mm	MNK
33.433.10	Folding Hook	PB
33.433.20	Folding Hook	CP
33.433.20	Folding Hook	
MISCELLANEC	NIS HOOKS	
33.600.00		S/COL
33.602.00		S/COL
33.605.00		S/COL
33.612.80	25, 38, 60mm	EBP
33.615.00		S/COL
33.618.10	Side Hooks, 50mm	
33.620.80	Single Hook No I,	
	Double Hook No 3	EBP






F	HOOKS	
22.010.10	C: 111 1 22	DD
33.010.10	Stud Hook, 32mm Also CP & MNK	PB
33.012.20	Stud Hook, 33mm	CP
33.012.21	Stud Hook, 33mm	SCP
33.014.20	Stud Hook, 45mm	CP
33.014.21	Stud Hook, 45mm	SCP
33.030.20	Stud Hook, 42mm	CP
33.030.21	Stud Hook, 42mm	SCP
33.034.20	Stud Hook, 45mm	СР
33.034.21	Stud Hook, 45mm	SCP
33.4030.10	Stud Hook, 32mm Also CP & MNK	РВ
33.414.10	Cleat, 65, 75, 100mm Also CP & SCP	РВ
33.420.10	Hanger Support	PB
33.420.10		СР
-	Hanger Support 55, 75mm AN	
33.4234.03		
33.4234.10	35, 55mm	PB
33.445.10	3 Hooks, 160x42mm 5 Hooks, 230x45mm	PB
TASSEL HOOK		
33.500.10	65mm	РВ
33.510.10	50mm	РВ
33.540.20	40, 50mm, Zinc	СР
33.540.21		SCP
33.550.10	35, 40, 50mm, Brass	РВ
33.550.20	35, 40, 50mm, Brass	СР
33.580.10	Tapestry Hook, 19mm	
33.624.10	Picture Hook, 60mm	PB
33.625.10	Pipe Hook, 19, 25mm	PB
33.630.10	Moulding Rail Hook	РВ
33.630.20	Moulding Rail Hook	СР
33.650.10	Pole Hook 25mm Ø	РВ
33.650.20	Pole Hook 25mm Ø	СР
33.655.10	Pole Hook Holder	PB
33.660.10	Rope Hook 32mm	PB
33.665.10	Eye Plate	PB
CABIN HOOK		
33.840.82	Iron, 150, 200, 300,	
	400, 450mm	ВЈР
33.860.10	Silent, 100, 150, 200mm	
	Also CP & SCP	
33.880.10	50, 75, 100, 150mm	РВ
33.880.20	I50mm	СР
33.885.10	Medium 100, 150, 200mm	PB
33.888.10	Also CP & SCP Strong, 200, 250, 300mm	PB
	Also CP & SCP	FD
CEILING HOO		
33.900.10	75mm	РВ
33.904.10	100mm	PB
	Also CP & SCP	
33.906.10	Also CP & SCP	PB
33.925.10	65mm	РВ
DA	NICO	

## HINGES

# Unwashered Brass Butt Hinges Height x Open Width

35.100.00	50x28, 65x35, 75x41,
	100x60mm S/COL
35.100.10	38x23, 50x28, 65x35,
	75x41, 100x60mm PB
35.100.20	38x23, 50x28, 65x35,
	75x41, 100x60mm CP
35.100.21	38x23, 50x28, 65x35,
	75x41, 100x60mm SCP
35.100.53	50x28, 65x35,
	75x41mm IBMA
35.140.00	75×50, 100×66,
	100x75mm S/COL
35.140.10	75×50, 100×66,
	100×75mm PR
35.140.20	75×50, 100×66,
	100 7F CD
35.140.21	75×50, 100×66,
33.1 10.21	100x75mm SCP
	1002/311111 3C1
PARLIAMENT	Hiniges
35.150.10	4x4", 4x5", 4x6" PB
	4x4", 4x5", 4x6" CP
	4x4", 4x5", 4x6" SCP
33.130.21	121, 123, 120
Projection	Hinges
35.160.00	76x76mm,
	100x100mm S/COL
35.160.10	(as above) PB
35.160.20	(as above) CP
35.160.21	(as above) SCP
33.100.21	(as above) SCI
35.175.10	Ball-Tip Finial Hinge
33.173.10	51x29, 64x35mm PB
	31827, 0483311111 1 1 1
RISING HING	GES
35.190.10	Brass, LH or RH
	100x66mm PB
35.190.55	Aluminium, LH or RH
	100x66mm SAA
	3/01
35.195.00	Stormproof Hinge,
	65mm S/COL
	3/001




## HINGES

## Washered Brass Butt Hinges Height x Open Width

35.210.20	DPBW, 76×51, 102	2x66,
	102x76mm	CP
35.210.21	DPBW, 76x51, 102	x66
	102x76mm	SCP
35.220.10	DPBW, 76x51, 102	2x66,
	102x76, 152x102m	
35.220.20	DSSW, 76x51, 102	x66,
	102×76mm	СР
35.230.10	DPBW Projection, 4	×4".
	4×5", 4×6", 4×8"	
35.230.20	DPBW Projection, 4	
	4×5", 4×6", 4×8"	СР
35.230.21	DPBW Projection, 4	x4",
	4x5", 4x6", 4x8"	SCP
35.248.53	DPBW, 75×50,	
	100x75mm	IBMA
35.258.10	Ball-Bearing Washe	ers
	76x51, 102x76,	-
	102×102mm	PB
35.290.10	Brass Finial Hinge,	
	DPBW, 76x51,	
	102x66, 102x76mr	n PB
35.2950.10	Brass Finial Hinge,	
	Ball-Race, 100x75,	
	100x100, 125x75m	nm PB

DSSW: Double Stainless-Steel Washered
DPBW: Double Phospher-Bronze Washered



35.2950.10

100x100mm

35.290.10


102x76mm



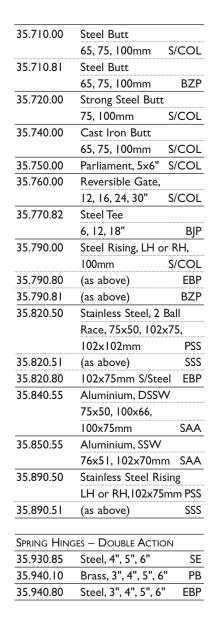
## HINGES

35.300.10	32×48, 38×60,	
	50x76mm	PB
35.310.00	Brass Lift-Off	
	76x41mm, LH or RH S/6	COL
35.315.10	Strap Hinge, 50mm	PB
35.330.10	Counterflap, 25x76,	
	32×102, 38×114mm	PB
35.330.20	Counterflap,	
	32x102mm	СР
35.335.00	Card Table Hinge,	
		COL
35.340.00	Centre Pivot Hinge,	
		COL
35.355.00	Screen Hinge,	
,,,,,,,,,,,,,,,,,,,,,,,,,,,,,,,,,,,,,,,		COL
35.372.10	Snake Hinge, 75mm	PB
35.375.10	Brass 'H' Hinge, 75mr	
35.380.10	Brass Angle Hinge,	
	51x19x22x17mm	
	64x19x22x17mm	
	64x19x25x21mm	
	102x41x46x37mm	PB
35.430.10	Lift-Off Finial Hinge,	10
33.430.10	60mm, LH or RH	PB
35.460.10	Angle Hinge, 40mm	PB
35.460.40		NP
35.482.80	Angle Hinge, 40mm Glass Door Hinge,	INF
33.402.00	Die-Cast, Zinc	EDD
35.501.40	Blum Hinge, 90°	EBP NP
35.511.40	Blum Hinge, 170°	
35.515.40		NP NP
	Cruciform Plate HINGES 72" Long	INF
Brass Piano		PB
35.550.10	20G, I, I <sup>1</sup> / <sub>4</sub> , I <sup>1</sup> / <sub>2</sub> ", Open	
35.550.20	20G, I, I 1/4, I 1/2", Open	
35.555.10	18G, 2", Open	PB
35.555.20	18G, 2", Open	CP
35.570.80	20G, I, I <sup>1</sup> / <sub>4</sub> , I <sup>1</sup> / <sub>2</sub> ", Op	
Coss I In com	Steel Piano Hinge	EBP
	DIE CAST ZINC	
35.6201.80	1 <sup>3</sup> / <sub>4</sub> "x <sup>3</sup> / <sub>8</sub> "	EBP
35.6203.80	3/4"x1/2"	EBP
35.6204.80	2 <sup>3</sup> / <sub>8</sub> "x <sup>1</sup> / <sub>2</sub> "	EBP
35.6208.80		EBP
35.6212.80		EBP
35.6216.80		EBP
35.6218.80	4 <sup>5</sup> / <sub>8</sub> "×1   / <sub>8</sub> "	EBP
35.6220.80	5 <sup>1</sup> / <sub>2</sub> "x   <sup>3</sup> / <sub>8</sub> "	EBP
35.700.20	Steel Flush Hinge	
	50, 60, 75mm	CP
35.700.80	Steel Flush Hinge	
	50, 60, 75mm	EBP


★ also available in Nickel-Plated Finish







FOR FURTHER INFORMATION ON FINISH DETAILS SEE PAGE I



# **BOLTS**

Standard B	Sarrel Bolts	
36.100.10	25mm Wide, 38, 50	), 65,
	75, 100, 150mm	PB
36.100.20	25mm Wide, 50, 65	5, 75,
	100, 150mm	
36.105.10	25mm Wide, Neck	
	75, 100, 150mm	
36.105.20	25mm Wide, Neck	
	75, 100, 150mm	
36.140.10	30mm Wide,	<u> </u>
50.1 10.10	150, 200, 300mm	PB
36.140.20	30mm Wide,(as above	
36.145.10	30mm Wide, Neck	
30.173.10	150mm	ea, PB
36.145.20		
36.143.20	30mm Wide, Neck	
24 150 10	150mm	CP
36.150.10	38mm Wide,	
	150, 200, 300mm	
36.150.21	150, 200mm	SCP
36.180.10	30mm Wide, Shape	
	75, 100, 150mm	
36.185.10	75, 100, 150mm, N	kd PB
SUPERIOR BA	rrel Bolt	
36.200.10	28mm Wide,	
	75, 100, 150mm	PB
36.200.20	28mm Wide,	
	75, 100, 150mm	CP
36.200.21	28mm Wide,	
	75, 100, 150mm	SCP
36.205.10	28mm Wide, Neck	ed,
	100, 150mm	PB
36.205.20	28mm Wide, Neck	ed,
	100, 150mm	СР
36.205.21	28mm Wide, Neck	ed,
	100, 150mm	SCP
36.220.10	32mm Wide, 200,	
00.2200	300, 450, 600mm	PB
36.220.20	(as above)	CP
36.220.21	(as above)	SCP
36.240.10	35mm Wide,	301
30.270.10	150, 200, 250mm	PB
34 340 30		FΒ
36.240.20	35mm Wide,	CD
26 240 21	150, 200, 250mm	CP
36.240.21	35mm Wide,	
	150, 200, 250mm	SCP



# 36.955.80 36.900.10 36.280.10 36.280.21 36.290.10 36.950.10 36.275.10 36.280.10 36.300.10 36.920.20 36.300.20 36.920.10 36.400.10 36.420.80 36.785.10 36.710.00 36.780.10 36.740.10 36.370.10 36.750.10 36.775.10 36.360.10 36.750.20


# BOLTS & DOOR-CHAINS

36.275.10	16x75mm	PB
36.280.10	41mm Wide,	
	150, 200, 305mm	
36.280.20	(as above)	СР
36.280.21	(as above)	SCP
36.290.10	38mm Wide,	
	150, 200, 300mm	PB
36.300.10	35mm Wide, 75mm	PB
36.300.20	35mm Wide, 75mm	СР
36.300.21	35mm Wide, 75mm	SCP
36.325.10	70mm	PB
36.325.20	70mm	СР
36.325.21	70mm	SCP
36.360.10	Rack Bolt with Relea	ase
	Backset 40mm	PB
36.360.20	(as above)	СР
36.370.10	Rack Bolt with Relea	ase
	Backset 60mm	PB
INDICATING E	BOLTS WITH RELEASE	
36.400.10	Indicating Bolt, Brass	PB
36.400.20	Indicating Bolt, Brass	CP
36.400.21	Indicating Bolt, Brass	SCP
36.420.21	Indicating Bolt, Zinc	SCP
36.420.80	Indicating Bolt, Zinc	EBP
30.720.00	indicating boit, Zinc	LDI
KEED PLATES		
KEEP PLATES 36 700 00	Flat 8 10 12mm S/	COL
36.700.00		COL
36.700.00 36.710.00	Angle, 8mm S/	COL
36.700.00 36.710.00 36.740.10	Angle, 8mm S/28x44x10mm	COL PB
36.700.00 36.710.00 36.740.10 36.750.10	Angle, 8mm S/ 28x44x10mm Angle, 8, 10, 12mm	COL PB PB
36.700.00 36.710.00 36.740.10 36.750.10 36.750.20	Angle, 8mm S/ 28x44x10mm Angle, 8, 10, 12mm Angle, 8, 10, 12mm	PB PB CP
36.700.00 36.710.00 36.740.10 36.750.10 36.750.20 36.750.21	Angle, 8mm S/ 28x44x10mm Angle, 8, 10, 12mm Angle, 8, 10, 12mm Angle, 8, 10, 12mm	PB PB CP SCP
36.700.00 36.710.00 36.740.10 36.750.10 36.750.20 36.750.21 EASY CLEAN &	Angle, 8mm S/ 28x44x10mm Angle, 8, 10, 12mm Angle, 8, 10, 12mm Angle, 8, 10, 12mm & Dust Excluding Soc	PB PB CP SCP
36.700.00 36.710.00 36.740.10 36.750.10 36.750.20 36.750.21 EASY CLEAN & 36.775.10	Angle, 8mm S/ 28x44x10mm Angle, 8, 10, 12mm Angle, 8, 10, 12mm Angle, 8, 10, 12mm & DUST EXCLUDING SOC Easy Clean 12mm	PB PB CP SCP CKETS PB
36.700.00 36.710.00 36.740.10 36.750.10 36.750.20 36.750.21 EASY CLEAN 8 36.775.10 36.775.20	Angle, 8mm S/ 28x44x10mm Angle, 8, 10, 12mm Angle, 8, 10, 12mm Angle, 8, 10, 12mm & DUST EXCLUDING SOC Easy Clean 12mm Easy Clean 12mm	PB PB CP SCP CKETS PB CP
36.700.00 36.710.00 36.740.10 36.750.10 36.750.21 EASY CLEAN 8 36.775.10 36.775.20 36.775.21	Angle, 8mm S/ 28x44x10mm Angle, 8, 10, 12mm Angle, 8, 10, 12mm Angle, 8, 10, 12mm  Compared to the second s	PB PB SCP SCP CKETS PB CP SCP
36.700.00 36.710.00 36.740.10 36.750.10 36.750.20 36.750.21 EASY CLEAN & 36.775.10 36.775.20 36.775.21 36.780.10	Angle, 8mm S/28x44x10mm Angle, 8, 10, 12mm Angle, 8, 10, 12mm Angle, 8, 10, 12mm  & DUST EXCLUDING SOC Easy Clean 12mm Easy Clean 12mm Dust Excluding 12mm	PB PB CP SCP PB CP SCP PB
36.700.00 36.710.00 36.740.10 36.750.10 36.750.20 36.750.21 EASY CLEAN 8 36.775.10 36.775.20 36.775.21 36.780.10 36.780.21	Angle, 8mm S/ 28x44x10mm  Angle, 8, 10, 12mm  Angle, 8, 10, 12mm  Angle, 8, 10, 12mm  & DUST EXCLUDING SOCE Easy Clean 12mm Easy Clean 12mm Easy Clean 12mm Dust Excluding 12mm Dust Excluding 12mm	PB PB CP SCP CKETS PB CP SCP SCP SCP
36.700.00 36.710.00 36.740.10 36.750.10 36.750.21 EASY CLEAN 8 36.775.10 36.775.20 36.775.21 36.780.10 36.780.21 36.785.10	Angle, 8mm S/ 28x44x10mm  Angle, 8, 10, 12mm  Angle, 8, 10, 12mm  Angle, 8, 10, 12mm  Dust Excluding 12mm	PB PB CP SCP CKETS PB CP SCP PB SCP PB
36.700.00 36.710.00 36.740.10 36.750.10 36.750.20 36.750.21 EASY CLEAN & 36.775.10 36.775.20 36.775.21 36.780.10 36.785.21 36.785.21	Angle, 8mm S/ 28x44x10mm  Angle, 8, 10, 12mm  Angle, 8, 10, 12mm  Angle, 8, 10, 12mm  Dust Excluding 12mm	PB PB CP SCP CKETS PB CP SCP SCP SCP
36.700.00 36.710.00 36.740.10 36.750.10 36.750.20 36.750.21 EASY CLEAN 8 36.775.10 36.775.20 36.775.21 36.780.10 36.780.21 36.785.21 DOOR CHAIN	Angle, 8mm S/ 28x44x10mm  Angle, 8, 10, 12mm  Angle, 8, 10, 12mm  Angle, 8, 10, 12mm  Dust Excluding 12mm	PB PB CP CKETS PB CP SCP PB SCP PB SCP PB SCP
36.700.00 36.710.00 36.740.10 36.750.10 36.750.21 EASY CLEAN & 36.775.10 36.775.20 36.775.21 36.780.10 36.780.21 DOOR CHAIN 36.900.10	Angle, 8mm S/ 28x44x10mm  Angle, 8, 10, 12mm  Angle, 8, 10, 12mm  Angle, 8, 10, 12mm  Dust Excluding 12mm	PB PB CP SCP CKETS PB SCP PB SCP PB SCP PB PB
36.700.00 36.710.00 36.740.10 36.750.10 36.750.21 EASY CLEAN 8 36.775.10 36.775.20 36.775.21 36.780.10 36.780.21 DOOR CHAIN 36.900.10 36.900.21	Angle, 8mm S/ 28x44x10mm Angle, 8, 10, 12mm Angle, 8, 10, 12mm Angle, 8, 10, 12mm Angle, 8, 10, 12mm Compared to the second seco	PB PB CP SCP CP SCP PB SCP PB SCP PB SCP PB SCP
36.700.00 36.710.00 36.710.00 36.740.10 36.750.20 36.750.21 EASY CLEAN 8 36.775.20 36.775.21 36.780.10 36.780.21 DOOR CHAIN 36.900.10 36.900.21 36.920.10	Angle, 8mm S/ 28x44x10mm Angle, 8, 10, 12mm Angle, 8, 10, 12mm Angle, 8, 10, 12mm  Dust Excluding 12mm	PB PB CP SCP SCP SCP PB SCP PB SCP PB SCP PB SCP
36.700.00 36.710.00 36.740.10 36.750.10 36.750.21 EASY CLEAN & 36.775.10 36.775.20 36.775.21 36.780.10 36.780.21 DOOR CHAIN 36.900.10 36.920.10 36.920.20	Angle, 8mm S/ 28x44x10mm Angle, 8, 10, 12mm Angle, 8, 10, 12mm Angle, 8, 10, 12mm Common Social Structure So	PB CP SCP SCP PB SCP
36.700.00 36.710.00 36.710.00 36.750.10 36.750.21 EASY CLEAN & 36.775.10 36.775.20 36.775.21 36.780.10 36.785.10 36.785.21 DOOR CHAIN 36.900.10 36.900.21 36.920.20 36.950.10	Angle, 8mm S/ 28x44x10mm  Angle, 8, 10, 12mm  Angle, 8, 10, 12mm  Angle, 8, 10, 12mm  Angle, 8, 10, 12mm  Compared to the service of the serv	PB SCP PB SCP PB SCP PB SCP PB PB SCP PB PB
36.700.00 36.710.00 36.710.00 36.750.10 36.750.21 EASY CLEAN 8 36.775.10 36.775.20 36.775.21 36.780.10 36.780.21 DOOR CHAIN 36.900.10 36.900.21 36.920.20 36.950.10 36.950.20	Angle, 8mm S/ 28x44x10mm Angle, 8, 10, 12mm Angle, 8, 10, 12mm Angle, 8, 10, 12mm  Angle, 8, 10, 12mm  Dust Excluding 12mm  Als  100mm  100mm  144x150mm  44x150mm	PB PB CP SCP PB SCP PB SCP PB SCP PB CP PB CP PB CP
36.700.00 36.710.00 36.710.00 36.750.10 36.750.21 EASY CLEAN 8 36.775.10 36.775.20 36.775.21 36.780.10 36.780.21 DOOR CHAIN 36.900.21 36.900.21 36.920.20 36.950.20 36.950.21	Angle, 8mm S/ 28x44x10mm Angle, 8, 10, 12mm Angle, 8, 10, 12mm Angle, 8, 10, 12mm  Dust Excluding 12mm Easy Clean 12mm Easy Clean 12mm Dust Excluding 12mm Angle, 8, 10, 12mm Easy Clean 12mm Easy Clean 12mm Easy Clean 12mm Dust Excluding 12mm Dust Excluding 12mm Dust Excluding 12mm Auss  100mm 100mm 44x150mm 44x150mm 44x150mm	PB CP SCP PB SCP PB SCP PB SCP PB CP SCP PB SCP PB SCP PB SCP PB SCP
36.700.00 36.710.00 36.710.00 36.750.10 36.750.20 36.750.21 EASY CLEAN & 36.775.10 36.775.20 36.775.21 36.780.10 36.780.21 DOOR CHAIN 36.900.10 36.920.20 36.950.21 36.950.21 36.955.21	Angle, 8mm S/ 28x44x10mm Angle, 8, 10, 12mm Angle, 8, 10, 12mm Angle, 8, 10, 12mm  Angle, 8, 10, 12mm  Angle, 8, 10, 12mm  Compared to the service of the se	PB CP SCP PB SCP
36.700.00 36.710.00 36.710.00 36.750.10 36.750.21 EASY CLEAN 8 36.775.10 36.775.20 36.775.21 36.780.10 36.780.21 DOOR CHAIN 36.900.21 36.900.21 36.920.20 36.950.20 36.950.21	Angle, 8mm S/ 28x44x10mm Angle, 8, 10, 12mm Angle, 8, 10, 12mm Angle, 8, 10, 12mm  Dust Excluding 12mm Easy Clean 12mm Easy Clean 12mm Dust Excluding 12mm Angle, 8, 10, 12mm Easy Clean 12mm Easy Clean 12mm Easy Clean 12mm Dust Excluding 12mm Dust Excluding 12mm Dust Excluding 12mm Auss  100mm 100mm 44x150mm 44x150mm 44x150mm	PB CP SCP PB SCP PB SCP PB SCP PB CP SCP PB SCP PB SCP PB SCP PB SCP

## **BOLTS**

Half-Round Section Open Bolts

36.382.10	200, 300mm PB	
36.388.10	200, 300,	
	450, 600mm	
Flush Bolts	3/ <sub>4</sub> " WIDE	
36.500.10	6", 8", 10", 12",	
	18", 24", 30", 36"	PB
36.500.20	(as above)	CP
36.500.21	(as above)	SCP
36.500.53	(as above)	BMA
Flush Bolts	I" WIDE	
36.510.10	6", 8", 10", 12"	PB
36.510.20	(as above)	CP
36.510.21	(as above)	SCP
30.310.21	(as above)	301
Flush Bolts	3/4" WIDE, LONG SHO	
36.530.10	8", 10", 12"	PB
36.530.20	8"	CP
36.530.21	8"	SCP
	111) 47	
FLUSH BOLTS	I"WIDE WITH KNOB SI	
36.540.10	6", 9"	PB
36.540.20	6", 9"	CP
36.540.21	6", 9"	SCP
Flush Bolts v	WITH THUMB SLIDE, FOR	GED.
36.550.10	$3x^{1/2}$ ", $4x^{5/8}$ ", $6x^{3/4}$ "	
36.550.20	(as above)	СР
36.550.21	(as above)	SCP
36.560.10	With Thumb Slide, Ca	ast
	$3x^{1/2}$ ", $4x^{5/8}$ "	PB
Iron Door	Вогтз	
36.8000.82	Tower Bolt,	
	150, 200mm	BJP
36.8030.82	Monkey Tail 450mm	BJP
36.8110.82	38x100, 150mm	BJP
36.8130.82	150, 200mm	ВЈР
36.8152.82	100, 150mm Necked	і ВЈР
36.8240.82	200, 250mm	ВЈР





## ESPAGNOLETTE BOLTS

36.630.10	16mm Half-Round Shoots	
	96" Long	PB
36.630.20	(as above)	СР
36.630.21	(as above)	SCP
36.634.10	Locking Block	PB
36.634.20	Locking Block	CP
36.634.21	Locking Block	SCP
36.650.10	14x8mm Shoots	
	84", 96" Long	PB
36.650.20	(as above)	СР
36.650.21	(as above)	SCP
36.660.10	13x6mm Shoots	
	84", 96" Long	PB
36.660.20	(as above)	CP
36.660.21	(as above)	SCP
36.662.10	as 36.660.10, but with	
	lever handle	PB
36.670.10	14x8mm Shoots, LH o	r RH
	84", 96" Long, Locking	<sub>g</sub> PB
36.670.20	(as above)	СР
36.670.21	(as above)	SCP
36.672.10	as 36.670.10, Non-Lo	cking
	LH or RH	PB
36.690.10	10mm Sq Shoots	
	96" Long	
	Princess Suite	PB

★ Outside Handles are available to allow operation from both sides. Please ask for details


LONGER LENGTHS ARE AVAILABLE, PLEASE ASK FOR DETAILS

**DANICO**020 7483 4477

## **VENTS**


VENTILATOR	GRILLES	
39.100 .10	Oval Hole,	
	6x3", 6x6", 9x1 <sup>1</sup> / <sub>2</sub> ", 9x	3",
	9x6", 12x3",12x12"	PB
39.100 .20	(as above)	СР
39.100 .51	(as above)	SSS
39.200 .10	Hit & Miss, 6x3",6x6	5",
	9x3", 9x6", 9x9", 12x	
	12x6", 12x9", 12x12"	PB
39.200 .20	(as above)	CP
39.200 .51	(as above)	SSS
39.300 .10	Louvre, 6x3", 6x6",	
	9x3", 9x6", 9x9", 12x	3",
	12x6", 12x9", 12x12"	,
	25 <sup>1</sup> / <sub>2</sub> x2"	PB
39.300 .20	(as above)	CP
39.300 .51	(as above)	SSS
39.400 .10	Square Hole,	
	6x3", 6x6", 9x3",	
	9x6", 9x9", 12x3",	
	12x6", 12x9", 12x12"	PB
39.400 .20	(as above)	CP
39.400 .51	(as above)	SSS
39.500 .10	Circular, 3", 4", 5"	PB
39.500 .20	Circular, 3", 4", 5"	CP
39.500 .21	Circular, 3", 4", 5"	SCP
39.500 .51	Circular, 3", 4", 5"	SSS
39.600 .00	Alum, 165x90,	
241×90, 241×165,		
	241×241, 305×152,	
	305x305mm S/0	COL

Special sizes can be made to order











39.200.10

















39.400.10



39.400.10



39.100.10



For matching escutcheons see pages 78 & 79

ROUND ROSI	E LEVER HANDLES	
40.430.16	Ceramic Lever	
	Rose 55mm	PB/WH
40.740.10	15mm diameter	
	Rose 50mm	
40.740.20	15mm diameter	
	Rose 50mm	CP
40.740.21	15mm diameter	
	Rose 50mm	SCP
40.740.53	15mm diameter	
	Rose 50mm	IBMA
40.750.10	20mm diameter	
	Rose 52mm	PB
40.750.20	20mm diameter	
	Rose 52mm	CP
40.750.21	20mm diameter	
	Rose 52mm	SCP
40.750.55	19mm diameter	
	Rose 52mm	SAA
40.755.10	17mm diameter	
	Rose 52mm	PB
40.755.20	17mm diameter	
	Rose 52mm	CP
40.755.21	17mm diameter	
	Rose 52mm	SCP
40.798.20	17mm diameter	
	Rose 52mm	CP
40.798.21	17mm diameter	
	Rose 52mm	SCP
































For matching Turn & Release see page 80 & 81

Round Ros	e Lever Handles	
40.790.10	Rose 50mm	PB
40.790.20	Rose 50mm	CP
40.790.21	Rose 50mm	SCP
40.792.20	Rose 50mm	СР
40.792.21	Rose 50mm	SCP
40.795.10	Rose 50mm	PB
40.795.20	Rose 50mm	CP
40.795.21	Rose 50mm	SCP
40.800.10	17mm diameter	
	Rose 50mm	PB
40.800.20	17mm diameter	
	Rose 50mm	CP
40.800.21	17mm diameter	
	Rose 50mm	SCP
40.800.28	17mm diameter	
	Rose 50mm	PB/CP
40.814.10	17mm diameter	
	Rose 50mm	PB
40.814.20	17mm diameter	
	Rose 50mm	CP
40.814.21	17mm diameter	



Rose 50mm

40.792.20

SCP

For matching escutcheons see pages 78 & 79


Stainless Steel Lever Handles		
40.7128.51	Rose 52mm	SSS
40.7129.51	Rose 52mm	SSS
40.7130.51	Rose 52mm	SSS
40.7131.51	Rose 52mm	SSS
40.7132.51	Rose 52mm	SSS
	with Brown Lea	ther Grip
40.7133.52	Rose 52mm	SS/PS
40.7134.52	Rose 52mm	SS/PS
40.7137.52	Rose 52mm	SS/PS
40.7163.51	Rose 52mm	SSS
40.7164.51	Rose 52mm	SSS
40.7164.52	Rose 52mm	SS/PS
40.7165.52	Rose 52mm	SS/PS
40.7169.51	Rose 52mm	SSS
40.7172.51	Rose 52mm	SSS
40.7176.51	Rose 52mm	SSS

\* Not Illustrated


















For matching Turn & Release see page 80

Round Rose Lever Handles		
40.7225.10	Rose 50mm	PB
40.7225.20	Rose 50mm	CP
40.7225.41	Rose 50mm	MNK
40.7226.10	Rose 50mm	РВ
40.7226.20	Rose 50mm	CP
40.7226.41	Rose 50mm	MNK
40.7227.10	Rose 50mm	PB
40.7227.20	Rose 50mm	CP
40.7227.41	Rose 50mm	MNK
40.7228.10	Rose 50mm	PB
40.7228.20	Rose 50mm	CP
40.7228.41	Rose 50mm	MNK
40.7229.10	Rose 50mm	PB
40.7229.20	Rose 50mm	CP
40.7229.41	Rose 50mm	MNK



Round Rose	LEVER HANDLES	
40.817.20	15mm diameter	
	Rose 45mm	CP
40.817.21	15mm diameter	
	Rose 45mm	SCP
40.818.20	15mm diameter	
	Rose 45mm	CP
40.818.21	15mm diameter	
	Rose 45mm	SCP
40.8417.10	Rose 52mm	PB
40.8417.20	Rose 52mm	CP
40.8423.10	Rose 55mm	PB
40.8423.43	Rose 55mm	MN/CP
40.8426.10	Rose 52mm	PB
40.8426.20	Rose 50mm	СР
40.8427.12	Rose 65mm	PB/BK
40.8427.16	Rose 65mm	PB/WH
40.8439.10	Rose 50mm	PB
40.8439.41	Rose 55mm	MNK


























For matching Turn & Release see page 80

Round Rose Lever Handles		
40.8416.41	Rose 55mm	MNK
40.8444.24	Rose 55mm	CP/SS
40.8444.28	Rose 52mm	PB/CP
40.8445.21	Rose 52mm	SCP
40.8445.31	Rose 52mm	PB/SB
40.8445.43	Rose 52mm	MN/CP
40.8462.24	Rose 52mm	CP/SS
40.8462.31	Rose 52mm	PB/SB
40.8462.36	Rose 52mm	PB/SS
40.8463.24	Rose 52mm	CP/SS
40.8463.28	Rose 52mm	PB/CP
40.8466.21	Rose 55mm	SCP
40.8467.10	Rose 55mm	PB
40.8467.20	Rose 55mm	СР
40.8467.21	Rose 55mm	SCP
40.8470.21	Rose 52mm	SCP

All Lever Handles are supplied in pairs.

Spindle and fixing screws included.

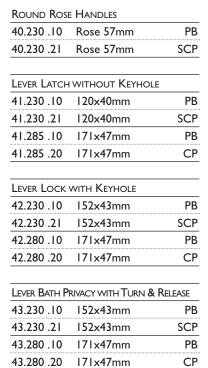
For Mortise Latches, Locks and Bathroom Locks see pages 92-96

ROUND	Rose	HANDLES
-------	------	---------

TOOTID TOO	L I II (I I I I I I I I I I I I I I I I			
40.100 .10	Rose 57mm	PB		
LEVER LATCH	WITHOUT KEYF	HOLE		
41.100.10	102x41mm	PB		
41.100 .20	102.411	СР		
41.100 .21	102x41mm	SCP		
41.105 .10	I52x41mm	PB		
41.105 .20	I52x41mm	CP		
41.105 .21	I52x41mm	SCP		
41.105 .82	152×43mm	ВЈР		
41.180 .82	152x38mm	ВЈР		
LEVER LOCK WITH KEYHOLE				
42.100 .10	152x41mm	PB		
42.100 .20	I52x41mm	CP		
42.100 .21	152x41mm	SCP		
42.100 .82	152x43mm	ВЈР		
42.180 .82	152x38mm	ВЈР		
LEVER BATH F	RIVACY WITHTUR	n & Release		
43.100 .10		PB		
43.100 .20	I52x41mm	CP		
43.100 .21	I52x41mm	SCP		
43.180 .82	152x38mm	ВЈР		



All Bathroom Lever Handles have Turn inside and Release outside.





All Lever Handles are supplied in pairs.
Spindle and fixing screws included.
For Mortise Latches, Locks and Bathroom Locks see pages 92-96

ROUND ROSE HANDLES				
40.200 .10	Rose 57mm	PB		
40.200 .20	Rose 57mm	СР		
LEVER LATCH WITHOUT KEYHOLE				
41.200 .10	I02x41mm	PB		
41.200 .20	I02x41mm	СР		
41.205 .10	I52x41mm	PB		
41.205 .20	I52x41mm	CP		
41.990 .55	104x40mm, Alum	SAA		
LEVER LOCK WITH KEYHOLE				
42.200 .10	I52x41mm	PB		
42.200 .20	I52x41mm	CP		
42.201 .10	152x41mm, Euro Cylinder			
	48mm C-T-C	PB		
42.201 .20	(as above)	CP		
42.202 .10	152x41mm, Oval Cylinder			
	57mm C-T-C	PB		
42.202 .20	(as above)	CP		
42.990 .55	155x40mm, Alum	SAA		
LEVER BATH PRIVACY WITH TURN & RELEASE				
43.200 .10	I52x41mm	PB		

C-T-C: Centre to Centre

152x41mm

155x40mm, Alum

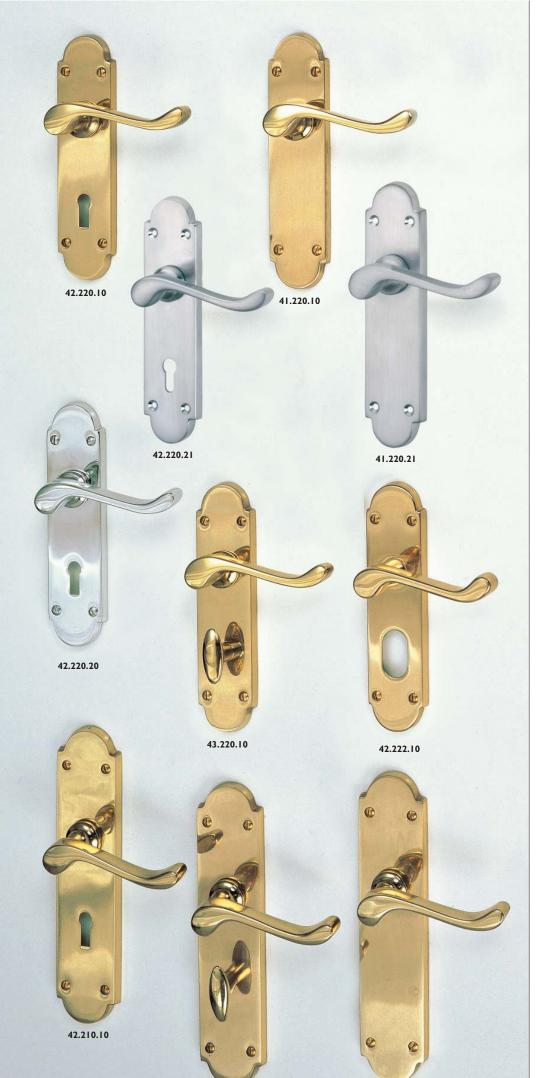
CP

 $\mathsf{SAA}$ 

43.200 .20

43.990 .55





43.210.10

41.210.10

# LEVER HANDLES

All Bathroom Lever Handles have Turn inside and Release outside.

LEVER LATCH WITHOUT KEYHOLE				
11.210 .10	203x51mm	PB		
11.220 .10	170x41mm	PB		
11.220 .20	170x41mm	CP		
11.220 .21	170x41mm	SCP		
	<u> </u>			
LEVER LOCK WITH KEYHOLE				
12.210 .10	203×51mm	PB		
12.220 .10	170x41mm	PB		
12.220 .20	170x41mm	CP		
12.220 .21	170x41mm	SCP		
12.221 .10	170x41mm, Euro Cylinder			
	48mm C-T-C	PB		
12.222 .10	170x41mm, O	val Cylinder		
	57mm C-T-C	PB		
LEVER BATH PRIVACY WITH TURN & RELEASE				
43.210 .10	203×51mm	PB		
13.220 .10	170x41mm	PB		
43.220 .20	170x41mm	CP		
13.220 .21	170×41mm	SCP		

All Lever Handles are supplied in pairs.

Spindle and fixing screws included.

For Mortise Latches, Locks and Bathroom Locks see pages 92-96

Round Rose	<b>H</b> ANDLES
------------	-----------------

40.300 .10	Rose 57mm	PB	
LEVER LATCH	WITHOUT KEY	'HOLE	
41.300 .10	114x51mm	PB	
41.305 .10	152x51mm	PB	
41.320 .10	167x47mm	PB	
LEVER LOCK	with <b>K</b> eyhole		
42.300 .10	152x51mm	PB	
42.320 .10	167x47mm	PB	
LEVER BATH PRIVACY WITH TURN & RELEASE			
43.300 .10	152x51mm	PB	
43.320 .10	167x47mm	PB	





All Bathroom Lever Handles have Turn inside and Release outside.

LEVER LATCH	WITHOUT KEYHOI	_E
41.350 .10	114x51mm	PB
41.355 .10	152x51mm	PB
41.360 .10	167x47mm	PB
41.380 .10	109x45mm	PB
LEVER LOCK	with <b>K</b> eyhole	
42.350 .10	152x51mm	PB
42.360 .10	167x47mm	PB
42.380 .10	152x45mm	PB
LEVER BATH P	RIVACY WITH TURN 8	RELEASE
43.350 .10	152x51mm	PB
43 360 10	167×47mm	PR

152x45mm


РΒ

43.380 .10

All Lever Handles are supplied in pairs. Spindle and fixing screws included. For Mortise Latches, Locks and Bathroom Locks see pages 92-96

ROLIND ROS	E LEVER HANDLES	
40.260 .10	Rose 55mm	PB
40.260 .20	Rose 55mm	CP
40.260 .21	Rose 55mm	SCP
40.490 .10	Rose 57mm	PB
40.470 .10	Rose 3/mm	
LEVER LATCH	WITHOUT KEYHOLE	
41.260 .10	100x40mm	PB
41.260 .20	100x40mm	СР
41.260 .21	100x40mm	SCP
41.265 .10	150x40mm	PB
41.265 .20	150x40mm	СР
41.265 .21	150x40mm	SCP
41.490 .10	117x41mm	PB
41.495 .10	171x43mm	PB
41.496 .10	298×57mm	РВ
LEVER LOCK	with <b>K</b> eyhole	
42.260 .10	150x40mm	PB
42.260 .20	150x40mm	СР
42.260 .21	150x40mm	SCP
42.490 .10	171x43mm	PB
42.495 .10	298x57mm	PB
LEVER BATH P	RIVACY WITH TURN & R	FI FASE
43.260 .10	150x40mm	PB
43.260 .20	150x40mm	CP
43.260 .21	150x40mm	SCP
43.490 .10	171x43mm	PB
43.495 .10	298x57mm	PB

<sup>\*</sup> Not Illustrated





#### ARTDECO RANGE

LEVER LATCH	I WITHOUT <b>K</b> EYHO	LE
41.425 .10	63x43mm	PB
41.425 .20	63x43mm	CP
41.425 .21	63x43mm	SCP
41.427 .10	155×50mm	PB
41.427 .20	155×50mm	СР
41.427 .21	155x50mm	SCP
41.428 .10	205x50mm	PB
41.428 .20	205x50mm	СВ
41.428 .21	205x50mm	SCP
LEVER LOCK	with <b>K</b> eyhole	
42.425 .10	155x50mm	PB
42.425 .20	155x50mm	СР
42.425 .21	155x50mm	SCP
42.428 .10	205x50mm	PB
42.428 .20	205x50mm	СР
42.428 .21	205x50mm	SCP
LEVER BATH P	RIVACY WITH TURN &	& RELEASE
43.425 .10	155x50mm	PB
43.425 .20	155x50mm	CP
43.425 .21	155x50mm	SCP
43.428 .10	205x50mm	PB
43.428 .20	205×50mm	СР
43.428 .21	205x50mm	SCP

<sup>\*</sup> Not Illustrated

All Lever Handles are supplied in pairs.

Spindle and fixing screws included.


For Mortise Latches, Locks and Bathroom Locks see pages 92-96

#### LEVER LATCH WITHOUT KEYHOLE

PB
РВ
РВ
РВ

LEVER LOCK WITH KEYHOLE			
42.510 .10	171×47mm	PB	
42.520 .10	248×47mm	PB	
42.540 .10	152×51mm	PB	

LEVER BATH P	RIVACY WITH TUR	n & Release
43.510 .10	171x47mm	PB
43.520 .10	248x47mm	PB
43.540 .10	152x51mm	PB





PRINCESS SUITE

	ROUND ROSE	Lever Handles	
	40.900 .10	Rose 57mm	РВ
	LEVER LATCH	WITHOUT KEYHOLE	
	41.900 .10	II5x48mm	РВ
	41.905 .10	175x48mm	РВ
	41.920 .10	298x57mm	РВ
	LEVER LOCK V	with <b>K</b> eyhole	
	42.900 .10	175x48mm	РВ
<	42.901 .10	175x48mm, Euro Cylin	der
		48mm C-T-C	РВ
ķ	42.902 .10	175x48mm, Oval Cylin	der
		57mm C-T-C	РВ
	42.904 .10	175x48mm with	
		Escutcheon Cover	РВ
	42.924 .10	298x57mm with	
		Escutcheon Cover	РВ
		·	
	LEVER BATH PR	RIVACY WITH TURN & RELEA	SE
	43.900 .10	175x48mm	РВ

\* Not Illustrated

43.920 .10

C-T-C: Centre to Centre

298x57mm

РΒ

# JADO LEVER HANDLES

A small selection from the extensive range of high quality Door Hardware, made by **JADO** of Germany.

Lever Handles and Roses are sold separately to allow for a multitude of combinations.

Please ask for further details.





40.8398.22 44.8981.22



40.8380.21

44.8961.21











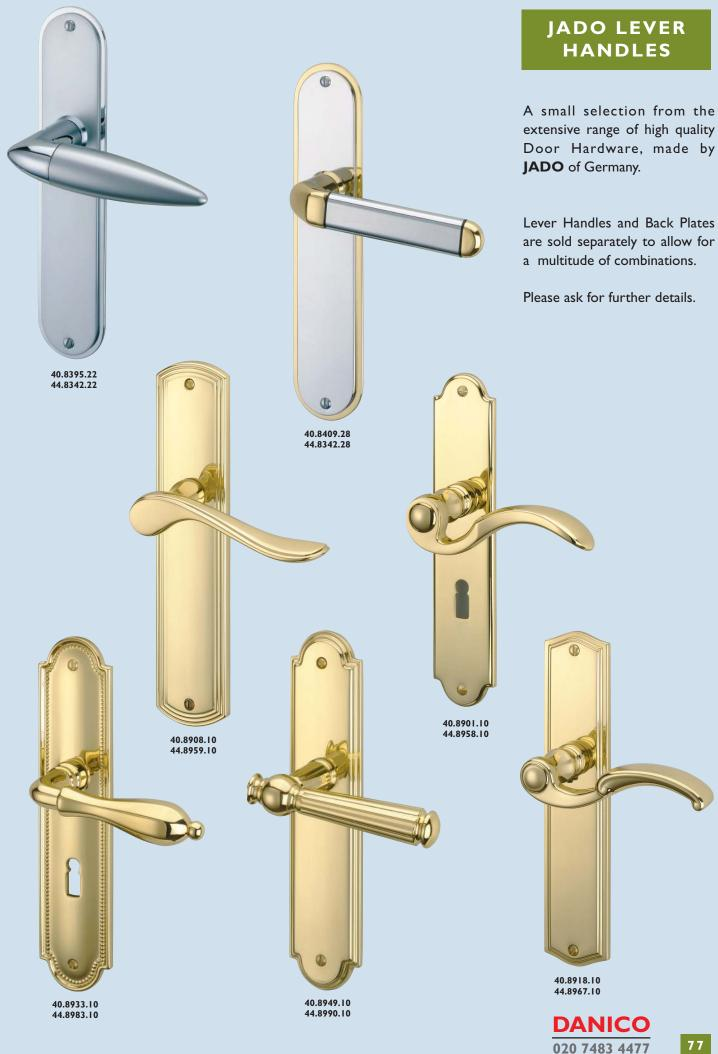












#### **ESCUTCHEONS**

### For Cabinet Escutcheons see page 28

see page 2	28	
44.133.10	45mm	PB
44.140.10	44mm, Forged	PB
44.140.20	44mm, Forged	СР
44.150.10	55mm, Forged	PB
	Also in CP & SCP	
44.180.10	65mm, Cast	PB
44.240.10	32mm (2mm thick)	PB
11.210.10	Also in CP,SCP,SNP & IBN	
44.280.10	42mm, Forged	PB
44.295.03		TIN
44.300.60	Ceramic, 60mm WH	
44.300.62	Ceramic, 60mm BLA	
44.300.69	Ceramic, 60mm WH/	
44.310.15	Cut Crystal,	00
11.310.13		s/CL
44.365.10	32mm	PB
77.303.10	Also in CP,SCP,SNP & IBN	
44.370.10	32mm, Pressed	PB
77.370.10	Also in CP & SCP	ГЪ
44.375.10	32mm, Forged	PB
TT.3/3.10	Also in CP & SCP	ID
44.400.13		3/UL
44.400.50	S/Steel, 58x44mm	PSS
44.400.51	S/Steel, 58x44mm	
		SSS
44.414.10	44x28mm	PB
44.425.10	Also in CP & SCP	DD
44.425.20	40x20mm, Forged	PB CP
44.444.10	40x20mm, Forged	PB
44.444.10	32mm, Forged Also in SAB, CP, SCP & S	
44.448.10	32mm, Pressed	PB
•		
44.448.20	32mm, Pressed	CP
44.470.10	48mm, Forged	PB
44.480.10	65mm, Cast	PB
44.488.10	56mm, Forged	PB
44.490.10	32mm, Forged	PB
44.500.10	32mm, Forged	PB
44.510.10	40mm, Forged	PB
44.540.10	32mm, Pressed	PB
44.545.10	32mm, Cast	PB
44.550.10	32mm, Forged	PB
44.610.10	32mm, Pressed	PB
44.680.82	45x30mm, Cast Iron	BJP
44.684.10	50mm, Pressed	PB
44.686.82	48mm, Cast Iron	BJP
44.690.10	50mm, Oval Pressed	PB
44.708.10	45mm (3.2mm thick)	PB
	Also in CP & SCP	
44.900.10	32mm, Princess	PB
44.906.10	44mm, Princess Oval	PB
44.910.10	Oval Cyl, 52mm	PB
44.912.10	Euro Cyl, 52mm	PB



44.708.21

44.510.10

44.686.82

44.500.10

44.444.41

44.425.20

44.545.10

44.488.10

44.295.03

44.680.82

44.912.10

44.910.10

DANICO

020 7483 4477

44.400.13

44.400.50

### 44.718.20 44.718.21 44.719.21 44.710.10 44.710.20 44.710.28 44.710.21 44.715.10 44.715.20 44.715.21 44.732.41 44.730.10 44.730.20 44.730.41 44.7332.51 44.780.55 44.782.55 44.783.55 44.7582.82 44.7522.10 44.7522.20 44.7522.21 44.7523.20 44.7532.10 44.7532.20 44.7532.21 44.7533.10 44.790.10 44.790.20 44.790.21 44.790.53

44.793.10

44.793.20

44.793.21

44.792.53

### **ESCUTCHEONS**

	44.710.10	50mm	PB
	44.710.20	50mm	СР
	44.710.21	50mm	SCP
	44.710.28	50mm C	CP/PB
	44.715.10	Euro Cyl, 50mm	PB
	44.715.20	Euro Cyl, 50mm	СР
	44.715.21	Euro Cyl, 50mm	SCP
*	44.715.28		B/CP
	44.718.20	45mm	СР
	44.718.21	45mm	SCP
	44.719.20	Euro Cyl, 45mm	СР
	44.719.21	Euro Cyl, 45mm	SCP
	44.730.10	50mm	PB
	44.730.20	50mm	СР
	44.730.41	50mm	MNK
*	44.732.10	Euro Cyl, 50mm	PB
	44.732.20	Euro Cyl, 50mm	СР
	44.732.41		MNK
	44.7332.51	50mm, S/Steel	SSS
	44.7522.10	Euro Cyl, 50x2mm	PB
	44.7522.20	Euro Cyl, 50x2mm	СР
	44.7522.21	Euro Cyl, 50x2mm	SCP
*	44.7523.10	Oval Cyl, 50x2mm	PB
	44.7523.20	Oval Cyl, 50x2mm	СР
*	44.7523.21	Oval Cyl, 50x2mm	SCP
	44.7532.10	Euro Cyl, 50x3.2mm	n PB
	44.7532.20	Euro Cyl, 50x3.2mm	1 СР
	44.7532.21	Euro Cyl, 50x3.2mm	sCP
	44.7533.10	Oval Cyl, 50x3.2mm	n PB
*	44.7533.20	Oval Cyl, 50x3.2mm	n CP
*	44.7533.21	Oval Cyl, 50x3.2mm	SCP
	44.7582.82	Euro Cyl, Iron,50mr	n BJP
	44.780.55	50mm	SAA
	44.782.55	Euro Cyl, 50mm	SAA
	44.783.55	Oval Cyl, 50mm	SAA
	44.790.10	50mm	PB
	44.790.20	50mm	CP
	44.790.21	50mm	SCP
	44.790.53		IBMA
*	44.792.10	Euro Cyl, 50mm	PB
*	44.792.20	Euro Cyl, 50mm	CP
*	44.792.21	Euro Cyl, 50mm	SCP
	44.792.53	•	IBMA
	44.793.10	Oval Cyl, 50mm	PB
	44.793.20	Oval Cyl, 50mm	CP
	44.793.21	Oval Cyl, 50mm	SCP

Not Illustrated \*

# THUMBTURNS & RELEASES

*	45.045.10	Turn Only, 40x20mm	PB
*	45.045.20	Turn Only, 40x20mm	CP
	45.046.10	Release, 40x20mm	PB
*	45.046.20	Release, 40x20mm	CP
	45.047.10	Turn Only, 38mm	PB
	45.048.10	Release Escut, 30mm	PB
	45.051.10	Turn Only, 32mm	PB
	45.051.20	Turn Only, 32mm	CP
	45.051.21	Turn Only, 32mm	SCP
	45.052.10	Release Only, 32mm	PB
	45.052.20	Release Only, 32mm	CP
	45.052.21	Release Only, 32mm	SCP
	45.062.10	Turn Only, 35mm	PB
	45.062.20	Turn Only, 35mm	CP
	45.062.21	Turn Only, 35mm	SCP
*	45.062.40	Turn Only, 35mm	NP
	45.062.41	Turn Only, 35mm	SNP
*	45.062.53	Turn Only, 35mm	BMA
	45.064.10	Release Only, 35mm	PB
	45.064.20	Release Only, 35mm	СР
	45.064.21	Release Only, 35mm	SCP
	45.064.40	Release Only, 35mm	NP
*	45.064.41	Release Only, 35mm	SNP
*	45.064.53	Release Only, 35mm I	BMA
	45.068.82	Turn & Rel,Iron,38mn	n BJP
	45.070.10	Turn & Release, 35mm	n PB
	45.070.20	Turn & Release, 35mm	n CP
	45.070.21	Turn & Release, 35mm	SCP
	45.073.10	Turn & Release, 50mm	PB
	45.073.20	Turn & Release, 50mm	CP
	45.073.41	Turn & Release, 50mm	MNK
	45.078.10	Turn & Release, 43mm	PB
	45.078.20	Turn & Release, 43mm	CP
	45.088.10	Turn & Release, 45mm	PB
	45.088.20	Turn & Release, 45mm	CP
	45.088.21	Turn & Release, 45mm	SCP
	45.091.10	Turn Only, 38mm	PB
	45.092.10	Release Escut, 30mm	n PB

I/4" Pinion or 5mm Spindle





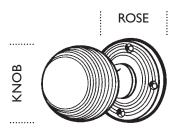
## THUMBTURNS & RELEASES

45.028.55	Turn & Release,	
	51mm	SAA
45.0331.51	Turn & Release,	
	52mm	SSS
45.0332.51	Turn & Release,	
	52mm	SSS
45.0332.52	Turn & Release,	
	52mm	SS/PS
45.0335.52	Turn & Release,	
	52mm	SS/PS
45.075.10	Turn & Release,	
	50mm	PB
45.075.18	Turn & Release,	
	50mm	PB/MN
45.075.20	Turn & Release,	
	50mm	СР
45.075.21	Turn & Release,	
	50mm	SCP
45.075.24	Turn & Release,	
	50mm	CP/MN
45.075.28	Turn & Release,	
	50mm	PB/CP
45.075.31	Turn & Release,	
	50mm	PB/SB
45.075.41	Turn & Release,	
	50mm	MNK
45.075.43	Turn & Release,	
	50mm	MN/CP
45.081.10	Turn & Release,	
	50mm	PB
45.081.20	Turn & Release,	
	50mm	СР
45.081.21	Turn & Release,	
	50mm	SCP
45.083.10	Turn & Release,	
	50mm	PB
45.083.20	Turn & Release,	
	50mm	СР
45.083.21	Turn & Release,	
	50mm	SCP
45.083.28	Turn & Release,	
	50mm	PB/CP
45.083.53	Turn & Release,	
	50mm	IBMA
	•	

FOR FURTHER INFORMATION ON FINISH DETAILS SEE PAGE I

#### KNOB FURNITURE

45.316.15	Crystal Cut-Glass Ball		
	Knob 50mm, 60mm		
	Rose 56mm, 65n	nm PB/CL	
45.316.21	(as above)	SC/CL	
45.316.25	(as above)	CP/CL	
45.360 .15	Clear Glass Bal	I	
	Knob 60mm		
	Rose 55mm	PB/CL	
45.360 .21	(as above)	SC/CL	
45.360 .25	(as above)	CP/CL	
45.365 .15	Clear Glass Flu	ted	
	Knob 58mm		
	Rose 55mm	PB/CL	
45.365.21	(as above)	SC/CL	
45.365.25	(as above)	CP/CL	







45.360.21



4E 240 2E



45.365.21



45.365.15



45.365.25



45.316.15 (50mm)



45.316.21 (60mm)



45.316.25 (60mm)

# 45.300.60 45.310.60 45.310.69 45.305.16 45.300.69 45.320.15 45.300.62 45.695.82 45.685.82 45.340.15 45.330.15 45.350.25 49.9968.00 49.9960.00 49.9966.00 49.9952.00

#### KNOB FURNITURE

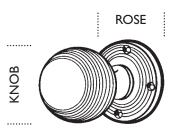
45.300 .60	Ceramic, (Metal Collar)		
	Knob 57mm		
	Rose 62mm	WHITE	
45.300 .62	(as above)	BLACK	
45.300 .69		WH/GO	
45.305 .16	Ceramic Knob, 5	7mm	
	Brass Rose 62m	m PB/WH	
45.310 .60	Ceramic, Knob	58mm	
	Rose 58mm	WHITE	
45.310 .62	(as above)		
45.310 .69	(as above)	WH/GO	
45.320 .15	Crystal, Knob 5	I mm	
	Rose 62mm	PB/CL	
45.330 .15	Acrylic, Knob 58	3mm	
	Rose 58mm	PB/CL	
45.330 .25	(as above)	CP/CL	
45.340 .15	Acrylic, Knob 56mm		
	Rose 58mm	PB/CL	
45.340 .25		CP/CL	
45.350 .15	Acrylic, Knob 50	Omm	
	Rose 58mm	PB/CL	
45.350 .25	(as above)	CP/CL	
45.685 .82	Iron, Knob 43mi	m,	
	Rose 64mm	ВЈР	
45.695 .82	Iron, Knob 64x4	0mm,	
	Rose 64mm	ВЈР	
49.9952.00	Dummy Plate	S/COL	
49.9960.00	Dummy Spindle	S/COL	
49.9966.00	Spindle Collar	S/COL	
49.9968.00	Dummy Spindle	S/COL	

FOR FURTHER INFORMATION ON FINISH DETAILS SEE PAGE I



#### KNOB **FURNITURE**

45.140 .10	Ring Furniture,	
	65mm, 75mm	PB
45.160 .10	Ring Furniture,	
	65mm, 75mm	PB
45.175 .10	Flush Ring, 65x65mm	1
	75x75mm	PB
45.175 .20	Flush Ring, 65x65mm	1
	75x75mm	CP
45.175 .21	Flush Ring, 65x65mm	1
	75x75mm	SCP
	(also SNP & IBMA)	
45.178 .10	Round Flush Ring	
	65mm, 75mm	РВ
45.178 .20	Round Flush Ring	
	65mm, 75mm	CP
45.178 .21	Round Flush Ring	***************************************
	65mm, 75mm	SCP
45.180 .10	Squash Court Handle	e
	90x90mm	PB
45.180 .21	Squash Court Handle	е
	90x90mm	SCP
45.370 .10	Knob 50mm, 55mm,	
	Rose 51mm, 57mm	
	(Threaded Spindle)	PB
45.390 .10	Knob 47mm,	
	Rose 57mm	PB
45.390 .20	(as above)	CP
45.390 .21	(as above)	SCP
45.390 .53	(as above)	ЗМА
45.390 .54	(as above) RI	ЗМА
45.410 .10	Knob 51mm, 57mm,	
	Rose 58mm, 64mm	PB
45.410 .20	(as above)	CP
45.410 .21	(as above)	SCP
45.411 .10	as 45.410 .10 but to	
	suit Rim Locks	
	(See page 97)	РΒ
	(also CP & SCP)	







45.390.20



45.410.10

45.410.20

(57mm)

(51mm)



45.410.10 (51mm)



45.160.10

(65mm)

45.175.10 (75mm)







(75mm)



45.175.21 (65mm)





45.175.20 (75mm)



45.370.10 (55mm)



45.370.10 (50mm)

### 45.448.10 45.448.20 45.448.41 45.425.20 45.425.10 45.404.21 (57mm) 45.404.10 45.404.20 (63mm) (63mm) 45.404.21 (50mm) 45.404.53 45.404.10 (50mm) (57mm) 45.404.41 (50mm) 45.404.20 45.404.10 (50mm) (50mm) 45.444.21 45.444.10 45.444.20 45.445.10

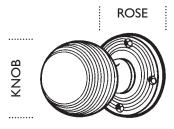
#### KNOB FURNITURE

Knob furniture should be used with Locks or Latches which have a deep backset to avoid crushing your knuckles against the door stop/frame.

45.404 .10	Knob 50mm,	
	57mm, 63mm	
	Rose 57mm,	
	63mm, 70mm	PB
45.404 .20	(as above)	
45.404 .21	(as above)	SCP
45.404 .41	(as above)	SNP
45.404 .53	(as above)	IBMA
45.405 .10	Knob 50mm, 57m	m,
	Rose 57mm, 63mi	n
	To suit Rim Loc	ks
	(See page 97)	PB
45.405 .20	(as above)	СР
45.405 .21	(as above)	SCP
45.425 .10	Knob 60x35mm	
	Rose 63x43mm	PB
45.425 .20	(as above)	СР
45.425 .21	(as above)	SCP
45.444 .10	Knob 52mm,	
	Rose 60mm	PB
45.444 .20	(as above)	СР
45.444 .21	(as above)	SCP
45.445 .10	Knob 52mm,	
	Rose 60mm	
	To suit Rim Loc	cks
	(See page 97)	PB
	(Also CP & SCP)	
45.448 .10	Knob 62mm, Heav	vy Cast
	Rose 64mm	PB
45.448 .20	(as above)	CP
45.448 .41	(as above)	SNP

#### KNOB FURNITURE

45.450 .10	Knob 59mm,	
	Rose 70mm	PB
45.465 .10	Knob 52mm, Cast Br	ass,
	Rose 60mm	PB
45.468 .10	Forged Brass	
	Knob 50mm, 60mm,	
	Rose 60mm, 75mm	РΒ
45.490 .10	Knob 51mm, 65mm,	
	Rose 57mm, 76mm	PB
45.500 .10	Knob 52mm,	
	Rose 57mm	PB
45.510 .10	Knob 51mm,	
	Rose 57mm	PB
45.5239.10	Knob 57mm,	
	Rose 70mm	PB
45.5239.20	Knob 57mm,	
	Rose 70mm	CP
45.5239.21	Knob 57mm,	
	Rose 70mm	SCP
45.540 .10	Knob 51mm,	
	Rose 57mm	РВ
45.540 .20	(as above)	CP
45.550 .10	Knob 52mm,	
	Rose 59mm	РΒ
45.575 .10	Knob 58mm,	
	Rose 65mm	РΒ
45.612 .10	Knob 60x41mm,	
	Rose 57x57mm	РΒ
45.612 .20	(as above)	СР





# 45.900.10 45.888.10 (64mm) (69mm) 45.808.10 45.900.10 45.860.20 (51mm) 45.808.20 45.906.10 45.860.10 45.808.21 45.660.53 45.860.82 45.661.10 45.660.21 45.665.21 45.665.10 45.660.20 45.660.10

#### KNOB FURNITURE


Knob furniture should be used with Locks or Latches which have a deep backset to avoid crushing your knuckles against the door stop/frame.


45.660 .10	Knob 58x40mm,	
	Rose 57mm	PB
45.660 .20	as above	CP
45.660 .21	as above	SCP
45.660.41	as above	SNP
45.660 .53	as above	IBMA
45.661 .10	Knob 58x40mm,	
	Rose 57mm	
	To suit Rim Locks	S
	(see page 97)	PB
45.661 .20	(as above)	CP
45.661 .21	(as above)	SCP
45.665 .10	Knob 58x40mm,	
	Cover Rose 60mm	PB
45.665 .20	(as above)	CP
45.665 .21	(as above)	SCP
45.808 .10	Knob 45mm,	
	Rose 45mm	PB
45.808 .20	(as above)	CP
45.808 .21	(as above)	SCP
45.860 .10	Knob 57mm,	
	Rose 70mm	PB
45.860 .20	(as above)	CP
45.860 .82	Knob 53mm,	
	Rose 61mm, Iron	BJP
45.888 .10	Knob 63mm, 69mm	,
	Rose 66mm, 82mm	PB
45.900 .10	Knob 51mm, 64mm	,
	Rose 57mm, 76mm	PB
45.906 .10	Knob 64x38mm,	
	Rose 57mm	PB

FOR FURTHER INFORMATION ON FINISH DETAILS SEE PAGE I

#### **FINGERPLATES**

46.116 .10	280x57mm,	
	305×76mm	PB
46.116 .50	Stainless Steel	
	305×76mm	PSS
46.116 .51	Stainless Steel	
	305×76mm	SSS
46.116 .55	Aluminium	
	305×76mm	SAA
46.140 .10	305x63mm, 305x	76mm PB
46.250 .10	305×65mm	PB
46.250 .20	305×65mm	СР
46.280 .10	305×65mm	РВ
46.320 .05	Crystal Glass	
	280×76mm	
	(not illustrated)	CLEAR
46.330 .60	Ceramic	
	280×76mm	WHITE
46.330 .62	Ceramic	
	280x76mm	BLACK
46.330 .69	Ceramic	
	280×76mm	WH/GO
46.350 .05	Acrylic, I2"x3"	CLEAR
46.425.10	305×63mm	PB
46.425.20	305×63mm	СР
46.444 .10	305×70mm	PB
46.490 .10	298×57mm	PB
46.500 .10	300x57mm	PB
46.510.10	300×55mm	РВ
46.540 .10	305×70mm	PB
46.610 .10	305×74mm	PB
46.750 .10	300x60mm	PB
46.780 .10	458x76mm	PB
46.900 .10	298x57mm	PB



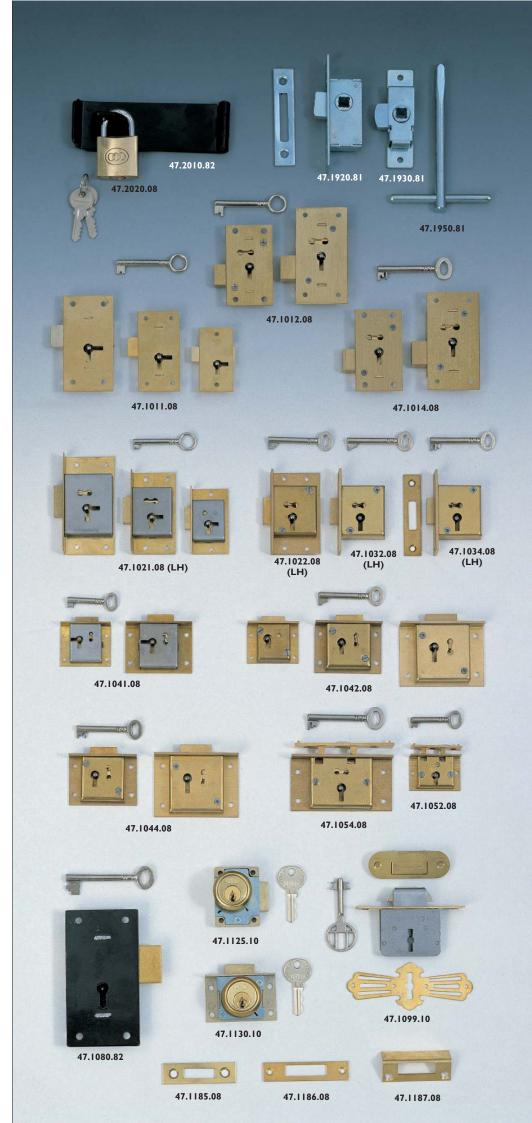


## CABINET LOCKS

All cupboard locks are supplied with 2 keys.

For Escutcheons see page 28.

47.1011.08	I Lever, 2", 2 <sup>1</sup> / <sub>2</sub> ", 3"	ВВ
47.1012.08	2 Lever, 2", 2 <sup>1</sup> / <sub>2</sub> ", 3"	ВВ
47.1014.08	4 Lever,	
	2", 2 <sup>1</sup> / <sub>2</sub> ", 3"	BB
47.1021.08	I Lever, LH or RH	
	2", 21/2", 3"	BB
47.1022.08	2 Lever, LH or RH	
	2", 2 <sup>1</sup> / <sub>2</sub> ", 3"	BB
47.1032.08	2 Lever, LH or RH	
	21/2", 3"	BB
47.1034.08	4 Lever, LH or RH	
	21/2"	BB
47.1041.08	I Lever Drawer Lock	
	I 1/2", 2"	BB
47.1042.08	2 Lever Drawer Lock	
	1/2", 2", 21/2"	BB
47.1044.08	4 Lever Drawer Lock	
	2", 2 <sup>1</sup> / <sub>2</sub> ", 3"	BB
47.1052.08	2 Lever Box Lock	
	11/2", 2"	BB
47.1054.08	4 Lever Box Lock	
·	3"	BB
47.1080.82	Straight, Iron, 4"	BJP
47.1099.10	Roll Top Desklock	PB
47.1125.10	Cylinder Lock 45mm	PB
47.1130.10	Cylinder Lock 50mm	PB
47.1185.08	Strike Plate	BB
47.1186.08	Strike Plate, Offset	BB
47.1187.08	Strike Plate, Angled	BB
47.1920.81	Budget Lock	
		BZP
47.1930.81	Rim Budget Lock	
	,	BZP
47.1950.81	<u> </u>	BZP
47.2010.82	Hasp & Staple	
	75, 115, 150mm	BJP
47.2020.08	Brass Padlock, 20, 25,	
	30, 40, 50, 60mm	BB



### 47.8090.60 47.9090.00 47.9020.60 47.8120.60 47.9030.60 0 47.6140.81 47.8049.00 47.8040.10 47.8039.00 47.8030.10 47.8029.00 47.8029.00 47.8010.10 47.8020.10 47.6150.60 47.6160.80 47.6130.60 000 47.6040.10 47.6050.80 47.6040.40 47.8440.10 47.6050.81 47.6060.80 47.8130.10 47.8145.10 47.8140.10

# WINDOW LOCKS

47.6040.10	Sash Stop/2 Keeps PB
47.6040.40	Sash Stop/2 Keeps NP
47.6050.80	Staylock & Key EBP
47.6050.81	Staylock & Key BZP
47.6060.80	Hinge Bolt (Pair) EBP
47.6060.81	Hinge Bolt (Pair) BZP
47.6130.60	Unibolt/Std Key WHITE
47.6140.81	2 Sash Stops,
	Plate+Key BZP
47.6150.60	Pressbolt/Std Key WHITE
47.6160.60	Pressbolt/Sp Key WHITE
47.6160.80	Pressbolt/Sp Key EBP
47.8010.10	Security Bolt, 32mm PB
47.8010.60	Security Bolt, 32mm WH
47.8020.10	Security Bolt, 60mm PB
47.8020.60	Security Bolt, 60mm WH
47.8029.00	Key for Security Bolt
	85mm, I I 4mm S/COL
47.8030.10	Sash Window Screw PB
47.8039.00	Key for Dual Screw
47.8040.10	Sash Window Stop PB
47.8040.20	Sash Window Stop CP
47.8040.21	Sash Window Stop SCP
47.8049.00	Key for Sash Stop
47.8060.10	Flip-Over Lock PB
47.8060.60	Flip-Over Lock WHITE
47.8060.63	Flip-Over Lock BROWN
47.8069.00	Key for 47.8060 Lock
47.8070.10	Push to Lock PB
47.8070.60	Push to Lock WHITE
47.8079.00	Key for 47.8070 Lock
47.8090.60	Metal Window WHITE
47.8120.60	Hinge Bolts (Pr) WHITE
47.8130.10	Door Viewer, 160° PB
47.8130.20	Door Viewer, 160° CP
47.8140.10	Door Viewer, 180° PB
47.8140.20	Door Viewer, 180° CP
47.8145.10	Door Viewer, Super PB
47.8145.20	Door Viewer, Super CP
47.8440.10	Door Viewer, 200° PB
47.8440.40	Door Viewer, 200° NP
47.9020.60	Ingersoll Sash Stop WHITE
47.9030.60	Metal Window WHITE
47.9090.00	Key for Ingersoll Lock

### **MORTISE LATCHES**


All measurements are overall sizes. Rebate sets are required when used on rebated doors.

Backset measurement between spindle and door edge.

Overall (mm)							
Backset (mm)	44	57	60	76	82	102	127

TUBULAR LATCH

I UBULAR LAI	Сп	
48.1100.10	95mm Standard	PB
48.1100.40	95mm Standard	NP
48.1120.10	65, 75mm, Light	PB
48.1120.40	65, 75mm, Light	NP
48.1120.80	65, 75mm, Light	EBP
48.1140.10	80, 100, 125, 150mm, Strong	PB
48.1140.11	80, 100, 125, 150mm, Strong	SAB
48.1140.50	80, 100, 125, 150mm, Strong	PSS
48.1140.51	80, 100, 125, 150mm, Strong	SSS
48.1160.00	75, 100, 125mm, Bolt-Th	ru,
	with EBP & SCP Strike	Plate
48.1190.10	Rebate for	
	48.1100 + 48.1120	PB
48.1190.40	(as above)	NP
48.1192.11	Rebate for 48.1140	SAB
48.1192.51	(as above)	SSS
MORTISE LATO	CH HEAVY SPRUNG	
48.1300.10	65mm, 75mm	PB
48.1300.21	65mm, 75mm	SCP
48.1388.10	Extended Strike Plate	e PB
48.1388.21	(as above)	SCP
Horizontal	MORTISE LATCH	
48.1500.10	125mm, 150mm	PB
48.1500.21	125mm, 150mm	SCP
	Profile Cylinders	
48.9930.10	Key+Turn, 65mm, 75mm	PB
48.9930.21	Key+Turn, 65mm, 75mm	SCP
48.9932.10	Key+Key, 65mm, 75mm	PB
48.9932.21	Key+Key, 65mm, 75mm	SCP
48.9935.10	Single Key, 40mm	PB
48.9935.21	Single Key, 40mm	SCP
48.9950.10	Key+Turn, 65mm, 75mm	PB
48.9950.21	Key+Turn, 65mm, 75mm	SCP
48.9952.10	Key+Key, 65mm, 75mm	PB
48.9952.21	Key+Key, 65mm, 75mm	SCP



Single Key, 40mm


Single Key, 40mm

PB

SCP

48.9955.10

48.9955.21



### MORTISE LOCKS

All measurements are overall sizes. Rebate sets are required when used on rebated doors.

48.3140.11	Turn Operated	
	80, 100, 125, 150mm	SAB
48.3140.51	(As above)	SSS
48.3160.10	Turn Operated 75mm	n PB
48.3160.21	(as above)	SCF
48.3300.10	3 Lever 65mm, 75mm	n PB
48.3300.21	(as above)	SCF
48.3310.10	5 Lever, Kitemark,	
	50mm, 65mm, 75mr	n PB
48.3310.21	(as above)	SCF
48.3340.10	Euro, Case only, 75mi	n PB
48.3340.21	(as above)	SCF
48.3350.10	5 Lever	
	65mm, 75mm	PE
48.3350.21	(as above)	SCF
48.3360.10	Turn Operated	
	65mm, 75mm	PB
48.3360.21	(as above)	SCF
48.3400.10	3L Upright Deadloo	:k
	65mm, 75mm	PB
48.3400.21	(as above)	SCF
48.3405.10	Escape Deadlock	
	3 Lever, 75mm	PB
48.3405.21	(as above)	SCF
48.3430.10	Oval Cylinder 65mr	n,
	75mm, 100mm	PB
48.3430.21	(as above)	SCF
48.3440.10	Euro Cyl, Case only	
	75mm	PB
48.3440.21	(as above)	SCF
48.5300.10	3 Lever,	
	Clawbolt, 75mm	PE
48.5300.21	(as above)	SCF
48.5350.10	5 Lever,	
	Clawbolt, 75mm	PB
48.5350.21	(as above)	SCF
48.5360.10	Turn Operated	
	Clawbolt, 75mm	PE
48.5360.21	(as above)	SCF

3/16" (5mm) Sq Spindle

PLEASE ASK FOR INFORMATION ON REBATE SETS AVAILABLE FOR THE ABOVE LOCKS



#### MORTISE LOCKS

All measurements are overall sizes. Rebate sets are required when used on rebated doors. All Locks (except Bath Locks) come with 2 keys. Backset measurement between spindle and door edge.

Overall (mm) 50 65 75 100 125 150

	Over all (mm)	50	05	/3	100	123	130
	Backset (mm)	32	44	57	82	102	127
	48.4200.10		ever			(	
	40 4200 22		mm,				PB
	48.4200.20		_ever			(	CD
	48.4260.10		mm, thro				CP
	70.7200.10		mm,				PB
	48.4260.20		thro				
_			mm,				СР
	48.4290.80	2 L	_ever	, Reb	ated		
		65	mm,	75m	m		EBP
	48.4290.85	2 L	_ever	, Reb	ated		
			mm,				SE
	48.4400.10	***********	ever			5mn	
	40 4400 01		mm,				PB
	48.4400.21		_ever			• • • • • • • • • • • • • • • • • • • •	
	40 44(0 10		mm,				SCP
	48.4460.10		throo mm,			65M	m, PB
	48.4460.21		thro			65m	
			mm,				SCP
	48.4488.10		ende				
	48.4488.21	Ext	ende	d Str	ike P	late	SCP
	Horizontal	Mc	RTISE	Loc	KS		
	48.4500.10		_ever				
			5mm		)mm		PB
	48.4500.21		_ever _				
	40.4530.10		5mm				SCP
	48.4530.10		ral Cy				PB
	48.4530.21		al Cy			mm	SCP
	48.4540.10 48.4540.21		∙о Су •о Су				PB SCP
	10.4540.21	Lui	. cy	1, 130			JC1

■ 48.4560.10 Bathroom Lock




125mm, 150mm

Bathroom Lock,

125mm, 150mm

РΒ

SCP



48.4560.21

# 48.9952.21 48.6200.10 (See page 92) 48.6330.10 (75mm) 48.9935.10 48.4850.10 48.4425.10 48.4440.10 48.4430.10 (75mm) (75mm) (75mm) 48.4410.10 48.4410.10 48.4450.10 (65mm) (75mm) (75mm) 48.4450.10 (65mm) 48.4490.10 48.4491.10 48.4492.21

#### **MORTISE LOCKS**

All measurements are overall sizes. Rebate sets are required when used on rebated doors. Backset measurement between spindle and door edge.

Overall (mm) 50 65 75 100 125 150

Over all (mm)	30	63	/3	100	123	130
Backset (mm)	32	44	57	82	102	127
48.4410.10		Kite				
		mm,		n		PB
48.4410.21		abo				SCP
48.4425.10				hed,		
		mm,		m		PB
48.4425.21		abo				SCP
48.4430.10				er 6	5mm	
		mm,		nm		PB
48.4430.21		abo				SCP
48.4440.10				er, 4	8 C-	T-C
	65	mm,	75m	m		PB
48.4440.21	_ `	abo				SCP
48.4450.10				m, 75	mm	PB
48.4450.21		abo				SCP
48.4490.10				for 4		
	12	mm,	20m	m, 2!	mm	PB
48.4490.21		abo				SCP
48.4491.10				for 4		
	12	mm,	20m	m, 2!		
48.4491.21	•	abo				SCP
48.4492.10				for 4		
	12	mm,	20m	m, 2!		
48.4492.21		abo				SCP
48.4850.10				lortis		
	Eu	ro C	yl, 72	2mm	C-T	·C
	BS	=55r	nm, 8	35mr	n	PB
48.4850.20		abo				СР
48.6200.10				Latcl		
				5mm		PB
48.6200.21	•	abo				SCP
48.6330.10				ight	Latch	١,
	65	mm,	75m	m		PB
40 4330 5 :	,					

PLEASE ASK FOR INFORMATION ON REBATE SETS AVAILABLE FOR THE ABOVE LOCKS

(as above)

48.6330.21




SCP

### MORTISE LOCKS

Chubb Mortise Locks. All measurements are overall sizes. Rebate sets are required when used on rebated doors.

48.3600.10	5 Lever Deadlock	
	67mm, 80mm	PB
48.3600.21	5 Lever Deadlock	
	67mm, 80mm	SCP
48.3650.10	5 L, Kitemark, Dead	
	67mm, 80mm	PB
48.3650.21	5 L, Kitemark, Dead	lock
	67mm, 80mm	SCP
48.3660.10	5 L, Kitemark, Dead	lock
	54mm	PB
48.3660.21	5 L, Kitemark, Dead	lock
	54mm	SCP
48.3700.10	5 Detainer, Kitemarl	۷,
	Deadlock, 80mm	PB
48.3700.21	5 Detainer, Kitemarl	۷,
	Deadlock, 80mm	SCP
48.4600.10	5 Lever, Sash Lock	
	67mm, 80mm	PB
48.4600.21	5 Lever, Sash Lock	
	67mm, 80mm	
48.4650.10	5L, Kitemark, Sash L	
	67mm, 80mm	PB
48.4650.21	5L, Kitemark, Sash L	
	67mm, 80mm	SCP
48.4700.10	5 Detainer, Sash Loc	:k
	75mm	PB
48.4700.21	(as above)	SCP
48.4750.21	5 Detainer, 165mm	
	BS=150mm C	GREY
48.5700.10	5 Detainer, Hook Bo	olt
	70mm	PB
48.6700.10	5 Detainer, Night La	tch
	80mm	PB
48.6700.21	5 Detainer, Night La	tch
	80mm	SCP
48.6710.10	Lever Handle	
	for 48.6700	PB
48.6710.20	(as above)	СР
48.6710.21	(as above)	SCP
48.6715.10	Lever Handle	
	for 48.6700 LH or RH	l PB



# 45.405.10 49.1430.10.RH 45.161.10 (75mm) (8") 45.661.10 49.1430.10.RH (7") 49.1430.10.LH (6") 45.141.10 (65mm) 45.411.10 (51mm) 49.1430.10.RH (5") 45.370.10 (50mm) 49.1400.10 49.1402.10 45.661.21 49.1482.21

49.1445.82

#### **RIM LOCKS**

Rim locks and knob furniture are sold separately.

Knob Furniture for Rim Locks			
45.141.10	Ring Furniture		
	65mm, 75mm	PB	
45.161.10	Ring Furniture		
	65mm, 75mm	PB	
45.370.10	50mm, 55mm, Spun	PB	
45.405.10	50mm, 57mm, Cast	PB	
45.405.20	50mm, 57mm, Cast	CP	
45.405.21	50mm, 57mm, Cast	SCP	
45.411.10	51mm, 57mm	PB	
45.411.20	51mm, 57mm	CP	
45.411.21	51mm, 57mm	SCP	
45.661.10	57mm, Cast	PB	
45.661.20	57mm, Cast	CP	
45.661.21	57mm, Cast	SCP	
13.001.21	3711111, Cast		

For other Knobs suitable for use with Rim Locks, see pages 83 to 87.

RIM LOCKS		
49.1400.10	Brass Rim Latch	
	102x73mm	PB
49.1402.10	Brass Rim Lock - 2 I	ceys
	150x90mm	PB
49.1430.10	Cast Rim Lock LH o	r RH
	5"=80x127mm	PB
	6"=80x150mm	PB
	7"= 110×180mm	РВ
	8"=110x207mm	PB
49.1445.82	Steel Rim Lock	
	152x102mm	BJP
49.1482.20	Brass Rim Lock	
	152×102mm	СР
49.1482.21	Brass Rim Lock	
	152×102mm	SCP


#### **NIGHT LATCHES**

Surface mounted Night Latches for entrance doors. BS=Backset measurement from key to door edge.


	CYLINDER PUI	o door edge.	
	16.025.10	Cylinder Pull	PB
	16.025.20	Cylinder Pull	CP
	16.025.21	Cylinder Pull	SCP
		Cylinder Pull	
	16.030.10		PB
	16.035.10	Cylinder Pull	<b>DD</b>
	14 025 20	for 49.1370 Lock	PB
	16.035.20	(as above)	CP
	16.035.21	(as above)	SCP
	16.065.19	Cylinder Pull for	
		Chubb N/latch	B/LUX
	16.090.10	Cylinder Pull	PB
	YALE NIGHT L	ATCHES	
	49.1001.19	BS=60mm	B/LUX
	49.1002.19	BS=40mm	B/LUX
	49.1021.19	Kitemark, Deadlo	 cking
		BS=60mm	B/LUX
	49.1021.20	(as above)	СР
*	49.1022.19	Kitemark, Deadlo	cking
		BS=40mm	B/LUX
*	49.1022.20	(as above)	СР
	49.1066.19	Deadlock,	
		BS=60mm	B/LUX
	49.1066.70	Deadlock,	
		BS=60mm	GREY
	49.1077.19	Standard BS=60mm	
	49.1077.20	(as above)	СР
	49.1077.70	(as above)	GREY
	49.1081.70	Roller-Bolt	
		BS=60mm	GREY
	49.1085.19	Deadlocking, Nari	
		BS=40mm	B/LUX
	49.1085.20		
	49.1085.70	(as above) (as above)	GREY
	49.1089.19	Deadlocking,	OILLI
	17.1007.17	BS=60mm	B/LUX
	49.1089.20	(as above)	CP
	49.1089.70	(as above)	GREY
	17.1007.70	(as above)	GILLI
	REPLACEMENT	CYLINDER & 2 KEY	S
	49.1109.10		PB
	49.1109.20		СР
	40		

★ not illustrated

49.1109.21



SCP



#### **NIGHT LATCHES**

Surface mounted Night Latches for entrance doors. BS=Backset measurement from key to door edge.


Снивв Nigh	it Latches	
49.1269.19	Drawback, Doubl	e-
17.11207.117	Throw, BS=60mm	
49.1272.19	BS=60mm	B/LUX
49.1273.19	BS=40mm	B/LUX
49.1274.19	BS=60mm	B/LUX
49.1299.19	Replacement Cyli	nder
	& 3 Keys	B/LUX
Ingersoll N		
49.1370.10	Deadlocking	
	BS=60mm	PB
49.1370.20	(as above)	CP
49.1370.21	(as above)	SCP
49.1371.10	Replacement Cyli	nder
	& 3 Keys	PB
49.1371.20	(as above)	CP
49.1371.21	(as above)	SCP
49.1375.10	Outward Openin	g
	Кеер	PB
49.1375.20	(as above)	CP
49.1375.21	(as above)	SCP
49.1920.19	Deadlocking	
	BS=60mm	B/LUX
49.1920.20	(as above)	CP
49.1920.21	(as above)	SCP
49.1922.19	Deadlocking	
	BS=40mm	B/LUX
49.1922.20	(as above)	CP
49.1922.21	(as above)	SCP
DIGITAL LOC		
49.2200.19	Deadbolt, Surface	B/LUX
49.2210.19	Mortise Deadbolt	B/LUX
49.2230.19	Mortise Deadlatch	
49.2235.19	Mortise N/Latch	B/LUX
ELECTRIC DO	OOR RELEASES	
49.9250.70	Surface I2VoltAC	GREY
49.9250.80	Surface I2VoltAC	
49.9252.70	Mortise I2VoltAC	GREY
17.7232.70	. 101 030 12101070	O.VL1



49.9252.80 Mortise I2VoltAC

EBP

#### **DECORATIVE METAL GRILLES CATALOGUE**



# A SELECTION OF JADO BATHROOM ACCESSORIES & MIXER TAPS























FOR FURTHER INFORMATION OR ADVICE ON DECORATIVE GRILLES, ELECTRICAL ACCESSORIES, BATHROOM ACCESSORIES AND TAPS, PLEASE CONTACT OUR SALES OFFICE ON TEL: 020 7483 4477 FAX: 020 7722 7992

